

SERIES: CDM806 | DESCRIPTION: M8 CONNECTOR

FEATURES

- M8 male connector
- A & B code versions
- panel mount
- IP67



.....



SPECIFICATIONS


parameter	conditions/description	min	typ	max	units
rated voltage	3 & 4 pole models 5, 6, & 8 pole models			60 30	V V
rated current	3, 4, & 5 pole models 6 & 8 pole models			3 1.5	A A
withstanding voltage for 1 minute			1,500		Vac
contact resistance				10	mΩ
insulation resistance at 500 Vdc for 1 minute		100			MΩ
insertion/withdrawal force		0.3		1.5	kgf
operating temperature		-25		80	°C
life		100			cycles
safety approvals compliant with IEC61076-2-104					
flammability rating see material table					
RoHS	yes				
IP level	IP67 (in mated condition)				
tray QTY: 80 pcs per tray packaging carton size: 270 x 215 x 107 mm carton QTY: 1,680 pcs per carton					

SOLDERABILITY

parameter	conditions/description	min	typ	max	units
hand soldering for maximum 3 seconds		260	280	300	°C

PART NUMBER KEY

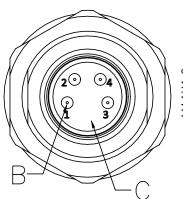
.....



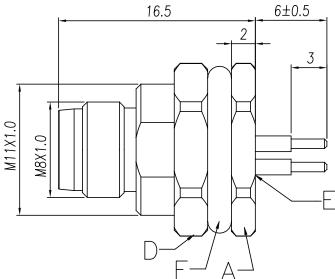
MECHANICAL DRAWING

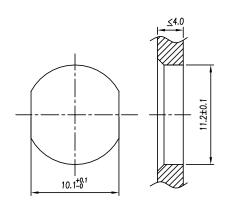
units: mm tolerance: 0.5<X≤6.0: ±0.1 mm 6.0<X≤30.0: ±0.2 mm unless otherwise noted

ITEM	DESCRIPTION	MATERIAL	PLATING/COLOR
А	M8x1.0 screw M11x1.0 screw	brass	nickel
В	terminals; male	brass	gold
С	housing; male	PA66 (UL94V-0)	black
D	M11x1.0 nut	brass	nickel
E	resin	epoxy resin	black
F	o-ring	FKM	black



.....





Recommended Panel Cutout

.....

	1				
No. of Poles	3	4	5	6	8
Coding	A-Coding	A-Coding	2 • • • • 1 • • • • B-Coding	A-Coding	6.5.4
Pin Diameter	1.0 mm	1.0 mm	1.0 mm	0.7 mm	0.6 mm
Recommended PCB Layout Top View	22 4 510 1 35 3 35 3 35 3 35 3 35 3 35 35	2.15 4 -2 -2 -2 -2 -2 -2 -2 -2 -2 -2	3.4 1.95 500 571 571	^{3.5} ⁴ ⁶ ⁷ ^{2.73} ² ² ⁶	10 002 038 30 039

REVISION HISTORY

rev.	description	date	
1.0	initial release	07/19/2022	
1.01	logo, datasheet style update	08/05/2022	

The revision history provided is for informational purposes only and is believed to be accurate.

CUI Devices offers a one (1) year limited warranty. Complete warranty information is listed on our website.



CUI Devices reserves the right to make changes to the product at any time without notice. Information provided by CUI Devices is believed to be accurate and reliable. However, no responsibility is assumed by CUI Devices for its use, nor for any infringements of patents or other rights of third parties which may result from its use.

CUI Devices products are not authorized or warranted for use as critical components in equipment that requires an extremely high level of reliability. A critical component is any component of a life support device or system whose failure to perform can be reasonably expected to cause the failure of the life support device or system, or to affect its safety or effectiveness.