SIEMENS

Data sheet 3RT2016-2AF01



Power contactor, AC-3 9 A, 4 kW / 400 V 1 NO, 110 V AC, 50/60 Hz 3-pole, Size S00 Spring-type terminal

product brand name	SIRIUS
product designation	Power contactor
product type designation	3RT2
General technical data	
size of contactor	S00
product extension	
 function module for communication 	No
auxiliary switch	Yes
power loss [W] for rated value of the current	
 at AC in hot operating state 	0.9 W
 at AC in hot operating state per pole 	0.3 W
 without load current share typical 	4.2 W
insulation voltage	
 of main circuit with degree of pollution 3 rated value 	690 V
 of auxiliary circuit with degree of pollution 3 rated value 	690 V
surge voltage resistance	
 of main circuit rated value 	6 kV
of auxiliary circuit rated value	6 kV
maximum permissible voltage for safe isolation between coil and main contacts according to EN 60947-1	400 V
shock resistance at rectangular impulse	
• at AC	6,7g / 5 ms, 4,2g / 10 ms
shock resistance with sine pulse	
at AC	10,5g / 5 ms, 6,6g / 10 ms
mechanical service life (switching cycles)	
of contactor typical	30 000 000
 of the contactor with added electronically optimized auxiliary switch block typical 	5 000 000
 of the contactor with added auxiliary switch block typical 	10 000 000
reference code according to IEC 81346-2	Q
Substance Prohibitance (Date)	10/01/2009
Ambient conditions	
installation altitude at height above sea level maximum	2 000 m
ambient temperature	
 during operation 	-25 +60 °C
during storage	-55 +80 °C
relative humidity minimum	10 %
relative humidity at 55 °C according to IEC 60068-2-30 maximum	95 %

00 V 00 V 2 A
00 V
00 V
00 V
. A
? A
2 A
) A
A
7 A
7 A
A
7 A
7 A
7 A 5 A
0.4 A
4 A
+ A
0.4
3 A
3 A
3 A
A
5 A
5 A
6 A
JA
3 A
mm²
1 A
3 A
) A
1 A
8 A
6 A
6 A
1 A
) A
2 A
2 A 6 A
? A
77 A 775).4 3 3 A 5 5 6 3 m 13) 186

	at 0.4 M rated value	20.4
	— at 24 V rated value	20 A
• at 1 current path at DC-3 at DC-5 — at 24 V rated value • with 2 current paths in series at DC-3 at DC-5 — at 24 V rated value • with 3 current paths in series at DC-3 at DC-5 — at 24 V rated value — at 110 V rated value — at 110 V rated value — at 20 V rated value — at 20 V rated value — at 20 V rated value — at 40 V rated value — at 400 V rated value — at 800 V rated value — at 800 V rated value — at 900 V for current pask value n=20 rated value — up to 500 V for current pask value n=20 rated value — up to 500 V for current pask value n=20 rated value — up to 500 V for current pask value n=20 rated value — up to 500 V for current pask value n=30 rated value — up to 500 V for current pask value n=30 rated value — up to 500 V for current pask value n=30 rated value — up to 500 V for current pask value n=30 rated value — up to 500 V for current pask value n=30 rated value — up to 500 V for current pask value n=30 rated value — up to 500 V for current pask value n=30 rated		
		1 A
	-	
• with 2 current paths in series at DC-3 at DC-5 — at 24 V rated value • with 3 current paths in series at DC-3 at DC-5 — at 24 V rated value • with 3 current paths in series at DC-3 at DC-5 — at 24 V rated value — at 110 V rated value — at 220 V rated value — at 220 V rated value — at 600 V rated value — at 600 V rated value — at 800 V rated value — at 900 V for current pack value n=20 rated value — up to 400 V for current peak value n=20 rated value — up to 400 V for current peak value n=20 rated value — up to 500 V for current peak value n=20 rated value — up to 500 V for current peak value n=30 rated value — up to 500 V for current peak value n=30 rated value — up to 500 V for current peak value n=30 rated value — up to 500 V for current peak value n=30 rated value — up to 500 V for current peak value n=30 rated value — up to 500 V for current peak value n=30 rated value — up to 500 V for current peak value n=30 rated value — up to 500 V for current peak value n=30 rated value — up to 400 V for current peak value n=50 rated value — up to 400 V for current peak value n=50 rated value — up to 400 V for current peak value n=50 rated value — up to 500 V for current peak value n=50 rated value — up to 500 V for current peak value n=50 rated valu		
	— at 110 V rated value	0.1 A
with 3 current paths in series at DC-3 at DC-5	with 2 current paths in series at DC-3 at DC-5	
• with 3 current paths in series at DC-3 at DC-5 — at 24 V rated value — at 110 V rated value — at 220 V rated value — at 220 V rated value — at 220 V rated value — 20 A — at 220 V rated value — 20 A — at 230 V rated value — at 40.3 — at 230 V rated value — at 500 V rated value — at 500 V rated value — at 600 V rated value — at 600 V rated value — at 400 V rated value — at 400 V rated value — at 600 V rocurrent peak value n=20 rated value — up to 600 V for current peak value n=20 rated value — up to 600 V for current peak value n=30 rated value — up to 500 V for current peak value n=30 rated value — up to 500 V for current peak value n=30 rated value — up to 500 V for current peak value n=30 rated value — up to 500 V for current peak value n=30 rated value — up to 500 V for current peak value n=30 rated value — up to 500 V for current peak value n=30 rated value ininited to 1 s switching at zero current maximum — ininited to 1 s switching at zero current maximum — ininited to 10 s switching at zero current maximum — ininited to 30 s switching at zero current maximum — ininited to 60 s switching at zero current maximum — ininited to 60 s switching at zero current maximum — ininited to 60 s switching at zero current maximum — ininited to 60 s switching at zero current maximum — ininited to 60 s switching at zero current maximum — ininited to 60 s switching at zero current maximum — ininited to 60 s switching at zero current maximum — ininited to 60 s switching at zero current maximum — inin	— at 24 V rated value	20 A
	— at 110 V rated value	0.35 A
- at 110 V rated value - at 220 V rated value - at 440 V rated value - at 440 V rated value - at 600 V rated value - at 600 V rated value - at 400 V rated value - at 500 V rated value - at 690 V rated value - at 690 V rated value - at 690 V rated value - at 400 V rated value - at 690 V roted value - at 690 V roted value - at 690 V rot current peak value n=20 rated value - up to 500 V for current peak value n=20 rated value - up to 500 V for current peak value n=20 rated value - up to 500 V for current peak value n=20 rated value - up to 500 V for current peak value n=30 rated	 with 3 current paths in series at DC-3 at DC-5 	
at 220 V rated value at 600 V rated value at 400 V rated value at 400 V rated value at 400 V rated value at 690 V rated value at	— at 24 V rated value	20 A
Departing power eat AC-3	— at 110 V rated value	20 A
operating power at AC-3 — at 230 V rated value — at 400 V rated value — at 500 V rated value — at 500 V rated value — at 400 V rated value — at 500 V rated value — at 500 V rated value — at 400 V rated value — at 690 V ror current peak value n=20 rated value — up to 400 V for current peak value n=20 rated value — up to 500 V for current peak value n=20 rated value — up to 500 V for current peak value n=20 rated value — up to 500 V for current peak value n=30 rated value — up to 500 V for current peak value n=30 rated value — up to 500 V for current peak value n=30 rated value — up to 500 V for current peak value n=30 rated value — up to 500 V for current peak value n=30 rated value — up to 500 V for current peak value n=30 rated value — up to 500 V for current peak value n=30 rated value — up to 500 V for current peak value n=30 rated value — up to 500 V for current peak value n=30 rated value — up to 500 V for current peak value n=30 rated value — up to 500 V for current peak value n=30 rated value — up to 500 V for current peak value n=30 rated value — up to 500 V for current peak value n=30 rated value — up to 500 V for current peak value n=30 rated value — up to 600 V for current peak value n=30 rated value — up to 600 V for current peak value n=30 rated value — up to 600 V for current peak value n=30 rated value — up to 600 V for current peak value n=30 rated value — up to 600 V for current peak value n=30 rated value — up to 600 V for current peak value n=30 rated value — up to 600 V for current to cold operating state — up to 600 V for current to 600 s switching at zero current maximum — limited to 10 s switching at zero current maximum — limited to 60 s switching at zero current maximu	— at 220 V rated value	1.5 A
operating power • at AC-3 — at 230 V rated value — at 400 V rated value — at 690 V rated value — at 690 V rated value — at 400 V rated value — at 690 V rated value operating power for approx. 200000 operating cycles at AC-4 • at 400 V rated value operating power for approx. 200000 operating cycles at AC-4 • at 400 V rated value operating apparent power at AC-6a • up to 230 V for current peak value n=20 rated value • up to 500 V for current peak value n=20 rated value • up to 500 V for current peak value n=20 rated value • up to 500 V for current peak value n=20 rated value • up to 500 V for current peak value n=30 rated value • up to 500 V for current peak value n=30 rated value • up to 500 V for current peak value n=30 rated value • up to 500 V for current peak value n=30 rated value • up to 500 V for current peak value n=30 rated value • up to 500 V for current peak value n=30 rated value • up to 500 V for current peak value n=30 rated value • up to 500 V for current peak value n=30 rated value • up to 500 V for current peak value n=30 rated value • up to 500 V for current peak value n=30 rated value • up to 500 V for current peak value n=30 rated value • up to 500 V for current peak value n=30 rated value • up to 500 V for current peak value n=30 rated value • limited to 10 s switching at zero current maximum • limited to 50 s switching at zero current maximum • limited to 60 s switching at zero current maximum • limited to 60 s switching at zero current maximum • limited to 60 s switching at zero current maximum • limited to 60 s switching at zero current maximum • limited to 60 s switching at zero current maximum • limited to 60 s switching at zero current maximum • limited to 60 s switching at zero current maximum • limited to 60 s switching at zero current maximum • limited to 60 s switching at zero current maximum •	— at 440 V rated value	0.2 A
• at AC-3 — at 230 V rated value — at 400 V rated value — at 690 V ro current peak value n=20 rated value — up to 500 V for current peak value n=20 rated value — up to 690 V for current peak value n=20 rated value — up to 500 V for current peak value n=30 rated value — up to 500 V for current peak value n=30 rated value — up to 500 V for current peak value n=30 rated value — up to 500 V for current peak value n=30 rated value — up to 500 V for current peak value n=30 rated value — up to 500 V for current peak value n=30 rated value — up to 500 V for current peak value n=30 rated value — up to 500 V for current peak value n=30 rated value — timited to 1s switching at zero current maximum — timited to 5s switching at zero current maximum — timited to 3s switching at zero current maximum — timited to 30 s switching at zero current maximum — timited to 30 s switching at zero current maximum — timited to 30 s switching at zero current maximum — timited to 30 s switching at zero current maximum — timited to 30 s switching at zero current maximum — timited to 30 s switching at zero current maximum — timited to 30 s switching at zero current maximum — timited to 30 s switching at zero current maximum — timited to 30 s switching at zero current maximum — timited to 30 s switching at zero current maximum — timited to 30 s switching at zero current maximum — timited to 30 s switching at zero current maximum — timited to 30 s switching	— at 600 V rated value	0.2 A
- at 230 V rated value - at 400 V rated value - at 690 V rated value - at 690 V rated value - at 230 V rated value - at 400 V rated value - at 400 V rated value - at 690 V rated value - up to 230 V for current peak value n=20 rated value - up to 500 V for current peak value n=20 rated value - up to 500 V for current peak value n=20 rated value - up to 500 V for current peak value n=20 rated value - up to 500 V for current peak value n=30 rated value - up to 500 V for current peak value n=30 rated value - up to 500 V for current peak value n=30 rated value - up to 500 V for current peak value n=30 rated value - up to 500 V for current peak value n=30 rated value - up to 500 V for current peak value n=30 rated value - up to 500 V for current peak value n=30 rated value - up to 500 V for current peak value n=30 rated value - up to 500 V for current peak value n=30 rated value - up to 600 V for current peak value n=30 rated value - up to 600 V for current peak value n=30 rated value - up to 600 V for current peak value n=30 rated value - up to 600 V for current peak value n=30 rated value - up to 600 V for current peak value n=30 rated value - up to 600 V for current peak value n=30 rated value - up to 600 V for current peak value n=30 rated value - up to 600 V for current peak value n=30 rated value - up to 600 V for current peak value n=30 rated value - up to 600 V for current peak value n=60 rated value - up to 600 V for current peak value n=60 rated value - up to 600 V for current peak value n=60 rated value - up to 600 V for current peak value n=60 rated value - up to 600 V for cur	operating power	
- at 400 V rated value - at 500 V rated value - at 690 V rated value - at 230 V rated value - at 230 V rated value - at 400 V rated value - at 400 V rated value - at 690 V rated value - at 680 V rated value	• at AC-3	
- at 500 V rated value - at 690 V rated value - at 230 V rated value - at 230 V rated value - at 400 V rated value - at 690 V rated value - at 500 V rated value - at 690 V rated value	— at 230 V rated value	2.2 kW
- at 690 V rated value - at 230 V rated value - at 300 V rated value - at 400 V rated value - at 590 V rated value - at 690 V rated value operating power for approx. 200000 operating cycles at AC-4 • at 400 V rated value • at 690 V rated value • at 690 V rated value • up to 230 V for current peak value n=20 rated value • up to 500 V for current peak value n=20 rated value • up to 500 V for current peak value n=20 rated value • up to 500 V for current peak value n=20 rated value • up to 500 V for current peak value n=20 rated value • up to 500 V for current peak value n=20 rated value • up to 500 V for current peak value n=30 rated value • up to 500 V for current peak value n=30 rated value • up to 690 V for current peak value n=30 rated value • up to 690 V for current peak value n=30 rated value • up to 690 V for current peak value n=30 rated value • up to 690 V for current peak value n=30 rated value • up to 690 V for current peak value n=30 rated value • up to 690 V for current peak value n=30 rated value • up to 690 V for current peak value n=30 rated value • up to 690 V for current peak value n=30 rated value • up to 690 V for current peak value n=30 rated value • up to 690 V for current peak value n=30 rated value • up to 690 V for current peak value n=30 rated value • limited to 10 s switching at zero current maximum • limited to 10 s switching at zero current maximum • limited to 10 s switching at zero current maximum • limited to 60 s switching at zero current maximum • limited to 60 s switching at zero current maximum • limited to 60 s switching at zero current maximum • limited to 60 s switching at zero current maximum • limited to 60 s switching at zero current maximum • limited to 60 switching at zero current maximum • limited to 60 switching at zero current maximum • limited to 60 switching at zero current maximum • limited to 60 switching at zero current maximum • limited to 60 switching at zero current maximum • limited to 60	— at 400 V rated value	4 kW
at AC-3e at 230 V rated value at 500 V rated value at 690 V rated value at 4 kW at 4 kW perating power for approx. 200000 operating cycles at AC-4 at 400 V rated value at 690 V rated value at 690 V rated value at 690 V rated value au pt 0 230 V for current peak value n=20 rated value up to 500 V for current peak value n=20 rated value up to 500 V for current peak value n=20 rated value up to 500 V for current peak value n=20 rated value up to 500 V for current peak value n=20 rated value up to 500 V for current peak value n=30 rated value up to 500 V for current peak value n=30 rated value up to 500 V for current peak value n=30 rated value up to 500 V for current peak value n=30 rated value up to 690 V for current peak value n=30 rated value up to 690 V for current peak value n=30 rated value burpt 40 °C illimited to 1 s switching at zero current maximum illimited to 5 s switching at zero current maximum illimited to 30 s switching at zero current maximum illimited to 60 s switching at zero current maximum illimited to 60 s switching at zero current maximum illimited to 60 s switching at zero current maximum illimited to 60 s switching at zero current maximum illimited to 60 s switching at zero current maximum illimited to 60 s switching at zero current maximum illimited to 60 s switching at zero current maximum illimited to 60 s switching at zero current maximum illimited to 60 s switching at zero current maximum illimited to 60 s switching at zero current maximum illimited to 60 s switching at zero current maximum illimited to 60 switching at zero current maximum illimi	— at 500 V rated value	4 kW
- at 230 V rated value - at 400 V rated value - at 590 V rated value - at 690 V rated value - at 690 V rated value - at 690 V rated value • up to 230 V for current peak value n=20 rated value • up to 500 V for current peak value n=20 rated value • up to 690 V for current peak value n=20 rated value • up to 690 V for current peak value n=20 rated value • up to 500 V for current peak value n=30 rated value • up to 500 V for current peak value n=30 rated value • up to 500 V for current peak value n=30 rated value • up to 500 V for current peak value n=30 rated value • up to 500 V for current peak value n=30 rated value • up to 500 V for current peak value n=30 rated value • up to 500 V for current peak value n=30 rated value • up to 500 V for current peak value n=30 rated value • up to 500 V for current peak value n=30 rated value • up to 500 V for current peak value n=30 rated value • up to 500 V for current peak value n=30 rated value • up to 500 V for current peak value n=30 rated value • up to 500 V for current peak value n=30 rated value • up to 500 V for current peak value n=30 rated value • up to 500 V for current peak value n=30 rated value • up to 500 V for current peak value n=30 rated value • up to 500 V for current peak value n=30 rated value • up to 500 V for current peak value n=30 rated value • up to 400 °C • limited to 1 s switching at zero current maximum • limited to 5 s switching at zero current maximum • limited to 60 s switching at zero current maximum • limited to 60 s switching at zero current maximum • limited to 60 s switching at zero current maximum • limited to 60 s switching at zero current maximum • limited to 60 s switching at zero current maximum • limited to 60 s switching at zero current maximum • limited to 60 s switching at zero current maximum • limited to 60 s switching at zero current maximum • limited to 60 s switching at zero current maxim	— at 690 V rated value	5.5 kW
- at 400 V rated value - at 500 V rated value 5 kW operating power for approx. 200000 operating cycles at AC-4 • at 400 V rated value • at 690 V rated value • up to 230 V for current peak value n=20 rated value • up to 400 V for current peak value n=20 rated value • up to 500 V for current peak value n=20 rated value • up to 690 V for current peak value n=20 rated value • up to 690 V for current peak value n=20 rated value • up to 500 V for current peak value n=30 rated value • up to 500 V for current peak value n=30 rated value • up to 500 V for current peak value n=30 rated value • up to 500 V for current peak value n=30 rated value • up to 500 V for current peak value n=30 rated value • up to 500 V for current peak value n=30 rated value • up to 500 V for current peak value n=30 rated value • up to 500 V for current peak value n=30 rated value • up to 500 V for current peak value n=30 rated value • up to 500 V for current peak value n=30 rated value • up to 500 V for current peak value n=30 rated value • up to 500 V for current peak value n=30 rated value • up to 500 V for current peak value n=30 rated value • up to 500 V for current peak value n=30 rated value • up to 500 V for current peak value n=30 rated value • up to 500 V for current peak value n=30 rated value • up to 500 V for current peak value n=30 rated value • up to 500 V for current peak value n=30 rated value • up to 500 V for current peak value n=30 rated value • up to 600 V for current peak value n=30 rated value • up to 600 V for current peak value n=30 rated value • up to 600 V for current peak value n=30 rated value • up to 600 V for current peak value n=30 rated value • up to 600 V for current peak value n=30 rated value • up to 600 V for current peak value n=30 rated value • up to 600 V for current peak value n=30 rated value • up to 600 V for current peak value n=30 rated value • up to 600 V for current peak value n=60 value number of current value value number of cu	• at AC-3e	
- at 500 V rated value - at 690 V rated value 5 kW operating power for approx. 200000 operating cycles at AC-4 • at 400 V rated value • at 690 V rated value • up to 200 V rated value • up to 200 V for current peak value n=20 rated value • up to 500 V for current peak value n=20 rated value • up to 500 V for current peak value n=20 rated value • up to 690 V for current peak value n=20 rated value • up to 500 V for current peak value n=20 rated value operating apparent power at AC-6a • up to 500 V for current peak value n=30 rated value • up to 500 V for current peak value n=30 rated value • up to 500 V for current peak value n=30 rated value • up to 500 V for current peak value n=30 rated value • up to 500 V for current peak value n=30 rated value • up to 500 V for current peak value n=30 rated value • up to 500 V for current peak value n=30 rated value • up to 500 V for current peak value n=30 rated value • up to 690 V for current peak value n=30 rated value • up in to 60 s switching at zero current maximum • limited to 1 s switching at zero current maximum • limited to 10 s switching at zero current maximum • limited to 60 s switching at zero current maximum • limited to 60 s switching at zero current maximum no-load switching frequency • at AC-1 maximum • at AC-3 maximum • at AC-4 maximum	— at 230 V rated value	2.2 kW
operating power for approx. 200000 operating cycles at AC-4 • at 400 V rated value • at 690 V rated value • at 690 V rated value • up to 230 V for current peak value n=20 rated value • up to 500 V for current peak value n=20 rated value • up to 690 V for current peak value n=20 rated value • up to 500 V for current peak value n=20 rated value • up to 500 V for current peak value n=20 rated value • up to 500 V for current peak value n=30 rated value • up to 500 V for current peak value n=30 rated value • up to 500 V for current peak value n=30 rated value • up to 500 V for current peak value n=30 rated value • up to 500 V for current peak value n=30 rated value • up to 500 V for current peak value n=30 rated value short-time withstand current in cold operating state up to 40 °C • limited to 10 s switching at zero current maximum • limited to 10 s switching at zero current maximum • limited to 10 s switching at zero current maximum • limited to 60 s switching at zero current maximum • limited	— at 400 V rated value	4 kW
operating power for approx. 200000 operating cycles at AC-4 • at 400 V rated value • at 690 V rated value • up to 230 V for current peak value n=20 rated value • up to 400 V for current peak value n=20 rated value • up to 690 V for current peak value n=20 rated value • up to 690 V for current peak value n=20 rated value • up to 690 V for current peak value n=20 rated value • up to 690 V for current peak value n=30 rated value • up to 500 V for current peak value n=30 rated value • up to 500 V for current peak value n=30 rated value • up to 500 V for current peak value n=30 rated value • up to 690 V for current peak value n=30 rated value • up to 690 V for current peak value n=30 rated value • up to 690 V for current peak value n=30 rated value • up to 500 V for current peak value n=30 rated value • up to 690 V for current peak value n=30 rated value • limited to 1 s switching at zero current maximum • limited to 5 s switching at zero current maximum • limited to 50 s switching at zero current maximum • limited to 60 s switching at zero curre	— at 500 V rated value	4 kW
operating power for approx. 200000 operating cycles at AC-4 • at 400 V rated value • at 690 V rated value • up to 230 V for current peak value n=20 rated value • up to 690 V for current peak value n=20 rated value • up to 690 V for current peak value n=20 rated value • up to 690 V for current peak value n=20 rated value • up to 690 V for current peak value n=30 rated value • up to 500 V for current peak value n=30 rated value • up to 500 V for current peak value n=30 rated value • up to 500 V for current peak value n=30 rated value • up to 690 V for current peak value n=30 rated value • up to 690 V for current peak value n=30 rated value • up to 690 V for current peak value n=30 rated value • up to 690 V for current peak value n=30 rated value • up to 690 V for current peak value n=30 rated value • up to 690 V for current peak value n=30 rated value • limited to 1 s switching at zero current maximum • limited to 5 s switching at zero current maximum • limited to 50 s switching at zero current maximum • limited to 60 s switching at zero curre	— at 690 V rated value	5 kW
at AC-4 • at 400 V rated value • at 690 V rated value • up to 230 V for current peak value n=20 rated value • up to 400 V for current peak value n=20 rated value • up to 690 V for current peak value n=20 rated value • up to 690 V for current peak value n=20 rated value • up to 690 V for current peak value n=20 rated value • up to 690 V for current peak value n=30 rated value • up to 230 V for current peak value n=30 rated value • up to 500 V for current peak value n=30 rated value • up to 500 V for current peak value n=30 rated value • up to 690 V for current peak value n=30 rated value • up to 690 V for current peak value n=30 rated value • up to 690 V for current peak value n=30 rated value • up to 690 V for current peak value n=30 rated value • up to 690 V for current peak value n=30 rated value • limited to 1 s switching at zero current maximum • limited to 10 s switching at zero current maximum • limited to 60 s switching at zero cur		
• at 690 V rated value operating apparent power at AC-6a • up to 230 V for current peak value n=20 rated value • up to 500 V for current peak value n=20 rated value • up to 690 V for current peak value n=20 rated value • up to 690 V for current peak value n=20 rated value • up to 690 V for current peak value n=30 rated value • up to 500 V for current peak value n=30 rated value • up to 500 V for current peak value n=30 rated value • up to 500 V for current peak value n=30 rated value • up to 690 V for current peak value n=30 rated value • up to 690 V for current peak value n=30 rated value • up to 690 V for current peak value n=30 rated value • up to 690 V for current peak value n=30 rated value • up to 690 V for current peak value n=30 rated value • up to 690 V for current peak value n=30 rated value • limited to 10 s switching at zero current maximum • limited to 10 s switching at zero current maximum • limited to 10 s switching at zero current maximum • limited to 60 s switching at zero		
operating apparent power at AC-6a • up to 230 V for current peak value n=20 rated value • up to 400 V for current peak value n=20 rated value • up to 500 V for current peak value n=20 rated value • up to 690 V for current peak value n=20 rated value • up to 230 V for current peak value n=20 rated value • up to 230 V for current peak value n=30 rated value • up to 400 V for current peak value n=30 rated value • up to 500 V for current peak value n=30 rated value • up to 690 V for current peak value n=30 rated value • up to 690 V for current peak value n=30 rated value • up to 690 V for current peak value n=30 rated value • up to 690 V for current peak value n=30 rated value • up to 690 V for current peak value n=30 rated value • limited to 1 s switching at zero current maximum • limited to 10 s switching at zero current maximum • limited to 10 s switching at zero current maximum • limited to 30 s switching at zero current maximum • limited to 60 s switching at zero current maximum • limited to 60 s switching at zero current maximum • limited to 60 s switching at zero current maximum • limited to 60 s switching at zero current maximum • limited to 60 s switching at zero current maximum • limited to 60 s switching at zero current maximum • limited to 60 s switching at zero current maximum • limited to 60 s switching at zero current maximum • limited to 60 s switching at zero current maximum • limited to 60 s switching at zero current maximum 100 00 1/h 100 00 1/h • at AC-2 maximum • at AC-3 maximum • at AC-3 maximum • at AC-3 maximum • at AC-4 maximum	 at 400 V rated value 	2 kW
 up to 230 V for current peak value n=20 rated value up to 400 V for current peak value n=20 rated value up to 500 V for current peak value n=20 rated value up to 690 V for current peak value n=20 rated value up to 690 V for current peak value n=20 rated value up to 230 V for current peak value n=30 rated value up to 400 V for current peak value n=30 rated value up to 500 V for current peak value n=30 rated value up to 690 V for current peak value n=30 rated value up to 500 V for current peak value n=30 rated value up to 690 V for current peak value n=30 rated value up to 500 V for current peak value n=30 rated value up to 690 V for current peak value n=30 rated value thVA 4 kVA 3.1 kVA 4 kVA 4 kVA 155 A; Use minimum cross-section acc. to AC-1 rated value 66 A; Use minimum cross-section acc. to AC-1 rated value 66 A; Use minimum cross-section acc. to AC-1 rated value 66 A; Use minimum cross-section acc. to AC-1 rated value 55 A; Use minimum cross-section acc. to AC-1 rated value 66 A; Use minimum cross-section acc. to AC-1 rated value 67 Use minimum cross-section acc. to AC-1 rated value 68 A; Use minimum cross-section acc. to AC-1 rated value 69 A; Use minimum cross-section acc. to AC-1 rated value 60 A; Use minimum cross-section acc. to AC-1 rated value 60 A; Use minimum cross-section acc. to AC-1 rated value 61 A; Use minimum cross-section acc. to AC-1 rated value 62 A; Use minimum cross-section acc. to AC-1 rated value 63 A; Use minimum cross-section acc. to AC-1 rated value 64 A; Use minimum cross-section acc. to AC-1 rated value 65 A; Use minimum cross-section acc. to AC-1 rated value 66 A; Use minimum cross-section acc. to AC-1 rated value 67 A; Use minimum cross-section acc. to AC-1 rat	at 690 V rated value	2.5 kW
• up to 400 V for current peak value n=20 rated value • up to 500 V for current peak value n=20 rated value • up to 690 V for current peak value n=30 rated value • up to 400 V for current peak value n=30 rated value • up to 500 V for current peak value n=30 rated value • up to 500 V for current peak value n=30 rated value • up to 500 V for current peak value n=30 rated value • up to 690 V for current peak value n=30 rated value • up to 690 V for current peak value n=30 rated value • up to 690 V for current peak value n=30 rated value • up to 690 V for current peak value n=30 rated value • up to 690 V for current peak value n=30 rated value • up to 690 V for current peak value n=30 rated value • up to 690 V for current peak value n=30 rated value • up to 690 V for current peak value n=30 rated value • up to 690 V for current peak value n=30 rated value • up to 690 V for current peak value n=30 rated value • up to 690 V for current peak value n=30 rated value • up to 690 V for current peak value n=30 rated value • up to 690 V for current in cold operating state value • up to 690 V for current in cold operating state value • up to 690 V for current in cold operating state value • up to 690 V for current in cold operating state value • up to 690 V for current in cold operating state value • up to 690 V for current in cold operating state value • up to 690 V for current in cold operating state value • up to 690 V for current in cold operating state value • up to 690 V for current in cold operating state value • limited to 1 s switching at zero current maximum • limited to 1 s switching at zero current maximum • limited to 5 s switching at zero current maximum • limited to 5 s switching at zero current maximum • limited to 60 s switching at zero current maximum • limited to 60 s switching at zero current maximum • limited to 60 s switching at zero current maximum • limited to 60 s switching at zero current maximum • limited to 60 s switching at zero current maximum • limited to 60 s switching at zero current maximum	operating apparent power at AC-6a	
up to 500 V for current peak value n=20 rated value up to 690 V for current peak value n=20 rated value operating apparent power at AC-6 up to 230 V for current peak value n=30 rated value up to 400 V for current peak value n=30 rated value up to 500 V for current peak value n=30 rated value up to 690 V for current peak value n=30 rated value up to 690 V for current peak value n=30 rated value up to 690 V for current peak value n=30 rated value up to 690 V for current peak value n=30 rated value short-time withstand current in cold operating state up to 40 °C limited to 1 s switching at zero current maximum limited to 10 s switching at zero current maximum limited to 10 s switching at zero current maximum limited to 60 s switching at zero current maximum limited to 60 s switching at zero current maximum limited to 60 s switching at zero current maximum limited to 60 s switching at zero current maximum at AC-1 maximum roo-load switching frequency at AC operating frequency at AC-1 maximum 1 0000 1/h at AC-2 maximum AC-3 maximum 750 1/h at AC-3 maximum 750 1/h at AC-4 maximum 750 1/h at AC-4 maximum 750 1/h at AC-4 maximum 750 1/h 500 1/h 600 1/h	• up to 230 V for current peak value n=20 rated value	2 kVA
up to 690 V for current peak value n=20 rated value operating apparent power at AC-6a	• up to 400 V for current peak value n=20 rated value	3.6 kVA
operating apparent power at AC-6a • up to 230 V for current peak value n=30 rated value • up to 400 V for current peak value n=30 rated value • up to 500 V for current peak value n=30 rated value • up to 690 V for current peak value n=30 rated value short-time withstand current in cold operating state up to 40 °C • limited to 1 s switching at zero current maximum • limited to 5 s switching at zero current maximum • limited to 10 s switching at zero current maximum • limited to 30 s switching at zero current maximum • limited to 60 s switching at zero current maximum • limited to 60 s switching at zero current maximum • limited to 60 s switching at zero current maximum oload switching frequency • at AC operating frequency • at AC-1 maximum • at AC-2 maximum • at AC-3 maximum • at AC-3 maximum • at AC-4 maximum • at AC-6 maximum • at AC-7 maximum • at AC-8 maximum • at AC-9 maxim	• up to 500 V for current peak value n=20 rated value	4.6 kVA
 up to 230 V for current peak value n=30 rated value up to 400 V for current peak value n=30 rated value up to 500 V for current peak value n=30 rated value up to 690 V for current peak value n=30 rated value up to 690 V for current peak value n=30 rated value short-time withstand current in cold operating state up to 40 °C limited to 1 s switching at zero current maximum limited to 5 s switching at zero current maximum limited to 10 s switching at zero current maximum limited to 30 s switching at zero current maximum limited to 60 s switching at zero current maximum limited to 60 s switching at zero current maximum limited to 60 s switching at zero current maximum limited to 60 s switching at zero current maximum limited to 60 s switching at zero current maximum limited to 60 s switching at zero current maximum limited to 60 s switching at zero current maximum limited to 60 s switching at zero current maximum limited to 60 s switching at zero current maximum limited to 60 s switching at zero current maximum limited to 60 s switching at zero current maximum limited to 60 s switching at zero current maximum 1000 1/h at AC-1 maximum at AC-2 maximum at AC-3 maximum at AC-4 maximum 250 1/h Control circuit/ Control	• up to 690 V for current peak value n=20 rated value	5.9 kVA
up to 400 V for current peak value n=30 rated value up to 500 V for current peak value n=30 rated value up to 690 V for current peak value n=30 rated value short-time withstand current in cold operating state up to 40 °C limited to 1 s switching at zero current maximum limited to 5 s switching at zero current maximum limited to 30 s switching at zero current maximum limited to 60 s switching	operating apparent power at AC-6a	
up to 400 V for current peak value n=30 rated value up to 500 V for current peak value n=30 rated value up to 690 V for current peak value n=30 rated value short-time withstand current in cold operating state up to 40 °C limited to 1 s switching at zero current maximum limited to 5 s switching at zero current maximum limited to 30 s switching at zero current maximum limited to 60 s switching		1.3 kVA
 up to 500 V for current peak value n=30 rated value up to 690 V for current peak value n=30 rated value short-time withstand current in cold operating state up to 40 °C limited to 1 s switching at zero current maximum limited to 5 s switching at zero current maximum limited to 10 s switching at zero current maximum limited to 30 s switching at zero current maximum limited to 60 s switching at zero current maximum limited to 60 s switching at zero current maximum limited to 60 s switching at zero current maximum limited to 60 s switching at zero current maximum limited to 60 s switching at zero current maximum limited to 60 s switching at zero current maximum limited to 60 s switching at zero current maximum limited to 60 s switching at zero current maximum limited to 60 s switching at zero current maximum limited to 60 s switching at zero current maximum limited to 60 s switching at zero current maximum limited to 60 s switching at zero current maximum limited to 60 s switching at zero current maximum limited to 60 s switching at zero current maximum limited to 60 s switching at zero current maximum limited to 60 s switching at zero current maximum limited to 60 s switching at zero current maximum limited to 60 s switching at zero current maximum limited to 60 s switching at zero current maximum limited to 60 s switching at zero current maximum limited to 60 s switching at zero current maximum limited to 60 s switching at zero current maximum limited to 60 s switching at zero current maximum limited to 60 s switching at zero current maximum limited to 60 s switching at zero current maximum limited to 60 s switching at zero current maximum limited to 60 s switching at zero current maximum limited to 60		
• up to 690 V for current peak value n=30 rated value short-time withstand current in cold operating state up to 40 °C • limited to 1 s switching at zero current maximum • limited to 5 s switching at zero current maximum • limited to 10 s switching at zero current maximum • limited to 30 s switching at zero current maximum • limited to 30 s switching at zero current maximum • limited to 60 s switching at zero current maximum • limited to 60 s switching at zero current maximum • limited to 60 s switching at zero current maximum • limited to 60 s switching at zero current maximum • limited to 60 s switching at zero current maximum • limited to 70 s switching at zero current maximum • limited to 1		
short-time withstand current in cold operating state up to 40 °C • limited to 1 s switching at zero current maximum • limited to 5 s switching at zero current maximum • limited to 10 s switching at zero current maximum • limited to 30 s switching at zero current maximum • limited to 60 s switching at zero current maximum • limited to 60 s switching at zero current maximum • limited to 60 s switching at zero current maximum • limited to 60 s switching at zero current maximum • limited to 60 s switching at zero current maximum for indicated to 60 s switching at zero current maximum no-load switching frequency • at AC 10 000 1/h operating frequency • at AC-2 maximum • at AC-3 maximum • at AC-3 maximum • at AC-3 maximum • at AC-4 maximum	·	
up to 40 °C • limited to 1 s switching at zero current maximum • limited to 5 s switching at zero current maximum • limited to 10 s switching at zero current maximum • limited to 30 s switching at zero current maximum • limited to 30 s switching at zero current maximum • limited to 60 s switching at zero current maximum • limited to 60 s switching at zero current maximum • limited to 60 s switching at zero current maximum • limited to 60 s switching at zero current maximum • limited to 60 s switching at zero current maximum • limited to 30 s switching at zero current maximum • limited to 10 s switching at zero current maximum • limited to 10 s switching at zero current maximum • limited to 10 s switching at zero current maximum • limited to 10 s switching at zero current maximum • limited to 10 s switching at zero current maximum • limited to 10 s switching at zero current maximum • limited to 10 s switching at zero current maximum • limited to 10 s switching at zero current maximum • limited to 10 s switching at zero current maximum • limited to 10 s switching at zero current maximum • limited to 30 s switching at zero current maximum • limited to 6A; Use minimum cross-section acc. to AC-1 rated value • limited to 60 s switching at zero current maximum • limited to 60 s switching at zero current maximum • limited to 10 s switching at zero current maximum • limited to 10 s switching at zero current maximum • limited to 10 s switching at zero current maximum • limited to 10 s switching at zero current maximum • limited to 6A; Use minimum cross-section acc. to AC-1 rated value • limited to 60 s switching at zero current maximum • limited to 10 s switching at zero current maximum • limited to 10 s switching at zero current maximum • limited to 10 s switching at zero current maximum • limited to 10 s switching at zero current maximum • limited to 10 s switching at zero current maximum • limited to 10 s switching at zero current maximum • limited to 10 s switching at zero curren		
 limited to 5 s switching at zero current maximum limited to 10 s switching at zero current maximum limited to 30 s switching at zero current maximum limited to 60 s switching at zero current maximum limited to 60 s switching at zero current maximum limited to 60 s switching at zero current maximum limited to 60 s switching at zero current maximum limited to 60 s switching at zero current maximum limited to 60 s switching at zero current maximum limited to 30 s switching at zero current maximum limited to 30 s switching at zero current maximum limited to 30 s switching at zero current maximum limited to 10 s switching at zero current maximum limited to 10 s switching at zero current maximum limited to 10 s switching at zero current maximum limited to 10 s switching at zero current maximum limited to 10 s switching at zero current maximum limited to 10 s switching at zero current maximum limited to 10 s switching at zero current maximum limited to 10 s switching at zero current maximum limited to 60 s switching at zero current maximum limited to 60 s switching at zero current maximum limited to 60 s switching at zero current maximum limited to 60 s. Use minimum cross-section acc. to AC-1 rated value limited to 60 s. Use minimum cross-section acc. to AC-1 rated value limited to 60 s. Use minimum cross-section acc. to AC-1 rated value limited to 30 s witching at zero current maximum limited to 60 s. Wall se minimum cross-section acc. to AC-1 rated value li 00 A; Use minimum cross-section acc. to AC-1 rated value limited to 60 s. Wall seminimum cross-section acc. limited to 60 s. Wall seminimum cross-section acc.		
 limited to 5 s switching at zero current maximum limited to 10 s switching at zero current maximum limited to 30 s switching at zero current maximum limited to 60 s switching at zero current maximum limited to 60 s switching at zero current maximum limited to 60 s switching at zero current maximum st AC at AC operating frequency at AC-1 maximum at AC-2 maximum at AC-3 maximum at AC-3 maximum at AC-4 maximum at AC-4 maximum at AC-4 maximum at AC-4 maximum at AC-5 maximum at AC-6 maximum at AC-7 maximum at AC-1 maximum at AC-1 maximum at AC-3 maximum at AC-3 maximum at AC-4 maximum at AC-5 maximum at AC-5 maximum at AC-6 maximum at AC-7 maximum at AC-7 maximum at AC-8 maximum at AC-9 maximum at AC-1 maximum at AC-1 maximum at AC-3 maximum at AC-1 maximum at AC-3 maximum at AC-3 maximum at AC-4 maximum at AC-5 maximum at AC-6 maximum at AC-7 maximum at AC-8 maximum at AC-9 maximum 	 limited to 1 s switching at zero current maximum 	155 A; Use minimum cross-section acc. to AC-1 rated value
 limited to 10 s switching at zero current maximum limited to 30 s switching at zero current maximum limited to 60 s switching at zero current maximum limited to 60 s switching at zero current maximum no-load switching frequency at AC operating frequency at AC-1 maximum at AC-2 maximum at AC-3 maximum at AC-3 e maximum at AC-4 maximum at AC-4 maximum at AC-4 maximum at AC-4 maximum at AC-5 ontrol circuit/ Control 	 limited to 5 s switching at zero current maximum 	
 limited to 30 s switching at zero current maximum limited to 60 s switching at zero current maximum no-load switching frequency at AC operating frequency at AC-1 maximum at AC-2 maximum at AC-3 maximum at AC-3e maximum at AC-4 maximum at AC-4 maximum at AC-4 maximum at AC-4 maximum at AC-6 maximum at AC-7 maximum at AC-8 maximum at AC-9 maximum at AC-9 maximum at AC-1 maximum at AC-2 maximum at AC-3 maximum at AC-4 maximum at AC-5 maximum at AC-6 maximum at AC-7 maximum at AC-8 maximum at AC-9 maximum	_	
 limited to 60 s switching at zero current maximum no-load switching frequency at AC 10 000 1/h operating frequency at AC-1 maximum at AC-2 maximum at AC-3 maximum at AC-3 maximum at AC-3e maximum at AC-4 maximum at AC-4 maximum at AC-4 maximum at AC-4 maximum at AC-50 1/h at AC-60 maximum at AC-70 maximum at AC-80 maximum at AC-90 maximum at AC		
no-load switching frequency 10 000 1/h operating frequency 1 000 1/h • at AC-1 maximum 1 000 1/h • at AC-2 maximum 750 1/h • at AC-3 maximum 750 1/h • at AC-3e maximum 750 1/h • at AC-4 maximum 250 1/h Control circuit/ Control		
● at AC operating frequency ● at AC-1 maximum ● at AC-2 maximum ● at AC-3 maximum ● at AC-3 maximum ● at AC-3 maximum ● at AC-4 maximum ○ at AC-4 maximum Control circuit/ Control		
operating frequency 1 000 1/h • at AC-1 maximum 750 1/h • at AC-3 maximum 750 1/h • at AC-3e maximum 750 1/h • at AC-4 maximum 250 1/h Control circuit/ Control		10 000 1/h
 at AC-1 maximum at AC-2 maximum at AC-3 maximum at AC-3 maximum at AC-3e maximum at AC-4 maximum at AC-4 maximum 250 1/h Control circuit/ Control		
 at AC-2 maximum at AC-3 maximum at AC-3e maximum at AC-3e maximum at AC-4 maximum 250 1/h Control circuit/ Control		1 000 1/h
 at AC-3 maximum at AC-3e maximum at AC-4 maximum 250 1/h Control circuit/ Control		
at AC-3e maximum at AC-4 maximum 250 1/h Control circuit/ Control		
• at AC-4 maximum Control circuit/ Control		
Control circuit/ Control		
		200 1/11
type of voltage of the control supply voltage		AC
control comply valtage of AC		AC
control supply voltage at AC	control supply voltage at AC	

 at 50 Hz rated value 	110 V
at 60 Hz rated value	110 V
operating range factor control supply voltage rated	
value of magnet coil at AC	
● at 50 Hz	0.8 1.1
• at 60 Hz	0.85 1.1
apparent pick-up power of magnet coil at AC	
● at 50 Hz	27 VA
• at 60 Hz	24.3 VA
inductive power factor with closing power of the coil	
● at 50 Hz	0.8
• at 60 Hz	0.75
apparent holding power of magnet coil at AC	
● at 50 Hz	4.2 VA
• at 60 Hz	3.3 VA
inductive power factor with the holding power of the	
coil	0.05
• at 50 Hz	0.25
• at 60 Hz	0.25
closing delay	0. 05
• at AC	9 35 ms
opening delay	7. 40
• at AC	7 13 ms
arcing time	10 15 ms
control version of the switch operating mechanism	Standard A1 - A2
Auxiliary circuit	
number of NO contacts for auxiliary contacts instantaneous contact	1
operational current at AC-12 maximum	10 A
operational current at AC-15	
 at 230 V rated value 	10 A
 at 400 V rated value 	3 A
 at 500 V rated value 	2 A
 at 690 V rated value 	1 A
operational current at DC-12	
 at 24 V rated value 	10 A
 at 48 V rated value 	6 A
 at 60 V rated value 	6 A
at 110 V rated value	3 A
 at 125 V rated value 	2 A
at 220 V rated value	1 A
 at 600 V rated value 	0.15 A
operational current at DC-13	
at 24 V rated value	10 A
-t 40 \ /tl !	0.4
 at 48 V rated value 	2 A
at 48 V rated valueat 60 V rated value	2 A 2 A
• at 60 V rated value	2 A
at 60 V rated valueat 110 V rated value	2 A 1 A
at 60 V rated valueat 110 V rated valueat 125 V rated value	2 A 1 A 0.9 A
 at 60 V rated value at 110 V rated value at 125 V rated value at 220 V rated value 	2 A 1 A 0.9 A 0.3 A
 at 60 V rated value at 110 V rated value at 125 V rated value at 220 V rated value at 600 V rated value 	2 A 1 A 0.9 A 0.3 A 0.1 A
at 60 V rated value at 110 V rated value at 125 V rated value at 220 V rated value at 600 V rated value contact reliability of auxiliary contacts UL/CSA ratings	2 A 1 A 0.9 A 0.3 A 0.1 A
at 60 V rated value at 110 V rated value at 125 V rated value at 220 V rated value at 600 V rated value contact reliability of auxiliary contacts UL/CSA ratings full-load current (FLA) for 3-phase AC motor	2 A 1 A 0.9 A 0.3 A 0.1 A 1 faulty switching per 100 million (17 V, 1 mA)
at 10 V rated value at 110 V rated value at 125 V rated value at 220 V rated value at 600 V rated value contact reliability of auxiliary contacts UL/CSA ratings full-load current (FLA) for 3-phase AC motor at 480 V rated value	2 A 1 A 0.9 A 0.3 A 0.1 A 1 faulty switching per 100 million (17 V, 1 mA)
 at 60 V rated value at 110 V rated value at 125 V rated value at 220 V rated value at 600 V rated value contact reliability of auxiliary contacts UL/CSA ratings full-load current (FLA) for 3-phase AC motor at 480 V rated value at 600 V rated value 	2 A 1 A 0.9 A 0.3 A 0.1 A 1 faulty switching per 100 million (17 V, 1 mA)
at 10 V rated value at 110 V rated value at 125 V rated value at 220 V rated value at 600 V rated value contact reliability of auxiliary contacts UL/CSA ratings full-load current (FLA) for 3-phase AC motor at 480 V rated value at 600 V rated value yielded mechanical performance [hp]	2 A 1 A 0.9 A 0.3 A 0.1 A 1 faulty switching per 100 million (17 V, 1 mA)
at 60 V rated value at 110 V rated value at 125 V rated value at 220 V rated value at 600 V rated value at 600 V rated value contact reliability of auxiliary contacts UL/CSA ratings full-load current (FLA) for 3-phase AC motor at 480 V rated value at 600 V rated value yielded mechanical performance [hp] for single-phase AC motor	2 A 1 A 0.9 A 0.3 A 0.1 A 1 faulty switching per 100 million (17 V, 1 mA) 7.6 A 9 A
 at 60 V rated value at 110 V rated value at 125 V rated value at 220 V rated value at 600 V rated value contact reliability of auxiliary contacts UL/CSA ratings full-load current (FLA) for 3-phase AC motor at 480 V rated value at 600 V rated value yielded mechanical performance [hp] for single-phase AC motor at 110/120 V rated value 	2 A 1 A 0.9 A 0.3 A 0.1 A 1 faulty switching per 100 million (17 V, 1 mA) 7.6 A 9 A 0.33 hp
 at 60 V rated value at 110 V rated value at 125 V rated value at 220 V rated value at 600 V rated value contact reliability of auxiliary contacts UL/CSA ratings full-load current (FLA) for 3-phase AC motor at 480 V rated value at 600 V rated value yielded mechanical performance [hp] for single-phase AC motor at 110/120 V rated value at 230 V rated value 	2 A 1 A 0.9 A 0.3 A 0.1 A 1 faulty switching per 100 million (17 V, 1 mA) 7.6 A 9 A
 at 60 V rated value at 110 V rated value at 125 V rated value at 220 V rated value at 600 V rated value contact reliability of auxiliary contacts UL/CSA ratings full-load current (FLA) for 3-phase AC motor at 480 V rated value at 600 V rated value yielded mechanical performance [hp] for single-phase AC motor at 110/120 V rated value 	2 A 1 A 0.9 A 0.3 A 0.1 A 1 faulty switching per 100 million (17 V, 1 mA) 7.6 A 9 A 0.33 hp

4.0001000011		
— at 220/230 V rated value	3 hp	
— at 460/480 V rated value	5 hp	
— at 575/600 V rated value	7.5 hp	
contact rating of auxiliary contacts according to UL	A600 / Q600	
Short-circuit protection		
design of the fuse link		
for short-circuit protection of the main circuit	0.054 (000) (400) 4) 44 004 (000) (400) 4) 5000 054 (445) (001 4)	
— with type of coordination 1 required	gG: 35A (690V,100kA), aM: 20A (690V,100kA), BS88: 35A (415V,80kA)	
 — with type of assignment 2 required 	gG: 20A (690V,100kA), aM: 16A (690V, 100kA), BS88: 20A (415V, 80kA)	
for short-circuit protection of the auxiliary switch	gG: 10 A (500 V, 1 kA)	
required		
Installation/ mounting/ dimensions		
mounting position	+/-180° rotation possible on vertical mounting surface; can be tilted forward and backward by +/- 22.5° on vertical mounting surface	
fastening method	screw and snap-on mounting onto 35 mm standard mounting rail according to DIN EN 60715	
side-by-side mounting	Yes	
height	70 mm	
width	45 mm	
depth	73 mm	
required spacing		
with side-by-side mounting		
— forwards	10 mm	
— upwards	10 mm	
— downwards	10 mm	
— at the side	0 mm	
 for grounded parts 		
— forwards	10 mm	
— upwards	10 mm	
— at the side	6 mm	
— downwards	10 mm	
for live parts	40	
— forwards	10 mm	
— upwards	10 mm	
— downwards	10 mm	
— at the side	6 mm	
Connections/ Terminals		
type of electrical connection		
for main current circuit	spring-loaded terminals	
for auxiliary and control circuit at contactor for auxiliary contactor	spring-loaded terminals	
at contactor for auxiliary contacts of magnet coil	Spring-type terminals	
of magnet coil type of connectable conductor cross sections	Spring-type terminals	
type of connectable conductor cross-sections • for main contacts		
— solid	2v (0.5 4 mm²)	
— solid — solid or stranded	2x (0.5 4 mm²) 2x (0,5 4 mm²)	
Solid of stranded finely stranded with core end processing	2x (0.5 4 mm²) 2x (0.5 2.5 mm²)	
— finely stranded with core end processing — finely stranded without core end processing	2x (0.5 2.5 mm²)	
at AWG cables for main contacts	2x (0.3 2.3 mm) 2x (20 12)	
connectable conductor cross-section for main	- (-v 12)	
contacts		
• solid	0.5 4 mm²	
• stranded	0.5 4 mm²	
 finely stranded with core end processing 	0.5 2.5 mm²	
finely stranded without core end processing	0.5 2.5 mm²	
connectable conductor cross-section for auxiliary contacts		
 solid or stranded 	0.5 4 mm²	
 finely stranded with core end processing 	0.5 2.5 mm ²	
 finely stranded without core end processing 	0.5 2.5 mm ²	

type of connectable conductor cross-sections • for auxiliary contacts - solid or stranded 2x (0,5 ... 4 mm²) - finely stranded with core end processing 2x (0.5 ... 2.5 mm²) - finely stranded without core end processing 2x (0.5 ... 2.5 mm²) • at AWG cables for auxiliary contacts 2x (20 ... 12) AWG number as coded connectable conductor cross section • for main contacts 20 ... 12 • for auxiliary contacts 20 ... 12 Safety related data product function • mirror contact according to IEC 60947-4-1 Yes; with 3RH29 B10 value with high demand rate according to SN 31920 1 000 000 proportion of dangerous failures • with low demand rate according to SN 31920 40 % • with high demand rate according to SN 31920 73 % failure rate [FIT] with low demand rate according to SN 100 FIT 31920 T1 value for proof test interval or service life according to 20 y IEC 61508 IP20 protection class IP on the front according to IEC touch protection on the front according to IEC 60529 finger-safe, for vertical contact from the front suitability for use

Certificates/ approvals

General Product Approval

• safety-related switching OFF



Confirmation





<u>KC</u>



Functional EMC Safety/Safety of Declaration of Conformity Test C Machinery	Certificates
--	--------------

Yes



Type Examination Certificate





Type Test Certificates/Test Report

Special Test Certificate

Marine / Shipping













Marine / Shipping other



Confirmation



Confirmation

Further information

Information- and Downloadcenter (Catalogs, Brochures,...)

https://www.siemens.com/ic10

Industry Mall (Online ordering system)

https://mall.industry.siemens.com/mall/en/en/Catalog/product?mlfb=3RT2016-2AF01

Cax online generator

http://support.automation.siemens.com/WW/CAXorder/default.aspx?lang=en&mlfb=3RT2016-2AF01

Service&Support (Manuals, Certificates, Characteristics, FAQs,...)

https://support.industry.siemens.com/cs/ww/en/ps/3RT2016-2AF01

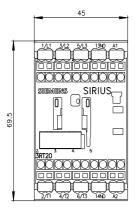
Image database (product images, 2D dimension drawings, 3D models, device circuit diagrams, EPLAN macros, ...) http://www.automation.siemens.com/bilddb/cax_de.aspx?mlfb=3RT2016-2AF01&lang=en

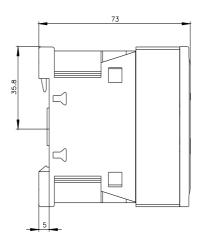
Characteristic: Tripping characteristics, I2t, Let-through current

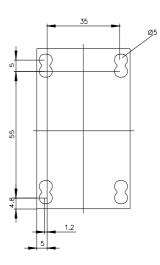
https://support.industry.siemens.com/cs/ww/en/ps/3RT2016-2AF01/char

Further characteristics (e.g. electrical endurance, switching frequency)

http://www.automation.siemens.com/bilddb/index.aspx?view=Search&mlfb=3RT2016-2AF01&objecttype=14&gridview=view1







last modified:

6/2/2022