

ANGELA-XW-B

White version with ~70° wide beam compatible with BJB and B+W connectors

SPECIFICATION:

Dimensions Ø 119.5 mm 74.5 mm Height Fastening socket yes 🕕 **ROHS** compliant



MATERIALS:

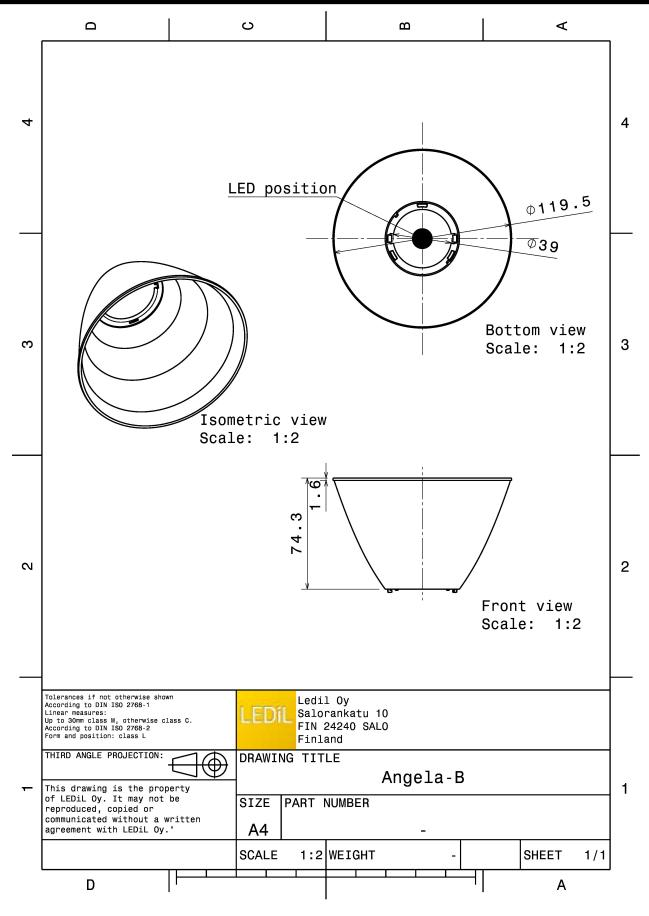
Component **Type** Material Colour **Finish** Coating ANGELA-XW-B Reflector **HRPC** white

ORDERING INFORMATION:

Component Qty in box MOQ MPQ Box weight (kg) F13841_ANGELA-XW-B 160 80 40 7.7


» Box size: 480 x 280 x 300 mm






See also our general installation guide: www.ledil.com/installation_guide











5/14

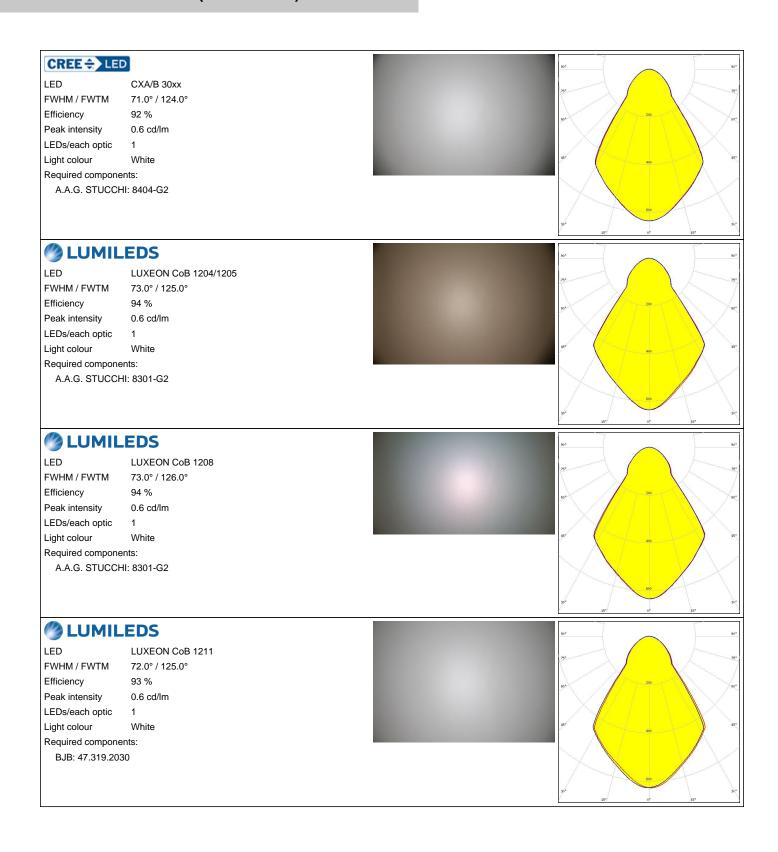




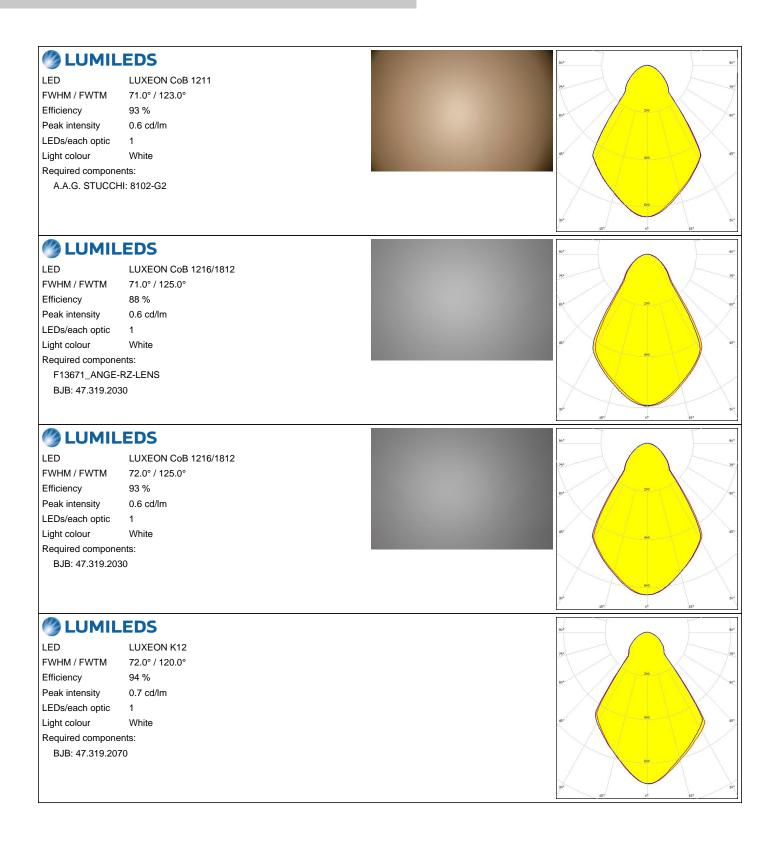




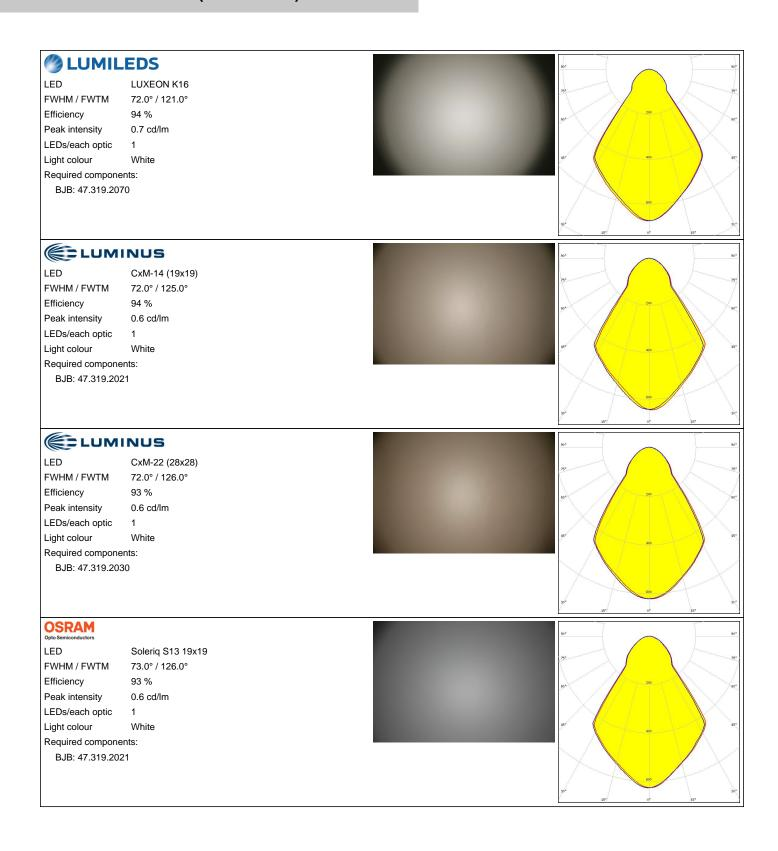





























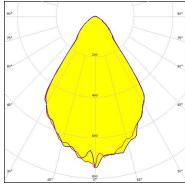
OPTICAL RESULTS (SIMULATED):

CITIZEN

CLU730/731/733 $\mathsf{FWHM}\,/\,\mathsf{FWTM}$ 70.0° / 105.0°

Efficiency 90 % Peak intensity 0.8 cd/lm LEDs/each optic Light colour White

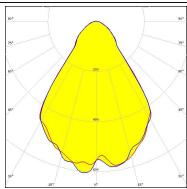
Required components: BJB: 47.319.2030



OSRAM Opto Semiconductors

LED Soleriq S15 FWHM / FWTM 72.0° / 116.0° Efficiency 86 % Peak intensity 0.6 cd/lm LEDs/each optic 1 White Light colour

Required components: BJB: 47.319.2021

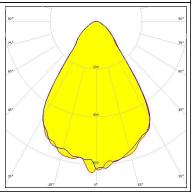


SAMSUNG

LED LC040D / LC060D / LC080D

FWHM / FWTM 71.0° / 111.0° Efficiency 85 % Peak intensity 0.6 cd/lm LEDs/each optic 1 Light colour White

Required components: BJB: 47.319.2030





PRODUCT DATASHEET F13841 ANGELA-XW-B

GENERAL INFORMATION:

NOTE: The typical beam angle will be changed by different color, chip size and chip position tolerance. The typical total beam angle is the full angle measured where the luminous intensity is half of the peak value.

Due to use of high power COB's with this product, special attention to proper thermal design is highly recommended. LEDiL has no liability for direct, indirect or consecutive damages arising from the LEDiL products being used outside of the recommended temperature range.

MATERIALS:

As part of our continuous research and improvement processes, and to ensure the best possible quality and availability of our products, LEDiL reserves the right to change material grades without notice.

PRODUCT DATA USER AGREEMENT AND DISCLAIMER:

The measured data in the provided downloadable LEDiL Product Datasheets and Mechanical 2D-Drawings is rounded and provided as reference for planning. LEDiL Oy's optical specifications have been verified by conducting performance testing of the products in accordance with the company's quality system. The reported data are averaged results of multiple measurements with typical variation. LEDiL Oy reserves the right to without prior notification make changes and improvements to its products.

LEDiL Oy assumes neither warranty, nor guarantee nor any other liability of any kind for the contents and correctness of the provided data. The provided data has been generated with highest diligence but the provided data may in reality not represent the complete possible variation range of all intrinsic parameters. Therefore, in certain cases a deviation from the provided data could occur.

LEDiL Oy reserves the right to undertake technical changes of its products without further notification which could lead to changes in the provided data. LEDiL Oy assumes no liability of any kind for the possible deviation from any provided data or any other damage resulting from the usage of the provided data.

The user agrees to this disclaimer and user agreement with the download or usage of the provided files.

LEDIL Oy

Joensuunkatu 13 FI-24240 SALO Finland

LEDiL Inc.

228 West Page Street Suite D Sycamore IL 60178 USA

Ledil Optics Technology (Shenzhen) Co., Ltd.

405, Block B Casic Motor Building Shenzhen 518057 P.R.CHINA

Local sales and technical support

www.ledil.com/ where_to_buy

Shipping locations

Salo, Finland Hong Kong, China

Distribution Partners

14/14

www.ledil.com/ where_to_buy