

NPX-100RFR

RELIABILITY IS YOUR SECURITY

Utilizing the latest advance design Oxygen Recombination Technology, Yuasa have applied their 80 years experience in the lead acid battery field to produce the optimum design of Sealed Lead Acid batteries.

NPX valve regulated lead-acid batteries are designed for high rate discharge applications. These batteries are used primarily where high wattage is required for a short duration. With 50% more wattage available and a 30% reduction in size over conventional batteries, NPX batteries offer a superior value.

TECHNICAL FEATURES Sealed Construction

Yuasa's unique construction and sealing technique ensures no electrolyte leakage from case or terminals.

Electrolyte Suspension System
All NPX batteries utilize Yuasa's unique electrolyte
suspension system incorporating a microfine glass
mat to retain the maximum amount of electrolyte in
the cells. The electrolyte is retained in the separator
material and there is no free electrolyte to escape
from the cells. No gels or other contaminants

Control of Gas Generation
The design of Yuasa's NPX batteries
incorporates the very latest oxygen
recombination technology to
effectively control the generation
of gas during normal use.

Low Maintenance Operation

Due to the perfectly sealed construction and the recombination of gasses within the cell, the battery is almost maintenance free.

Terminals

NPX batteries are manufactured using a range of terminals which vary in size and type. Please refer to details as shown.

Operation in any Orientation

The combination of sealed construction and Yuasa's unique electrolyte suspension system allows operation in any orientation, with no loss of performance or fear of electrolyte leakage.

Valve Regulated Design

The batteries are equipped with a simple, safe, low pressure venting system which releases excess gas and automatically reseals should there be a build up of gas within the battery due to severe overcharge.

Note: Under no circumstances should the battery be charged in a sealed container.

GENERAL SPECIFICATIONS

| scape | a s | a seateu container. | | |
|-------|-----------------------------|--|--|--|
| | 42 | | | |
| | YUASA | NPX-100RFR 12V,SW/Cell15min valve regulated lead acid battery | | |
| | NON-SPILLABLE Distribute | TABLE BEATTER WIND SEASON SEA | | |

TERMINALS

are added.

| Internal thread terminal | | | | | | | |
|--------------------------|----------|------|----|--|--|--|--|
| | Terminal | x | у | | | | |
| | J: | 17mm | M5 | | | | |
| | K: | 20mm | M6 | | | | |
| | L: | 20mm | M8 | | | | |
| x y | _ | | | | | | |







| Nominal Capacity (Ah) | NPX-100RFR | | |
|------------------------------|------------|--|--|
| 20hr to 1.75vpc | 28 | | |
| W/Cell to 1.67 End Voltage | 95 | | |
| (15min. rate) | | | |
| Voltage | 12 | | |
| Energy Density (Wh./L³ 10hr) | 83.1 | | |
| Specific Energy (Wh.kg.10hr) | 30.8 | | |
| Int. Resistance (m.Ohms) | 6.5 | | |
| Maximum discharge (A) | 360 | | |
| Short Circuit current (A) | 840 | | |
| Dimensions (mm) | | | |
| Length | 166 | | |
| Width | 125 | | |
| Height overall | 175.0 | | |
| Weight (Kg) | 9.30 | | |
| Terminal | M52 | | |
| Layout | 2 | | |
| Terminal Torque Nm | _ | | |





NPX SERIES - NPX-100RFR

LEAD CALCIUM GRIDS

The heavy duty lead calcium alloy grids provide an extra margin of performance and life in both cyclic and float applications and give unparalleled recovery from deep discharge.

LONG CYCLE SERVICE LIFE

Depending upon the average depth of discharge, over a thousand discharge/ charge cycles can be expected.

FLOAT SERVICE LIFE

The expected service life is five years in float standby applications.

SEPARATORS

The use of the special separator material provides a very efficient insulation between plates preventing inter-plate short circuits and prohibiting the shedding of active materials.

LONG SHELF LIFE

The extremely low self discharge rate allows the battery to be stored for extended periods up to one year at normal ambient temperatures with no permanent loss of capacity.

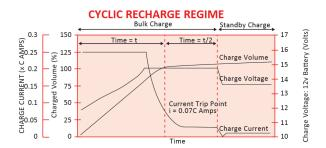
OPERATING TEMPERATURE RANGE

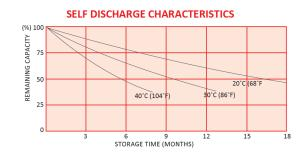
The batteries can be used over a broad temperature range permitting considerable flexibility in system design and location.

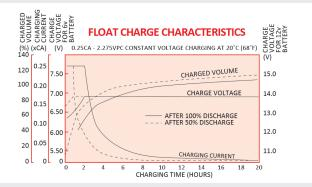
Charge — 15°C to 50°C

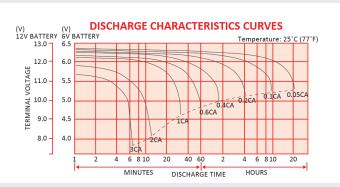
Discharge - 20°C to 60°C

Storage – 20°C to 50°C (fully charged battery)









| *** | WATTS PER CELL TO 1.67 END VOLTAGE | | | |
|---------|------------------------------------|--------|--------|--------|
| MODEL | 5 Min | 10 Min | 15 Min | 20 Min |
| NPX 25 | 47 | 31 | 23 | 18 |
| NPX 35 | 66 | 45 | 35 | 29 |
| NPX 50 | 94 | 60 | 50 | 38 |
| NPX 80 | 155 | 104 | 80 | 65 |
| NPX 100 | 185 | 125 | 95 | 75 |
| NPX 150 | 285 | 200 | 150 | 120 |

ABOUT GS YUASA ENERGY SOLUTIONS, INC.

GS Yuasa Energy Solutions, Inc. is an American subsidiary of GS Yuasa Corporation, the world's second largest battery company and a 100+ year old Japanese corporation. GS Yuasa Energy Solutions (GYES) was formed in 2019 to address the growing energy storage and reserve power markets. GYES brings together and leverages GS Yuasa Group's advanced technologies with proven American market successes in lithium. telecom, UPS, alarm & security, and energy storage into a single business unit.



