

Narrow Range Electrolytic Tilt Sensor Part Number: 0737-1203-99 and 0719-3703-99

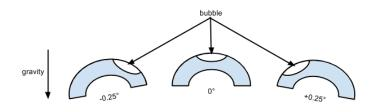
Operating Specifications ¹	
Operating range	±0.5°
Linear Range	±0.15°
Axes of Measurement	1
Repeatability	≤0.0003°
Resolution	≤0.00015°
Null Offset (PN 0719-3703-99 only)	≤0.003°
Long Term Stability/Drift	≤0.0003°
Operating Temperature	-20 °C to 50 °C
Storage Temperature	-55 °C to +125 °C
Null Impedance	80 kΩ
Time Constant (63.2% of final output)	≤500 ms
Materials	Non-magnetic
Maximum Current at Null	0.2 mA (continuous)

Physical Characteristics	
0737-1203-99 (sensor)	
Length	25 mm (1.0")
Diameter	8 mm (0.31")
Lead Length	381 mm (15.0")
Wire Gauge	30 AWG
Weight	3 g
0719-3703-99 (encapsulated sensor)	
Length	41 mm (1.63")
Width	13 mm (0.5")
Height	16 mm (0.625")
Post Diameter	2 mm (0.086")
Post Height	9 mm (0.37")
Lead Length	381 mm (14.0")
Wire Gauge	30 AWG
Weight	20 g

Benefits

- · Extremely high accuracy, resolution, and repeatability
- Very low power consumption
- Extremely long life
- Minimal drift over lifetime compared to MEMS devices
- Excellent customer support
- Manufactured in the United States of America

Functional Diagram







Description

The 0737-1203-99 narrow-range electrolytic tilt sensor is a low cost solution for extremely high accuracy position measurements in one axis over an angle range of $\pm 0.5^{\circ}$. This sensor can also be encapsulated (PN 0719-3703-99) to simplify integration into a larger system.

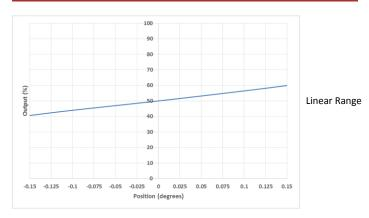
This is a passive sensor that requires signal conditioning electronics to provide an output. For a list of compatible signal conditioners, see the Related Products section on page 2.

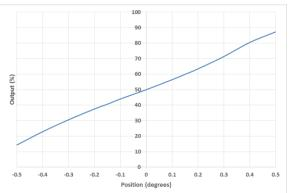
Applications

- Geotechnical and geophysical monitoring
- Structural monitoring
- Tilt meters, tilt beams, and horizontal inclinometers
- Railway track monitoring
- Machine tool leveling
- Zero reference

View a full list of applications for our sensors on our website at www.frederickscompany.com.

Linear and Operating Range Behavior





Operating Range

Certifications and Ratings

RoHS Compliant

¹ See application note AN1002 for operating specification definitions.



Narrow Range Thin Film Electrolytic Tilt Sensor Part Number: 0737-1203-99 and 0719-3703-99

Notes

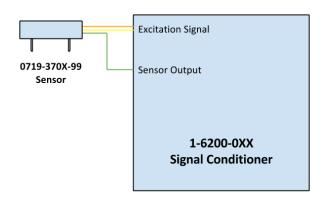
When using an excitation circuit not designed by The Fredericks Company, ensure that no direct current passes through the sensor. Direct current will lead to sensor damage, output drift, and general instability. For a description of hardware and software design for this sensor, see application note AN1000.

The 0737-1203-99 and 0719-3703-99 must be mounted horizontally (parallel to the surface of the earth and perpendicular to the force of gravity). For best performance, isolate the sensor from vibrations when mounting it.

Further information on electrolytic tilt sensor basics is provided on our website at www.frederickscompany.com.

Test Circuit

All data was acquired with a Fredericks Company Dual Axis 6200 Series Signal Conditioner in single axis mode at 20° C. A general schematic of our signal conditioners is provided below. Further information on sensor excitation and excitation circuitry is provided on The Fredericks Company website and in the application note AN1000.



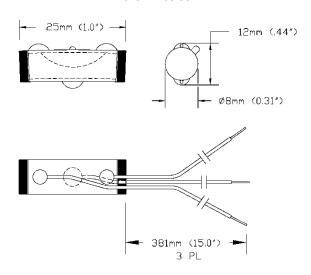
Related Products Signal Conditioners (PCB, no sensors) 1-6200-005 SPI interface 1-6200-006 RS-232 interface 1-6200-007 Analog/PWM interface 1-6200-008 RS-485 interface 1-6200-012 Analog/RS-232 interface, high accuracy

Visit our website at www.frederickscompany.com for a full list of products.

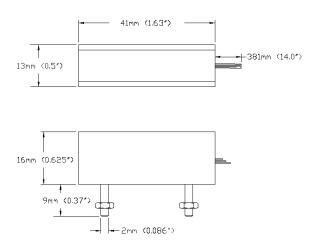


Dimensional Drawings

0737-1203-99



0719-3703-99



Contact Us

The Fredericks Company 2400 Philmont Avenue Huntingdon Valley, PA 19006 tel: +1 215 947 2500

fax: +1 215 947 7464 email: sales@frederickscompany.com

web: www.frederickscompany.com

Disclaimer: Specifications subject to change without notice. The Fredericks Company assumes no responsibility for inaccuracies in product specifications or any liability arising from product use.

© 2016 The Fredericks Company