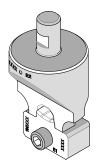
Order Number 19047-2250



Application Tooling Specification



SCOPE

Tooling: ATP Tooling Kits used with Molex ATP-201 Air Tape Press (19047-0001). Refer to the appropriate tool instruction manual for installation and operation information.

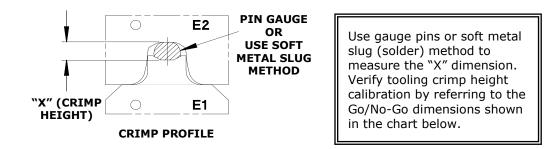
Products: Insulated Butt-Splice Terminals, 6 AWG.

Testing: Mechanical

The tensile test or pull test is a means of evaluating the mechanical properties of the crimped connections. The following charts show the UL Specifications for various wire sizes. The tensile strength is shown in pounds and indicates the minimum acceptable force to break or separate terminal from the conductor.

Color Code	Wire Size (AWG)	*UL486 A	
Blue	6	100	

*UL486 A: Terminals (Copper Conductors only)



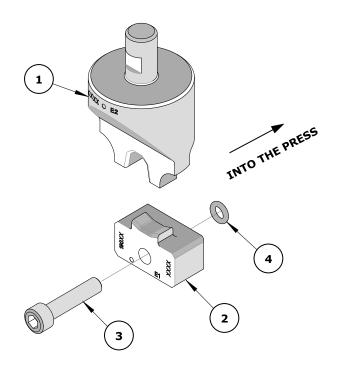
Note: Molex does not sell gauge pins. Contact your local industrial supplier.

Wire Dange		"X" Dimension Conductor Crimp							
VVI	Wire Range		Mean		Go		-Go	Crimp Inspection Marking	
AWG	mm²	In.	mm	In.	mm	In.	mm		
6	10.50-16.80	.251	6.38	.248	6.31	.254	6.44	6	

Wire Size: 6 AWG							
Terminal No.	Terminal Eng No. (REF)	Wire Str	ip Length	Insulation Diameter Max.			
		In.	mm	In.	mm		
19154-0411	E-662XT	.500	12.70	.440	11.18		

PARTS LIST

Item	Order No.	Engineering No.	Description	Quantity		
	19047-2250	19047-2250	ATP-201 Tooling Kit	REF		
1	19047-2251	19047-2251	Conductor Punch	1		
2	19047-2252	19047-2252	Conductor Anvil	1		
3	_	—	#10-32 by 1-1/4" Lg. SHCS	1*		
4	_	_	O-ring 1/16 W. by 9/32" O.D.	1*		
	*Available from an industrial supply company.					



Application Tooling Support

Phone: (402) 458-TOOL (8665) E-Mail: applicationtooling@molex.com Website: www.molex.com/applicationtooling

Molex is a registered trademark of Molex, LLC in the United States of America and may be registered in other countries; all other trademarks listed herein belong to their respective owners.

Doc No. 190472250 Revision: A Release Date: 03-09-20 Revision Date: 03-09-20 **UNCONTROLLED COPY**