WWW.PHIHONG.COM



36 Watt Desktop C14 Adapter Series







Features

- DOE Level VI Efficiency Compliant
- EU CoC Tier 2 Compliant (Except 12V model)
- Non-vented/Spill-proof Case
- Class B EMI

Applications

- Networking
- Peripherals

Consumer Electronics

Safety Compliance

UL/IEC62368-1

Mechanical Characteristics

Length: 100mm (3.94in)Width: 50mm (1.97in)

• Height: 33mm (1.30in)

• Weight: 170g (6 oz)

Output Specifications

Model	Output Voltage	Max Current	Output Power	Regulation	Ripple & Noise ¹ p-p(max)
PPL36U-050	5V	5A	25W	± 6 %	80mV
PPL36U-075	7.5V	4A	30W	± 5 %	75mV
PPL36U-085	8.5V	3.52A	30W	± 5 %	85mV
PPL36U-090	9V	3.34A	30W	± 5 %	90mV
PPL36U-120L6	12V	3A	36W	± 5 %	120mV
PPL36U-135	13.5V	2.66A	36W	± 5 %	135mV
PPL36U-150	15V	2.4A	36W	± 5 %	150mV
PPL36U-160	16V	2.25A	36W	± 5 %	160mV
PPL36U-180	18V	2A	36W	± 5 %	180mV
PPL36U-240	24V	1.5A	36W	± 5 %	240mV
PPL36U-480	48V	0.75A	36W	± 5 %	480mV

Notes:

 ²⁰MHz bandwidth frequency oscilloscope, add a 0.1μF multilayer Cap. and Low ESR Electrolytic Cap. (47μF) at output connector terminals (nominal line voltage, full load)

PPL36U Characteristics¹

WWW.PHIHONG.COM

Input:

AC Input Voltage Rating

100 to 240VAC

AC Input Voltage Range

90 to 264VAC

AC Input Frequency

50 to 60Hz

Input Current

1A max.

Leakage Current

<3.5mA

Inrush Current

70A max/230VAC

(Cold Start at ambient 25°C)

Input Power Saving

≤0.075W at 115VAC and 230VAC, no load

(All models except 12V)

≤0.1W at 115VAC and 230VAC, no load (12V

only)

OUTPUT:

Efficiency²

DOE Level VI

CoC V5 Tier 2 (Except 12V model)

Over-Voltage Protection

V out 180% max

Short-Circuit Protection

Auto-recover after short-circuit fault being

removed

Over-Current Protection

I out 170% max - 12V

I out 200% max – All models except 12V

ENVIRONMENTAL

Temperature

Operating $0^{\circ}\text{C to} + 40^{\circ}\text{C}$

Non-operating -20°C to $+80^{\circ}\text{C}$

Operating Humidity 20°C to 80%

Emissions

Complies with FCC Class B

Complies with EN55032 Class B

Dielectric Withstand (Hi-Pot) Test

Primary to Secondary: 3000VAC for 1 min,

10mA

Insulation Resistance

Primary to Secondary:10 M ohm for 500

VDC

DC Cable Length

1000MM - 5V only

1500MM

DC Cable Type

16AWG - 5V, 7.5V

18AWG – 8.5V, 9V, 12V, 13.5V, 15V, 16V,

18V

20AWG - 24V

22AWG - 48V

DC Output Connector

2.1mm x 5.5mm x 10mm

DC Plug pin assignment

Inner (+V)

Outer GND (-)

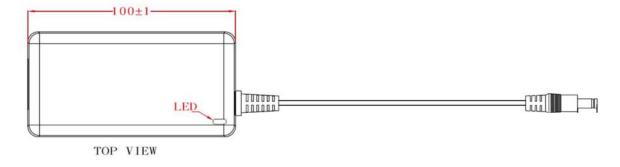
Input Connector

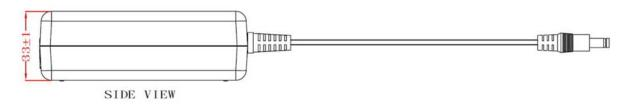
IEC60320-C14

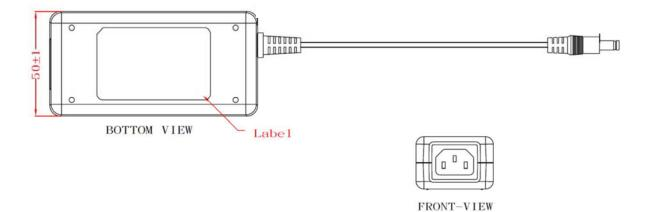
Notes:

1. The characteristics defined are at ambient temperature of 25°C unless otherwise specified

2. Efficiency is measured after 30 minutes burn-in









Accessories – Sold Separately

AC30UNA-R - Three Wire Power Cord for North America



Specifications

- Plug Type: NEMA 5-15P
- Wire Size 18AWG
- Amperage Rating: 10A

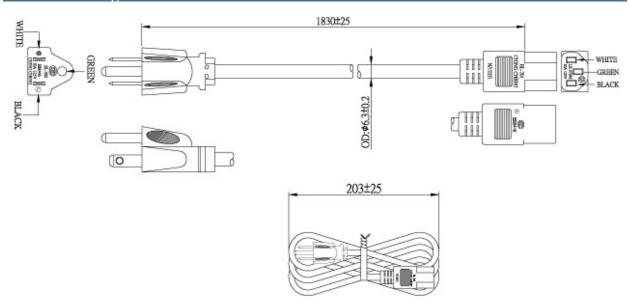
- Connector: IEC320 C13
- Temperature: 60°C
- Voltage Rating: 125V

Safety Approvals

• CSA

• UL

Dimension Diagram Unit: mm



WWW.PHIHONG.COM

AC30UEU – Three Wire Power Cord for Continental Europe



Specifications

- Plug Type: CEE 7VII
- Wire Size 0.75mm²
- Amperage Rating: 6A

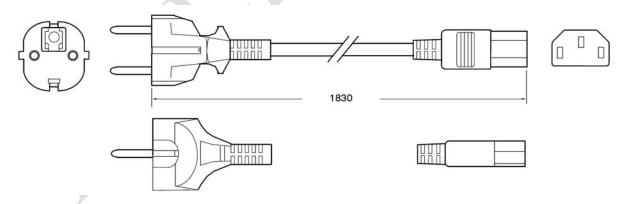
- Connector: IEC320 C13
- Temperature: 70°C
- Voltage Rating: 250V

Safety Approvals

- CEBEC
- DVE
- GOST
- KEMA
- NF
- SEMKO

- DEMKO
- FIMKO
- IMQ
- NEMKO
- OVE

Dimension Diagram Unit: mm



WWW.PHIHONG.COM

AC30UUK – Three Wire Power Cord for United Kingdom



Specifications

- Plug Type: BS 1363
- Wire Size 1.0mm²
- Amperage Rating: 10A

• Connector: IEC320 C713

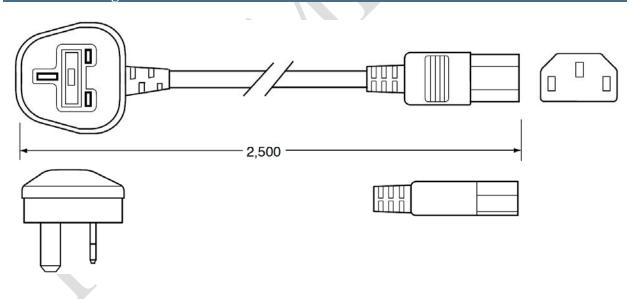
- Temperature: 70°C
- Voltage Rating: 250V

Safety Approvals

• BSI

Safety Mark

Dimension Diagram Unit: mm



Supplier's Declaration of Conformity 47 CFR § 2.1077 Compliance Information

PPL36U-050 PPL36U-075 PPL36U-085 PPL36U-090 PPL36U-120L6 PPL36U-135 PPL36U-150 PPL36U-160 PPL36U-180 PPL36U-240 PPL36U-480

Phihong USA Corporation 47800 Fremont Boulevard Fremont, CA 94538 Telephone: (510) 445-0100

www.phihong.com

NOTE: This model has/The models in this product series have been tested and found to comply with the limits for a Class B digital device, pursuant to part 15 of the FCC Rules. These limits are designed to provide reasonable protection against harmful interference in a residential installation. This equipment generates, uses and can radiate radio frequency energy and, if not installed and used in accordance with the instructions, may cause harmful interference to radio communications. However, there is no guarantee that interference will not occur in a particular installation. If this equipment does cause harmful interference to radio or television reception, which can be determined by turning the equipment off and on, the user is encouraged to try to correct the interference by one or more of the following measures:

- —Reorient or relocate the receiving antenna.
- —Increase the separation between the equipment and receiver.
- —Connect the equipment into an outlet on a circuit different from that to which the receiver is connected.
- —Consult the dealer or an experienced radio/TV technician for help.

Changes or modifications to equipment not expressly approved by PHIHONG could void the user's authority to operate the equipment.