

Harvatek 3.0mm Round LED LAMP with Holder HV-32H307B/260/2SYG-U1930

Official Product	HV-32H307B/260/2SYG-U1930	Customer Part No.		Data Sheet No.
	*******	******		HV-32H307B/260/2SYG-U1930
	Specifications are subject to change without notice. Data and drawings herein are copyrighted.		Version of 1.0	Page 1/12



DISCLAIMER

HARVATEK reserves the right to make changes without further notice to any products herein to improve reliability, function or design. HARVATEK does not assume any liability arising out of the application or use of any product or circuit described herein; neither does it convey any license under its patent rights, nor the rights of others.

LIFE SUPPORT POLICY

HARVATEK's products are not authorized for use as critical components in life support devices or systems without the express written approval of the President of HARVATEK or HARVATEK INTERNATIONAL. As used herein:

- 1. Life support devices or systems are devices or systems which, (a) are intended for surgical implant into the body, or (b) support or sustain life, and (c) whose failure to perform when properly used in accordance with instructions for use provided in the labeling, can be reasonably expected to result in a significant injury of the user.
- 2. A critical component in any component of a life support device or system whose failure to perform can be reasonably expected to cause the failure of the life support device or system, or to affect its safety or effectiveness.

Official Product	HV-32H307B/260/2SYG-U1930	Customer Part No.		Data Sheet No.
	*******	******		HV-32H307B/260/2SYG-U1930
	Specifications are subject to change without notice. Data and drawings herein are copyrighted.		Version of 1.0	Page 2/12

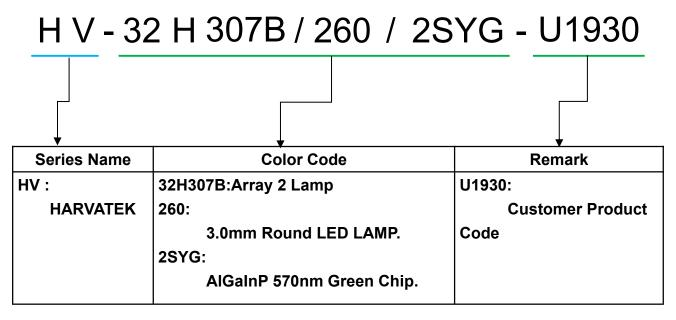


Compliance and Certification

ISO9002, QS9000 and ISO14001 Certified RoHS Compliant



Orderable Information



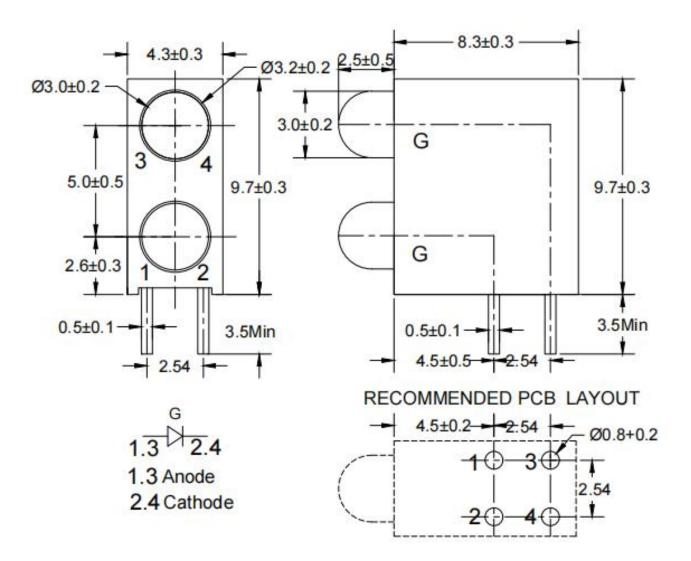
Features:

- Stable Color
- Popular 3.0mm through hole package.
- Green diffused lens.

Official Product	HV-32H307B/260/2SYG-U1930	Customer Part No.		Data Sheet No.
	*******	******		HV-32H307B/260/2SYG-U1930
	Specifications are subject to change without notice. Data and drawings herein are copyrighted.		Version of 1.0	Page 3/12



Package Dimensions:



Notes:

- 1.All dimensions are millimeters.
- 2. Tolerance is +/-0.25mm unless otherwise noted.
- 3. Specifications are subject to change without notice.

Official Product	HV-32H307B/260/2SYG-U1930	Customer Part No.		Data Sheet No.
	*******	******		HV-32H307B/260/2SYG-U1930
	Specifications are subject to change without notice. Data and drawings herein are copyrighted.		Version of 1.0	Page 4/12



Absolute Maximum Ratings at Ta=25℃

Parameter	Symbol	Rating	Unit
Forward Current	IF	30	mA
Operating Temperature	Торг	-40to+85	${\mathbb C}$
Storage Temperature	Tstg	-40to+85	${\mathbb C}$
Soldering Temperature*1	Tsol	260±5	${\mathbb C}$
Power Dissipation	Pd	75	mW
Reverse Voltage	VR	5	V
Peak Forward Current*2	IFp	75	mA

^{*1:}Soldering time \leq 5 seconds. *2 Pulse Width \leq 100 μ s and Duty \leq 1%.

Official Product	HV-32H307B/260/2SYG-U1930	Customer Part No.		Data Sheet No.
	*******	******		HV-32H307B/260/2SYG-U1930
	Specifications are subject to change without notice. Data and drawings herein are copyrighted.		Version of 1.0	Page 5/12



Electrical and Optical Characteristic

Parameter	S	ymbol	Min.	Тур.	Max.	Unit	Test Condition
Luminous Intensity	Iv	GREEN	20	40		mcd	If=20mA
Viewing Angle	2θ ½	GREEN		60		Deg	deg
Forward Voltage	Vf	GREEN		2.0	2.4	V	If=20mA
Peak Emission Wavelength	λΡ	GREEN		575		nm	If=20mA
Dominant Wavelength	λd	GREEN		570		nm	If=20mA
Spectral Line Half-Width	Δλ	GREEN		20		nm	If=20mA
Reverse Current	IR	GREEN			10	μΑ	VR=5V

Notes:

1.01/2 is the angle from optical centerline where the luminous intensity is 1/2 the optical centerline value.

2.Luminous intensity:+/-15%.

Official Product	HV-32H307B/260/2SYG-U1930	Customer Part No.		Data Sheet No.
	*******	******		HV-32H307B/260/2SYG-U1930
Specifications are subject to change without notice. Data and drawings herein are copyrighted.		Aug.17. 2021	Version of 1.0	Page 6/12



Specifications for Bin Grading:

lv (mcd)					
Grade	Min.	Max.			
M	20	32			
N	25	50			
Р	40	80			
Q	63	125			

λd (nm)				
Grade	Min.	Max.		
5	566	569		
6	568	571		
7	570	573		
8	572	575		
9	574	577		

Notes:

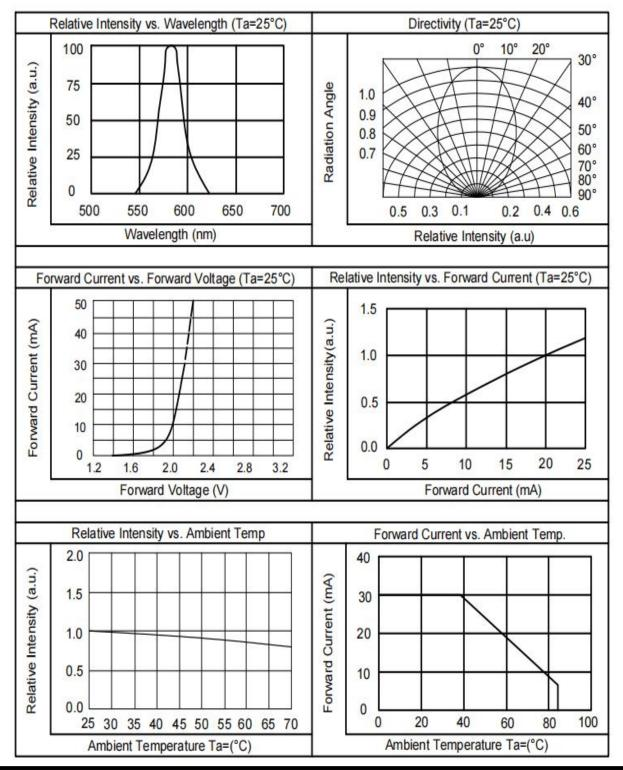
1.Luminous intensity:+/-15%.

2.Wavelength: +/-1nm.

Official Product	HV-32H307B/260/2SYG-U1930	Customer Part No.		Data Sheet No.
	*******	******		HV-32H307B/260/2SYG-U1930
Specifications are subject to change without notice. Data and drawings herein are copyrighted.		Aug.17. 2021	Version of 1.0	Page 7/12



Typical Electro-Optical Characteristics Curve



Official Product	HV-32H307B/260/2SYG-U1930	Customer Part No.		Data Sheet No.
	*******	*******		HV-32H307B/260/2SYG-U1930
	Specifications are subject to change without notice. Data and drawings herein are copyrighted.		Version of 1.0	Page 8/12

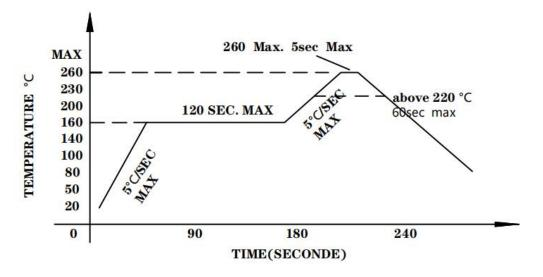


Soldering condition

- 1. Careful attention should be paid during soldering. When soldering, leave more then 2mm from solder joint to Led, and soldering beyond the base of the tie bar is recommended.
- 2. Avoiding applying any stress to the lead frame while the LED are at high temperature particularly when soldering.
- 3. Dip and hand soldering should not be done more than one time.
- 4. After soldering the LED, the epoxy bulb should be protected from mechanical shock or vibration until the LED return to room temperature.
- 5. A rapid-rate process is not recommended for cooling the LED down from the peak temperature.
- 6. Although the recommended soldering conditions are specified in the above table, dip or hand soldering at the lowest possible temperature is desirable for the LED.
- 7. Wave soldering parameter must be set and maintain according to recommended temperature and dwell time in the solder wave.

Recommended soldering conditions

Hai	nd Soldering	Wave Soldering		
Temp. at tip of iron	300°C Max. (30W Max.)	Preheat temp.	160°C Max. (120 sec Max.)	
Soldering time	3 sec Max.	Bath temp. & time	260 Max., 5 sec Max	
Distance	2mm Min.(From solder joint to	Distance	2mm Min. (From solder joint	
Distance	Led)	Distance	to Led)	



Official Product	HV-32H307B/260/2SYG-U1930	Customer Part No.		Data Sheet No.	
	*******	********		HV-32H307B/260/2SYG-U1930	
Specifications are subject to change without notice. Data and drawings herein are copyrighted.		Aug.17. 2021	Version of 1.0	Page 9/12	



Reliability test items and conditions:

The reliability of products shall be satisfied with items listed below.

Confidence level: 97%

LTPD:3%

No	Item	Test Conditions	Test Hours/Cycle	Sample Size	Failure Judgment Criteria	Ac/Er
1	Solder Heat	TEMP:260°C±5 °C	10 SEC	76 PCS		0/1
2	Temperature Cycle	H:+100°C 15min ∫ 5min L:-40°C 15min	300 CYCLES	76 PCS		0/1
3	Thermal Shock	H:+100°C 5min ∫ 10sec L:-10°C 5min	300 CYCLES	76 PCS	$Iv \leq Ivt*0.5$ or	0/1
4	High Temperature Storage	TEMP:100°C	1000 HRS	76 PCS	Vf≧U or Vf≦L	0/1
5	Low Temperature Storage	TEMP:-40°C	1000 HRS	76 PCS	VI=L	0/1
6	DC Operating Life	TEMP:25°C IF=20mA	1000 HRS	76 PCS		0/1
7	High Temperature / High Humidity	85°C/85%RH	1000 HRS	76 PCS		0/1

Note: Ivt: To test Iv value of the chip before the reliability test.

Iv: The test value of the chip that has completed the reliability test

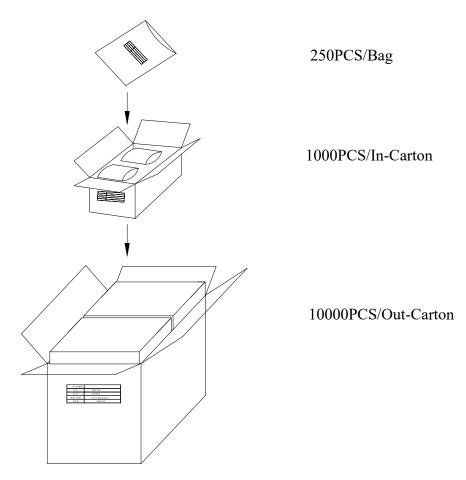
U: Upper Specification Limit


L: Lower Specification Limit

Official Product	HV-32H307B/260/2SYG-U1930	Customer Part No.		Data Sheet No.	
	*******	*******		HV-32H307B/260/2SYG-U1930	
Specifications are subject to change without notice. Data and drawings herein are copyrighted.		Aug.17. 2021	Version of 1.0	Page 10/12	



Packing Specification:





Official Product	HV-32H307B/260/2SYG-U1930	Customer Part No.		Data Sheet No.	
	*******	*****		HV-32H307B/260/2SYG-U1930	
Specifications are subject to change without notice. Data and drawings herein are copyrighted.		Aug.17. 2021	Version of 1.0	Page 11/12	



Revision History

1.0	08-17-2021

Official Product	HV-32H307B/260/2SYG-U1930	Customer Part No.		Data Sheet No.	
	*******	*****		HV-32H307B/260/2SYG-U1930	
Specifications are subject to change without notice. Data and drawings herein are copyrighted.		Aug.17. 2021	Version of 1.0	Page 12/12	