BWDM Series



A full series of common mode choke is designed for excellent noise attenuation with compact sizing for use in wide range of applications. Both standard series and custom designs are available.

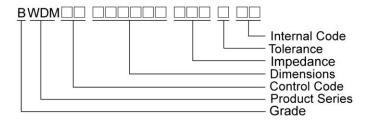
Features

- RoHS Compliant
- Miniature SMD type common mode filter for fully automated assembly
 IEEE 1394 line for personal computers, DVC, STB
- High Inductance at high frequency effects excellent noise suppression performance
- Excellent solderability

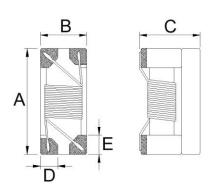
Applications

- USB line for personal computers and peripheral
- LVDS, panel line for liquid display panels, graph card etc

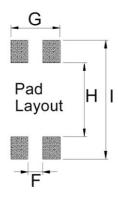
Product Identification



Shape and Dimensions



Recommended Pattern



Dimensions in mm

TYPE	Α	В	С	D	E	F	G	Н	ı
BWDM00341620	3.4±0.2	1.6±0.2	2.0±0.2	0.6	0.6	0.5	1.7	2.3	3.7





SMD Common Mode Choke - BWDM Series

Electrical Characteristics

Part Number	Inductance (uH) Min	Test Frequency (kHz)	RDC (Ω) Max	Irms (mA) Max	Rated Voltage (Vdc)	Withstanding Voltage (Vdc)	Insulation Resistance (M Ω) Min
BWDM00341620400X00	40	100	1.5	300	50	125	10
BWDM00341620600X00	60	100	1.7	200	50	125	10
BWDM00341620101X00	105	100	3.0	120	50	125	10

- Operating temperature range 40°C ~ 105°C(Including self temperature rise)
- Irms for a 20[°]C temperature rise from 25[°]C ambient.
- Measure Equipment :

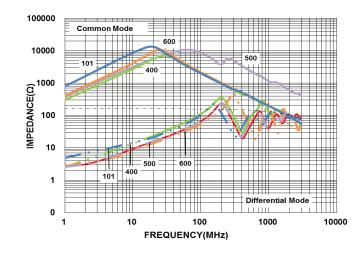
L: Agilent HP4286A / HP4287A / AgilentE4991A

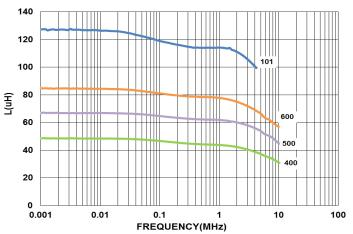
RDC: Chroma 16502 (Single Wire Test Value)

Irms: HP4284A+HP42841A/HP4285A+HP42841A

Insulation Resistance : Agilent HP4339B

Test Instruments:





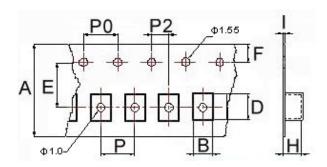




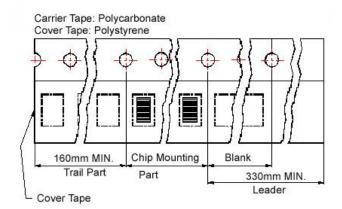
SMD Common Mode Choke - BWDM Series

Packaging Specifications

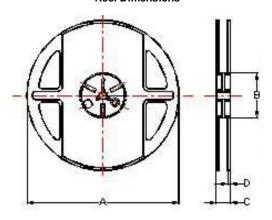
Tape Dimensions



Tape Material



Reel Dimensions



Dimensions in mm

TYPE	Tape Dimensions									Reel Dimensions				Quantity	
	Α	В	D	E	F	н	- 1	Р	P0	P2	Α	В	С	D	PCS / Reel
BWDM00341620	8	1.76	3.47	3.5	1.75	2.05	0.22	4	4	2	178	60	12	1.5	2000



