NOTES:

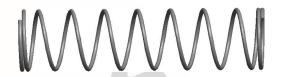
Material : Hard Drawn
 Finish : Glod Irridite

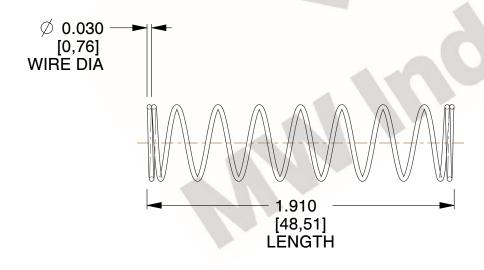
3. Ends: Closed

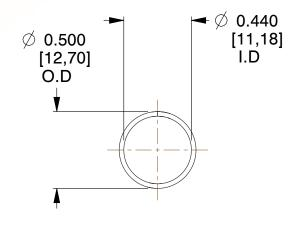
4. Total Coils: 10.000

Sugg. Max. Deflection: 0.390 (in)
 Sugg. Max. Load: 2.300 (lbs)

7. All Drawing Dimensions are in Inches [mm]









This file and any associated information and specifications are provided for reference and evaluation purposes only, and is subject to change without notice. MW Industries makes no representations, warranties or guarantees as to the appropriateness, accuracy, completeness, or suitability for any purpose, of the file, information or specifications. You are solely responsible for the use of the file, information or specifications.

This drawing is the property of MW Industries. It contains confidential, proprietary information that is MW Industries property. Do not disclose to or duplicate for others except as authorized by MW Industries.

1.600

SCALE

11772

COMPONENT

COMPRESSION SPRINGS

UNIT
INCH [mm]
SHEET

SPRINGS

1 of 1