


Surface Mounted Reflectors (SMR) 12mm x 7.5mm STARBOARD Family Datasheet Rev 1.0 – 12/31/20

CoreLED P/N 11003-STAR-E17 (Square)

- 5H x 5V Square
 - Nichia E17

Product Description:



The SMR product family is a series of vacuum metallized high temperature polymer mini-reflectors that attach directly to a standard Starboard Circuit Board. These components achieve high light collection efficiency, a variety of engineered beam patterns, and are supplied for high volume electronics assembly.

Key Features:

- Optical reflector mounted on starboard for easy assembly
- Supplied on 20mm Starboard
- o Increased control of light output
- \circ Precision alignment (within ±0.1mm)
- Family of optical beam patterns
- o Manufactured without the need for additional components to attach the optics
- o Provided on starboard for evaluation and testing



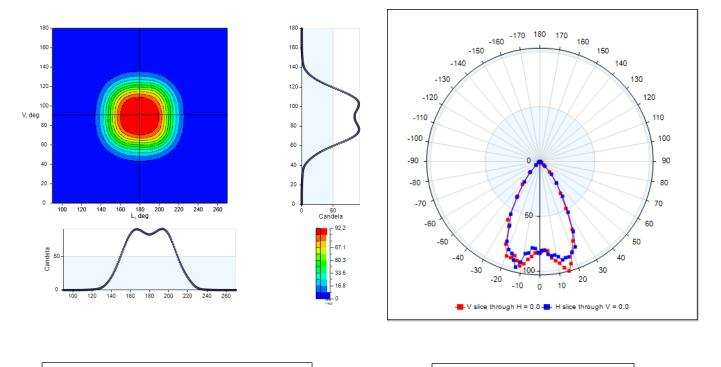
Surface Mounted Reflectors (SMR)

12mm x 7.5mm STARBOARD Family Datasheet Rev 1.0 – 12/31/20

Emitted Pattern Profile

Nichia E17 (Measured)

IES NEMA Type	5H x 5V
Maximum Candela	104
Maximum Candela Angle	5.0H -13.0V
Horizontal Beam Angle (50%)	55.9
Vertical Beam Angle (50%)	58.8
Horizontal Field Angle (10%)	85.6
Vertical Field Angle (10%)	89.4
Total Rated Lamp Lumens	100
Total Efficiency	79%



FLOOD/CANDELA VERSUS ANGLE

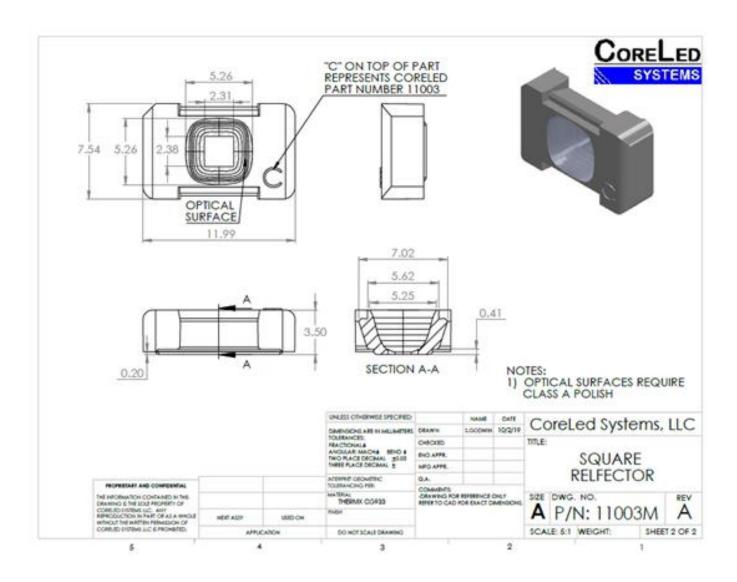
56 DEGREE FWHM

IES files and Raytrace models are available upon request from CoreLed Engineering.



Surface Mounted Reflectors (SMR) 12mm x 7.5mm STARBOARD Family Datasheet Rev 1.0 – 12/31/20

Mechanical Profile: Reflector



CAD files available upon request from CoreLed Engineering



Surface Mounted Reflectors (SMR)

12mm x 7.5mm STARBOARD Family Datasheet Rev 1.0 – 12/31/20

LED Information



NCSWE17AT

- Pb-free Reflow Soldering Application
- RoHS Compliant

SPECIFICATIONS

(1) Absolute Maximum Ratings

Item	Symbol	Absolute Maximum Rating	Unit
Forward Current	I _F	700	mA
Pulse Forward Current	Ipp	1000	mA
Reverse Voltage	VR	5	v
Power Dissipation	Pp	2.31	W
Operating Temperature	Toor	-40~100	°C
Storage Temperature	Tstg	-40~100	°C
Junction Temperature	Ti	135	°C

* Absolute Maximum Ratings at T_c=25°C.

* $I_{\mu\nu}$ conditions with pulse width \leq 10ms and duty cycle \leq 10%.

(2) Initial Electrical/Optical Characteristics

Item		Symbol	Condition	Тур	Max	Unit
Forward Voltage		Vr	I _F =350mA	3.0	-	v
Reverse Current		IR	$V_R = 5V$	-	-	μA
R70	Luminous Flux	Φv	I _F =350mA	158	-	Im
	Color Rendering Index	Ra	I _F =350mA	72	-	-
R8000	Luminous Flux	Φ,	I _F =350mA	148	-	Im
	Color Rendering Index	Ra	I _F =350mA	82	-	-
R9050	Luminous Flux	Φv	I _F =350mA	125	-	lm
	Color Rendering Index	Ra	I _F =350mA	92	-	-
R9080	Luminous Flux	Φv	I _F =350mA	118	-	lm
	Color Rendering Index	Ra	I _F =350mA	92	-	-
Chromaticity Coordinate	х	-	I _F =350mA	0.3447	-	-
	y	-	I _F =350mA	0.3553	-	-
Thermal Resistance		Reac	-	0.5	1.0	°C/W

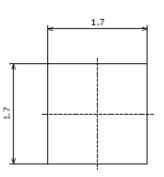
* Characteristics at Tc=25°C.

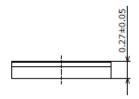
* Luminous Flux value as per CIE 127:2007 standard.

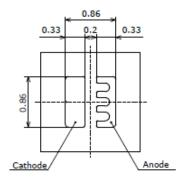
* Chromaticity Coordinates as per CIE 1931 Chromaticity Chart.

* The thermal resistance value (R_{80C}) is used to perform logical analysis (e.g. computer-based thermal analysis simulation) and represents a thermal resistance between the die to the T_c measurement point (PCB used: Aluminum PCB t=1.5mm, Insulating layer t=0.12mm).

* For more details on thermal resistance, see CAUTIONS, (6) Thermal Management.







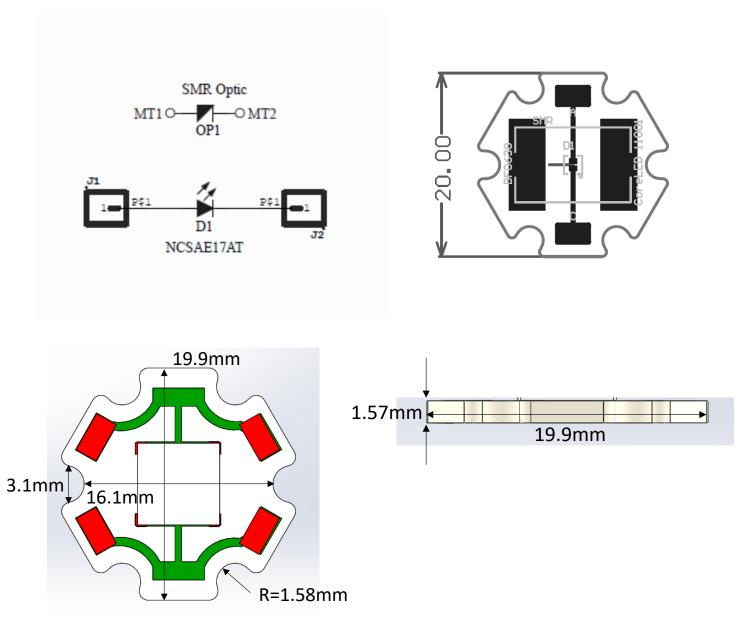




Surface Mounted Reflectors (SMR)

12mm x 7.5mm STARBOARD Family Datasheet Rev 1.0 - 12/31/20

Starboard Schematic





Surface Mounted Reflectors (SMR) 12mm x 7.5mm STARBOARD Family Datasheet Rev 1.0 – 12/31/20

Electrical:

From LED Data sheet: recommended operation is Typical 3.0V at 350mA (1 Watt to provide 150 lumens).

Thermal:

Recommended attachment to heat sink to dissipate 1W (3.0V at 350mA). LED is rated higher and can be run up to 700mA with appropriate heatsinking provided.

Packaging:

Individually packaged in static controlled bag.