Technical Data Sheet



SP5T Ramses SMA2.9 40GHz Normally open 28Vdc Positive common Pins Terminals

PAGE 1/2 ISSUE 09-04-19 SERIE : SPnT PART NUMBER : R573803510

RF CHARACTERISTICS

Number of ways : 5

Frequency range : 0 - 40 GHz Impedance : 50 Ohms

Frequency (GHz)	DC - 6	6 - 12.4	12.4 - 18	18 - 26.5	26.5 - 40
VSWR max	1.30	1.40	1.50	1.70	2.20
Insertion loss max	0.20 dB	0.40 dB	0.50 dB	0.70 dB	1.10 dB
Isolation min	70 dB	60 dB	60 dB	55 dB	50 dB
Average power (*)	40 W	30 W	25 W	15 W	5 W

ELECTRICAL CHARACTERISTICS

Actuator : NORMALLY OPEN

Nominal current ** : 102 mA

Actuator voltage (Vcc) : 28V (24 to 30V) / POSITIVE COMMON Terminals : solder pins (250°C max. / 30 sec.)

MECHANICAL CHARACTERISTICS

Connectors : SMA 2.9 female per MIL-C 39012
Life : 2 million cycles per position

Switching Time*** : <15 ms

Construction : Splashproof

Weight : <180 g

ENVIRONMENTAL CHARACTERISTICS

Operating temperature range : -40°C to +85°C Storage temperature range : -55°C to +85°C

(* Average power at 25°C per RF Path)

(** At 25° C ±10%)

(*** Nominal voltage; 25° C)



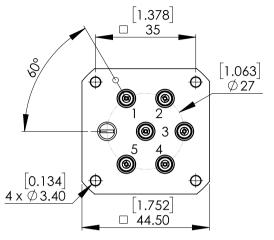
Technical Data Sheet



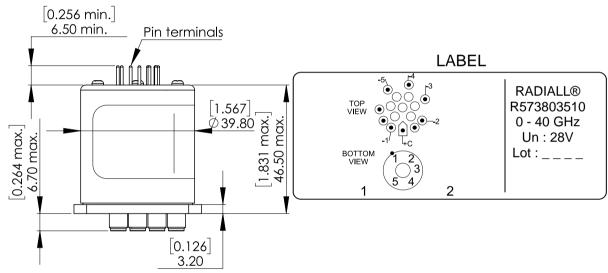
SP5T Ramses SMA2.9 40GHz Normally open 28Vdc Positive common Pins Terminals

PAGE 2/2 ISSUE 09-04-19 SERIE : SPnT PART NUMBER : R573803510

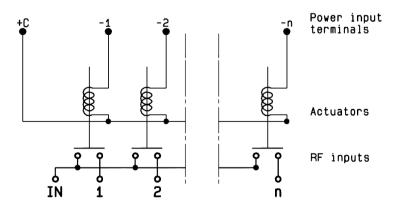
DRAWING



Voltage	RF Continuity		
+C -1	$IN \leftrightarrow 1$		
+C -2	$IN \leftrightarrow 2$		
+C -3	$IN \leftrightarrow 3$		
+C -4	$IN \leftrightarrow 4$		
+C -5	IN ↔ 5		



SCHEMATIC DIAGRAM



General tolerances: ±0,5 mm [0,02 in]

This document contains proprietary information and such information shall not be disclosed to any third party for any purpose whatsoever or used for manufacturing purposes without prior written agreement from Radiall. The data defined in this document are given as an indication, in the effort to improve our products; we reserve the right to make any changes judged necessary.