

Features

- · Load Switch for Portable Devices
- DC/DC Converter
- · Epoxy Meets UL 94 V-0 Flammability Rating
- · Moisture Sensitivity Level 1
- Halogen Free. "Green" Device (Note 1)
- Lead Free Finish/RoHS Compliant ("P" Suffix Designates RoHS Compliant. See Ordering Information)

P-Channel MOSFET

DFN3030-8

Maximum Ratings

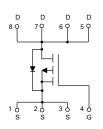
- Operating Junction Temperature Range: -55°C to +150°C
- Storage Temperature: -55°C to +150°C
- Thermal Resistance: 2.4°C/W Junction to Case

Parameter	Symbol	Rating	Unit
Drain -source Voltage	V _{DS}	-20	٧
Gate -Source Voltage	V _{GS}	±8	V
Continuous Drain Current	I _D	-18	Α
Continuous Source-Drain Diode Current	Is	-18	Α
Total Power Dissipation	P _D	52	W

Note: 1. Halogen free "Green" products are defined as those which contain <900ppm bromine, <900ppm chlorine (<1500ppm total Br + Cl) and <1000ppm antimony compounds.

A W ppm bromine, ompounds.

Internal Structure and Marking Code





	DIMENSIONS					
DIM	INCHES		MM		NOTE	
DIIVI	MIN	MAX	MIN	MAX	NOTE	
Α	0.028	0.031	0.70	0.80		
A1	0.0008		0.02		TYP.	
b	0.010	0.014	0.25	0.35		
С	0.007	0.012	0.18	0.30		
D	0.116	0.121	2.95	3.07		
Е	0.116	0.121	2.95	3.07		
D1	0.091	0.098	2.30	2.50		
E1	0.063	0.071	1.60	1.80		
L	0.012	0.020	0.30	0.50		
е	0.026		0.65		TYP.	



ELECTRICAL CHARACTERISTICS (Ta=25°C unless otherwise specified)

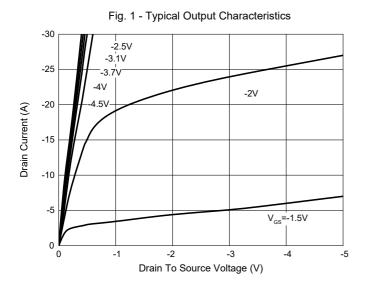
Parameter	Symbol	Test Conditions	Min	Тур	Max	Unit	
Static Characteristics							
Drain-Source Breakdown Voltage	V _{(BR)DSS}	V _{GS} =0V, I _D =-250μA	-20			V	
Gate-Threshold Voltage	V _{GS(th)}	V _{DS} =V _{GS} , I _D =-250μA	-0.55		-0.9	V	
Gate-Body Leakage Current	I _{GSS}	V_{GS} =±8V, V_{DS} =0V			±100	nA	
Zero Gate Voltage Drain Current	I _{DSS}	V _{DS} =-20V, V _{GS} =0V			-1	μΑ	
	R _{DS(on)}	V _{GS} =-4.5V, I _D =-4.2A		7.0	8.5		
Drain-Source On-Resistance ^(Note 2)		V _{GS} =-2.5V, I _D =-3.2A		8.0	11	mΩ	
		V _{GS} =-1.8V, I _D =-2.2A		10	14		
Forward Tranconductance ^(Note 2)	g FS	V _{DS} =-5V, I _D =-4.1A	6			S	
Dynamic Characteristics(Note 3)						
Input Capacitance	C _{iss}			1255		pF	
Output Capacitance	C _{oss}	V _{DS} =-10V,V _{GS} =0V, f=1MHz		220			
Reverse Transfer Capacitance	C _{rss}			190			
Total Gate Charge	Qg			29			
Gate-Source Chage	Q_{gs}	V _{DS} =-10V,V _{GS} =-10V,I _D =-8A		5.2		nC	
Gage-Drain Charge	Q_{gd}			6.3			
Gate Resistance	R _g	f=1MHz		3.6		Ω	
Turn-On Delay Time	t _{d(on)}			230			
Turn-On Rise Time	t _r	V_{DD} =-4V, V_{GEN} =-4.5V, R_L =1.2 Ω , I_D =-3.3A, R_G =1 Ω		800		ns	
Turn-Off Delay Time	t _{d(off)}			3000			
Turn-Off Fall Time	t _f			2000			
Drain-Source Body Diode Cha	racteristi	cs					
Continuous Source-Drain Diode Current	I _S	T _C =25°C			-18	А	
Body Diode Voltage	V _{SD}	I _F =-8.2A		-0.8	-1.2	V	

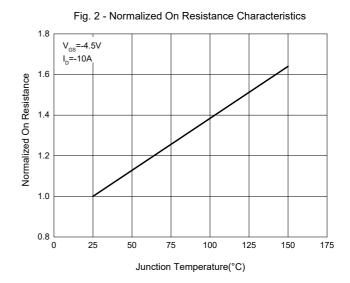
Note:

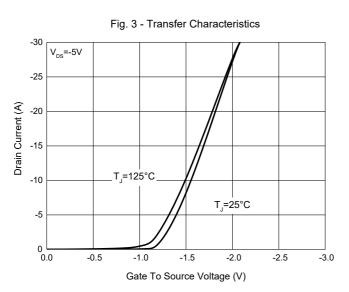
^{2.} Pulse Test: Pulse Width≤300µs,Duty Cycle≤2%. 3.Guaranteed by Design,Not Subject to Production Testing.

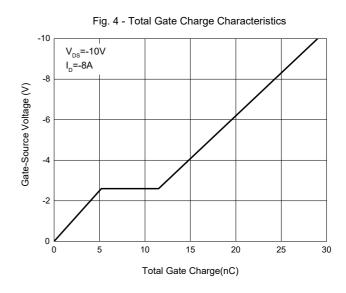


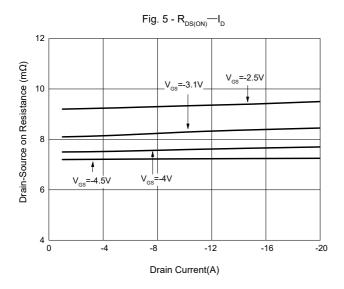
Curve Characteristics

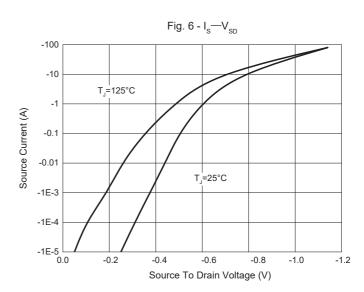














Ordering Information

Device	Packing
Part Number-TP	Tape&Reel:3Kpcs/Reel

IMPORTANT NOTICE

Micro Commercial Components Corp. reserves the right to make changes without further notice to any product herein to make corrections, modifications, enhancements, improvements, or other changes. **Micro Commercial Components Corp**. does not assume any liability arising out of the application or use of any product described herein; neither does it convey any license under its patent rights, nor the rights of others. The user of products in such applications shall assume all risks of such use and will agree to hold **Micro Commercial Components Corp**, and all the companies whose products are represented on our website, harmless against all damages. **Micro Commercial Components Corp**, products are sold subject to the general terms and conditions of commercial sale, as published at

https://www.mccsemi.com/Home/TermsAndConditions.

LIFE SUPPORT

MCC's products are not authorized for use as critical components in life support devices or systems without the express written approval of Micro Commercial Components Corporation.

CUSTOMER AWARENESS

Counterfeiting of semiconductor parts is a growing problem in the industry. Micro Commercial Components (MCC) is taking strong measures to protect ourselves and our customers from the proliferation of counterfeit parts. MCC strongly encourages customers to purchase MCC parts either directly from MCC or from Authorized MCC Distributors who are listed by country on our web page cited below. Products customers buy either from MCC directly or from Authorized MCC Distributors are genuine parts, have full traceability, meet MCC's quality standards for handling and storage. MCC will not provide any warranty coverage or other assistance for parts bought from Unauthorized Sources. MCC is committed to combat this global problem and encourage our customers to do their part in stopping this practice by buying direct or from authorized distributors.