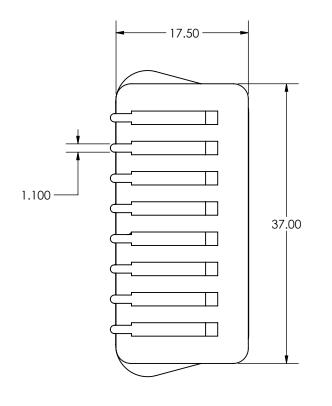
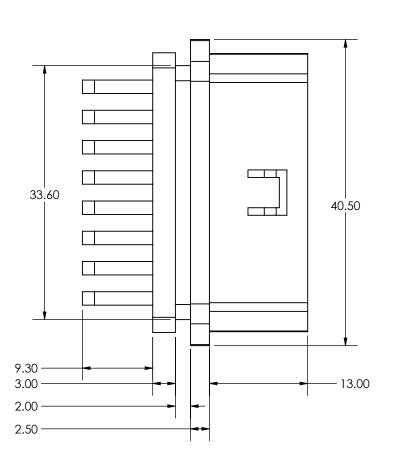
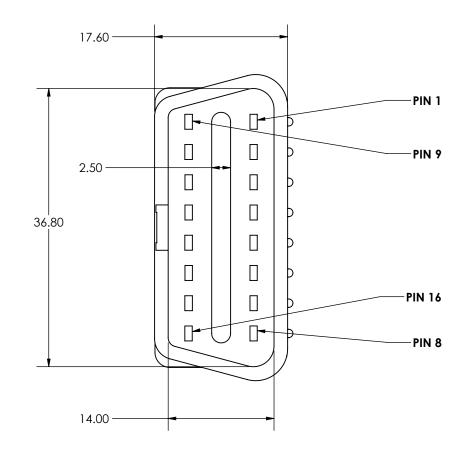
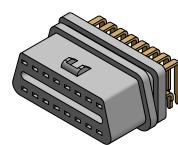
	REVISIONS				
REV.	DESCRIPTION				
Α	INITIAL RELEASE - 6/1/2020				







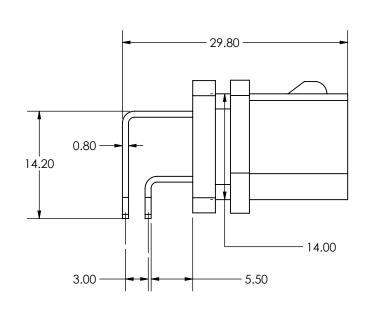


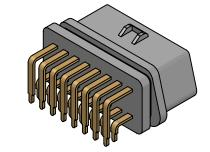
Electrical:

- 1. Contact Resistance: 3 Ohm MAX 2. Insulation Resistance: 100MOhm Min
- 3. Rated Voltage: 30V MAX4. Rated Current: 13 Amps
- 5. Ambient Temperature Range: -25C to +85C

Mechanical:

- Housing material: PA66 plus fiber 15%, Color: Black
 Terminals Copper, Gold plating 1µm





ROPRIETARY AND CONFIDENTIAL IIS DRAWING OR MATERIAL IS SUBMITTED YOU WITH CONFIDENCE THAT IT WILL BE SED ONLY FOR YOUR INFORMATION ON PULCATION ENGINEERING STUDIES AND IALL NEVER BE USED IN ANY MANNER TRIMENTAL TO OUR INTEREST.	DIMENSIONS ARE IN MILLIMETERS UNLESS NOTED. TOLERANCES: ANGULAR: ± 1 ° X ± 1 X.X ± 0.3 X.XX ± 0.10	DESCRIF	MACCHINA LLC P.O. BOX 18701 MINNEAPOLIS, MN 55418 www.macchina.cc				
HIRD ANGLE	MATERIAL:	FEMALE OBD2 RIGHT ANGLE					
ROJECTION	FINISH:	SIZE DWG. NO.				RE	
OO NOT SCALE DRAWING	DESIGNER:	В	B CCBDF20				
O NOT SCALE DRAWING	DRAWING DATE:	SCALE:	2:1	WEIGHT:	SHEET 1	OF	