

Cascade Series Thermoelectric Cooler Assembly

The AAC-050-24-22 is a thermoelectric cooler assembly that offers dependable, compact performance by cooling objects via convection or conduction. Heat is absorbed and dissipated thru high density heat exchangers equipped with air ducted shrouds and brand name fans. The heat pumping action is created by thermoelectric modules that are custom designed multistage cascades to achieve a high temperature differential. Custom configurations are available, however MOQ applies. This product can produce up to 40% more cooling capacity at cold temperatures, surpassing standard product offerings with similar form factors.



Features

• High heat pumping capacity at cold temperatures

3.3

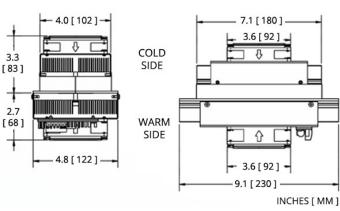
27

- Precise temperature control
- Reliable solid-state operation
- Compact design

Applications

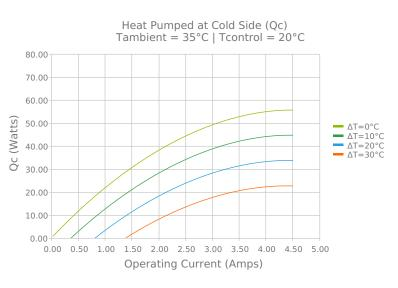
- Thermoelectric Cooling for CMOS Sensors
- Heads-Up Displays, Imaging Sensors



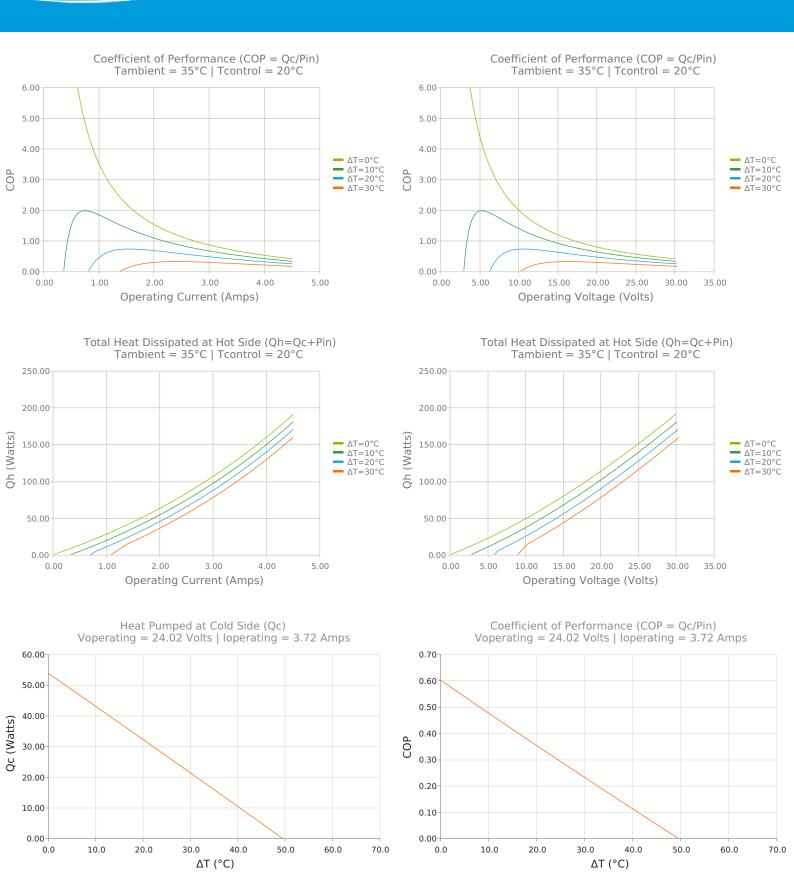


CE ROHS

ELECTRICAL AND THERMAL PERFORMANCE



Heat Pumped at Cold Side (Qc) Tambient = 35°C | Tcontrol = 20°C 80.00 70.00 60.00 (Watts) 50.00 ∆T=0°C ΔT=10°C $\Delta T = 20^{\circ}C$ 40.00 $\Delta T = 30^{\circ}C$ ö 30.00 20.00 10.00 0.00 0.00 5 00 10.00 15.00 20.00 25.00 30.00 35.00 Operating Voltage (Volts)

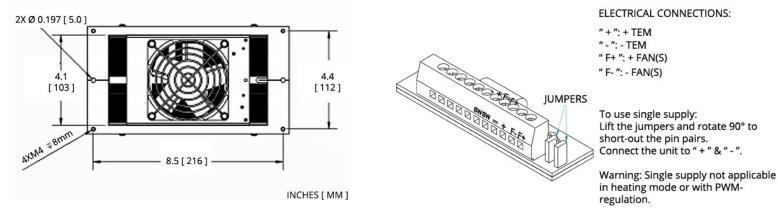


SPECIFICATIONS

Heat Transfer Mechanism, Cold Side	Air - Forced Convection
Heat Transfer Mechanism, Hot Side	Air - Forced Convection
Operating Temperature Range	-10°C to 47°C
Supply Voltage	24.0 VDC nominal / 30.0 VDC maximum
Current Draw	4.7 A running / 5.6 A startup
Power Supply	113.0 Watts
Performance Tolerance	10%
Hi-Pot Testing	No Testing
Fan MTBF	50,000 hours
Over-Temp Thermostat (Hot and Cold Side Heat Sink)	75°C \pm 5°C (hot side heat sink)
Weight	2.70 kg
Panel Mounting	Through

MOUNTING HOLE LOCATION

WIRING SCHEMATIC



NOTES

¹ For indoor use only
² Units are generally maintenance free, however occasionally it is recommended to clean the heat sinks and fans of debris. This is best
done with compressed air.

Any information furnished by Laird and its agents, whether in specifications, data sheets, product catalogues or otherwise, is believed to be (but is not warranted as being) accurate and reliable, is provided for information only and does not form part of any contract with Laird. All specifications are subject to change without notice. Laird assumes no responsibility and disclaims all liability for losses or damages resulting from use of or reliance on this information. All Laird products are sold subject to the Laird Terms and Conditions of sale (including Laird's limited warranty) in effect from time to time, a copy of which will be furnished upon request.

© Copyright 2019-2022 Laird Thermal Systems, Inc. All rights reserved. Laird [™], the Laird Ring Logo, and Laird Thermal Systems[™] are trademarks or registered trademarks of Laird Limited or its subsidiaries.

Revision: 00 Date: 06-01-2022

Print Date: 06-15-2022