Input Voltage: 120-277V, 50.60Hz • Surge Rating 3Kv

ACE-X10-55-190









EMERGENCY POWER: Battery Type/Model No.: LiFePO4 6.4VDC with 3200mAh

Output Power Max	Input Power	Input Current Max	Operating Duration Min.	Battery Charge Time Max.	Output Voltage	Output Current	Battery Voltage	IP Rating	Battery Charge Current	Battery Type	
10W	4W	60mA	90min.	24Hrs	15-55V	I90mA	6.4V	30	185mA	LiFePO4	

DC Inverter



Description:

This AC Electronics UL Listed Emergency Backup Driver allows a single fixture to be used for both regular and emergency (loss of power) operations. If power fails, this emergency driver switches to "Emergency Mode". It will then operate the LED modules for 90 minutes at an output voltage in the range of 15-55 V. It can be used in conjunction with switched and

Product Features:

- At least 90 minute operation in emergency mode
- Wide range input voltage range 120-277VAC
- Test switch and AC Power-On LED indicator for self-dignostic test
- Operating Temperature Range 0°C Through 55°C
- Up to 87% Efficiency
- Surge Protection 3kV
- Open/Short/Over-Voltage/Over Temperature protection

SAFETY:

- UL and cUL Listed as an LED emergency driver (UL 924)
- UL/cUL Class 2
- UL Classified Field or Factory Installation
- Two-wire universal AC Input
- Self-sensing output voltage adjusts to various LED loads
- · Includes battery status indicator
- Long life high temperature LiFePO4 battery
- Maximum Case Temperature 66°C @ 3-Year warranty
- Warranty: 5 years based on a max. case temp. of ≤60°C*
- AC Driver maximum output current = 5.0 Amps @ 55 VDC

Battery



unswitched fixture applications.

During Emergency operation, this driver will drive any LED module that is designed to accept a constant current input of 190mA and has an input voltage in the range of 15-55 VDC.

Product Benefits:

- Title 24 compatible
- Maintains constant emergency light levels.
 No power/light degradation throughout the 90-minute runtime.
- · Can be used with existing or new fixtures.
- LiFePO4 batteries have a life span up to 10 times longer than that of traditional lead acid batteries. They also operate with much lower resistance and consequently recharge at a faster rate.
- CEC Title 20 Compliant

Applications:

- New and existing fixtures
- Emergency back-up installations
- Emergency only fixtures
- With constant current Class 2 LED driver

5-Year USA-Backed Warranty*
See complete AC Warranty information for details



CE-X10-55-190

Input Voltage: 120-277V, 50.60Hz • Surge Rating 3Kv

BC

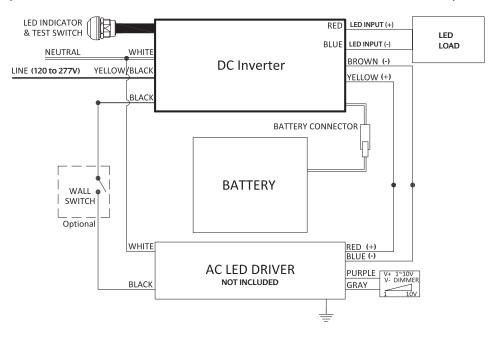




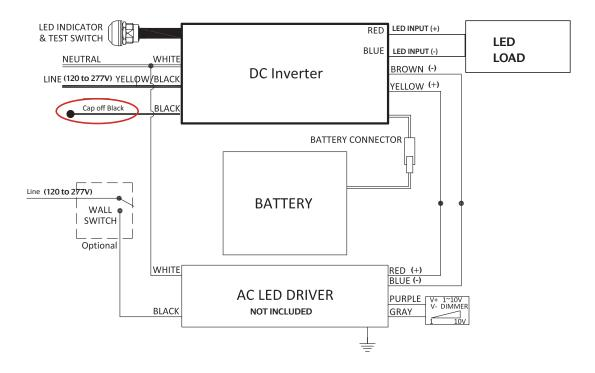
WIRING:

Recommended

(USE IF AN EXTERNAL SWITCHED LINE IS NOT AVAILABLE)



Alternate (USE IF AN EXTERNAL SWITCHED LINE IS AVAILABLE)





Input Voltage: 120-277V, 50.60Hz • Surge Rating 3Kv

BC

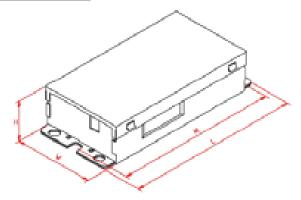




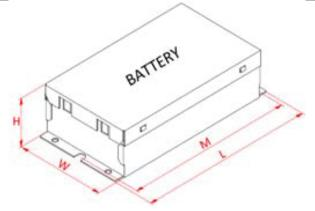


ACE-X10-55-190





Lead Leng	ad Lengths							
Black	5.9"	Blue	5.9"	Brown	5.9"			
White	5.9"	Red	5.9"	Test Switch/	7.08"/			
Yellow/Black	5.9"	Yellow	5.9"	LED Indicator	23.62"			
Battery Box Connector Wire/Emergency Connector Wire 3.5"/12.6					3.5"/12.6"			



Dimensions - DC Inverter					
Length	5.23"	Height	1.18"		
Width	2.48"	Mounting Length	4.84"		

Dimens	Dimensions - Battery					
Length	3.35"	Height	1.38"			
Width	2.44"	Mounting Length	3.07"			

INSTALLATION:

This emergency backup driver may be used with either a switched or unswitched fixture. If a switched fixture is used, an unswitched hot lead must be connected to this emergency backup driver to allow its battery to charge when AC power is available. The emergency backup driver must be fed from the same branch circuit as the AC powered driver (if used). This emergency backup driver should NOT be installed with fixtures where the ambient tem-

perature may fall below 0 °C (32°F).

- Maximum remote mounting distance to LEDs is 18 feet.
- The emergency backup driver case should be grounded.
- 18 AWG 600V/105°C tinned stranded copper lead-wires required for installation.
- The emergency backup driver shall be installed inside an electrical enclosure.

*AC Electronics/AC LED Power Designs warrants to the purchaser that each LED Driver will be free from defects in material or workmanship for a period of 5 years when operated at max case temp of up to <60°C when properly installed and under normal conditions of use.

See <u>aceleds.com</u> for complete warranty policy.

EMERGENCY BACK-UP LED Driver - Constant Current

Input Voltage: 120-277V, 50.60Hz • Surge Rating 3Kv







ACE-X10-55-190

