

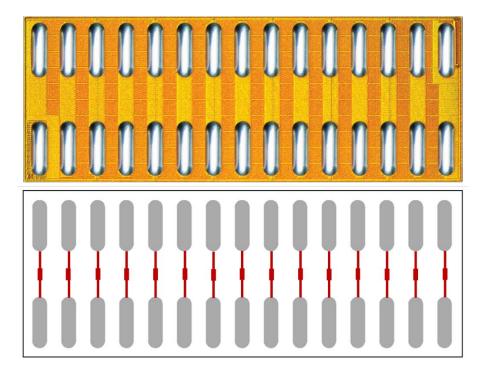
# EPCDESIGNTOOL\_XL-DC Mechanical Die for Daisy Chain Testing

EPCDESIGNTOOL\_XL-DC are sized equivalent to EPC family of devices <u>EPC2020</u>, <u>EPC2021</u>, <u>EPC2022</u>, <u>EPC2023</u>, <u>EPC2024</u> with die size 6.1 mm x 2.3 mm.

Daisy chain test devices are suitable for a wide variety of process-related testing, such as life cycle testing, drop testing, thermal testing, and optimizing the assembly process.

Daisy-chained packages are wired to provide a continuous path through the package for easy testing as shown in Figure 1 below.

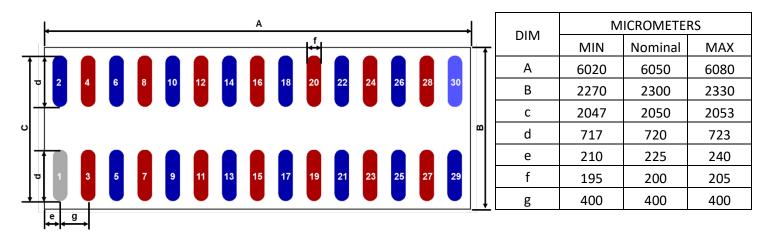
## Figure 1: Daisy Chain Connections for EPCDESIGNTOOL\_XL-DC





# EPCDESIGNTOOL\_XL-DC Mechanical Die for Daisy Chain Testing

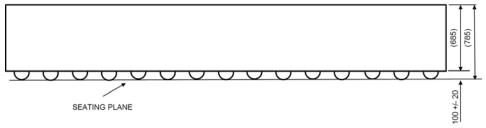
Figure 2: Die Outline (Solder Bar View)



Pads 1 is Gate;

Pads 2, 5, 6, 9, 10, 13, 14, 17, 18, 21, 22, 25, 26, 29 are Source Pads 3, 4, 7, 8, 11, 12, 15, 16, 19, 20, 23, 24, 27, 28 are Drain Pad 30 is Substrate

Figure 3: Side View

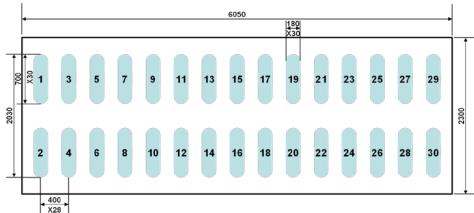




## EPCDESIGNTOOL\_XL-DC Mechanical Die for Daisy Chain Testing

### Figure 4: Recommended Land Pattern (units in µm)

When a daisy-chained package is assembled on the PCB, a complete circuit is formed, which allows continuity testing. The circuit includes the solder balls, the metal pattern on the die, the bond wires, and the PCB traces.



Land pattern is solder mask defined Solder mask opening is 180 µm It is recommended to have on-Cu trace PCB vias

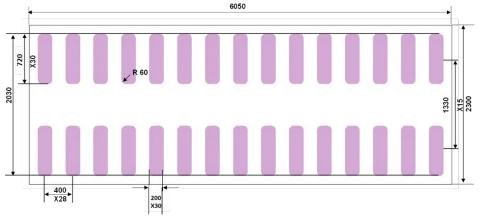
#### Pads 1 is Gate;

Pads 2, 5, 6, 9, 10, 13, 14, 17, 18, 21, 22, 25, 26, 29 are Source Pads 3, 4, 7, 8, 11, 12, 15, 16, 19, 20, 23, 24, 27, 28 are Drain Pad 30 is Substrate

### Figure 5: Recommended Stencil Pattern (units in µm)

Intended for use with SAC305 Type 3 solder.

Recommended stencil should be 4mil (100 µm) thick, must be laser cut, openings per drawing. Additional assembly resources available at <u>epc-co.com/epc/DesignSupport/AssemblyResources.aspx</u>



Efficient Power Conversion Corporation (EPC) reserves the right to make changes without further notice to any products herein. EPC does not assume any liability arising out of the application or use of any product or circuit described herein; neither does it convey any license under its patent rights, nor the rights of other.

eGaN<sup>\*</sup> is a registered trademark of Efficient Power Conversion Corporation. EPC Patent Listing: <u>epc-co.com/epc/AboutEPC/Patents.aspx</u>

Revised December, 2017