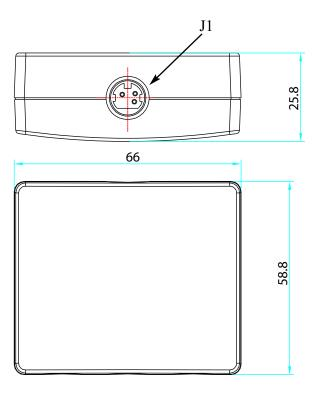
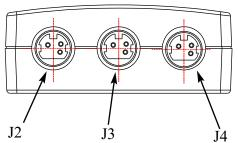
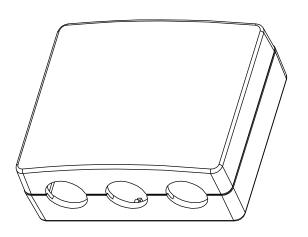
PROPRIETARY INFORMATION:	REVISION			
PROPRIETARY OF GLOBTEK, INC. ANY REPRODUCTION, DISCLOSURE OR		DESCRIPTION	DATE	APPROVED
USE OF THIS DRAWING, IN WHOLE OR IN PART, IS HEREBY PROHIBITED EXCEPT AS SPECIFIED IN WRITING BY GLOBTEK, INC.	A	INITIAL RELEASE, RFS.6937, DMR	08/24/05	DMR
	В	UPDATE HOUSING DIMENSIONS TO 58.8*66*25.8mm, RFS.27771	02/23/23	MK

# 1. Mechanical specifications of Junction Block Housing:

High Impact Plastic, 94VO Polycarbonate, Non-Vented Color Black







# **PINOUT**

INPUT	OUTPUT				
J1	J2	J3	J4		
PIN 1	PIN 1	PIN 1	PIN 1		
PIN 2	PIN 2	PIN 2	PIN 2		
PIN 3	PIN 3	PIN 3	PIN 3		
SHELL	SHELL	SHELL	SHELL		

Foot Note: Globtek Inc. will not be liable for the	DASH NO.	PART NO	REV.		DESCRIPTION			NOTES
safety and performance of these power sup- plies if unauthorized access and repair occurs. End user should consult applicable	TABULATION BLOCK							
UL, CSA or EN standards for proper instal- lation instructions			TOLE: DECIMAL .xx +/- 0.1		G Glo	bTek <sup>®</sup> , Inc.	186 Veterans Dr. North	
Limitation of Use: Globtek product are not authorized for use			.xxx +/00	)5	ww	w.globtek.com	Tel. 201-784-1000 Fax	201./84.0111
as mission critical components in life sun-	INIT.BY: DMR	DATE: 08/24/05	MILLIMETE .xx +/- 0.3 .xxx +/01		DWG TITLE:	JUNCTION BLOCK		
approval from the CEO of Globtek Inc.	DRAWN: NF	DATE: 08/24/05	FSCN No G, Y	o.: SIZE A	MODEL NO:	N/A		REV. B
Contents of this document are subject to change without prior notice	APRVD : DMR	DATE: 08/24/05	SCALE	: NONE	PART NO:	1KPP-3KPP		SHEET 1 OF 3

#### PROPRIETARY INFORMATION:

PROPRIETARY OF GLOBTEK, INC. ANY REPRODUCTION, DISCLOSURE OR USE OF THIS DRAWING, IN WHOLE OR IN PART, IS HEREBY PROHIBITED EXCEPT AS SPECIFIED IN WRITING BY GLOBTEK, INC.

### 2. INPUT AND OUTPUT CONNECTOR:

**KPJ-3S or EQUIVALENT** 

# 2.1. Electrical Specifications of each connector:

Contact ratings: Pins 1 and 2 of all connectors 7.5A max @ 20VDC

Pin 3 of all connectors 1.0A max @ 20VDC

Insulation Resistance: 50 Megaohms min. at 250VDC

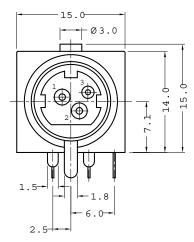
Dielectric Strength: 250VAC rms for 1 minute

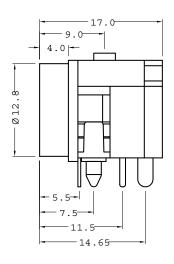
Contact Resistance: 50 milliohms max.

## 2.2. Material and Finish of each connector:

Inner Shield: Copper alloy, Tin plated

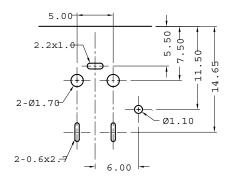
Contacts: Pins 1 and 2 Brass, tin plated Pin 3 Phosphor bronze, tin plated





Recommended PCB Layout (Bottom View)

# 2.10 0.30 0.32 0.80 SCALE 5x



GlobTek, Inc.	186 Veterans Dr. Northval Tel. 201-784-1000 Fax 20	
DWG TITLE: JUNCTION BLOCK		
MODEL NO: N/A		REV. B
PART NO: <b>1KPP-3KPP</b>		SHEET 2 OF 3

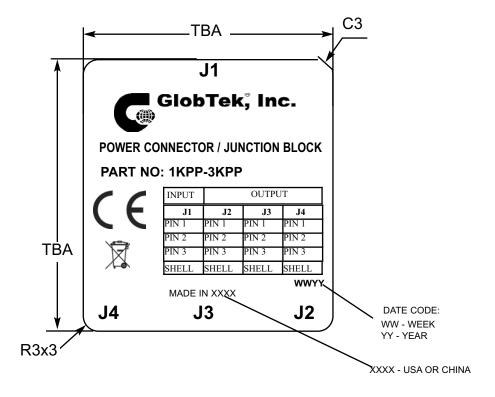
### PROPRIETARY INFORMATION:

PROPRIETARY OF GLOBTEK, INC. ANY REPRODUCTION, DISCLOSURE OR USE OF THIS DRAWING, IN WHOLE OR IN PART, IS HEREBY PROHIBITED EXCEPT AS SPECIFIED IN WRITING BY GLOBTEK, INC.

### 4. LABEL:

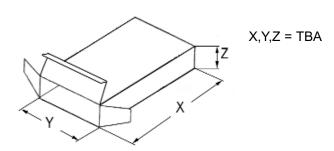
### TO BE APPLIED TO BOTTOM OF JUNCTION BLOCK.

MATERIAL: .007 (0.18) THICK FLAT THERMAL TRANSFER, IMPRINTABLE, BLACK POLYESTER SHEET WITH WHITE NOMENCLATURE.



### 5. INDIVIDUAL PACKING BOX:

MATERIAL: CORRUGATED FIBERBOARD, F-FLUTE 0.8 (2.0) THICK, DOUBLE WALL CONSTRUCTION. EXTERNAL FINISH: WHITE, COATED WITH GLOSS FINISH (AQUEOUS OR VARNISH) STYLE: TUCK SIDES WITH LOCKING TABS ON BOTH SIDES OF BOX. NO PRINTING ON THE OUTSIDE OF BOX.



	terans Dr. Northvale, NJ 07647 1-784-1000 Fax 201.784.0111
DWG TITLE: JUNCTION BLOCK	
MODEL NO: N/A	REV. B
PART NO: <b>1KPP-3KPP</b>	SHEET 3 OF 3