3RA2210-0EA15-2AP0





Load feeder fuseless, Reversing duty 400 V AC, Size S00 0.28...0.40 A 230 V AC screw terminal for installation on standard mounting rail (also fulfills type of coordination 1) Type of coordination 2, Iq = 150 kA 1 NC (contactor)

product brand name	SIRIUS
product designation	Reversing starter
design of the product	for standard rail or screw mounting
product type designation	3RA22
manufacturer's article number	
 of the supplied contactor 	3RT2015-1AP02
 of the supplied circuit-breakers 	3RV2011-0EA10
 of the supplied link module 	3RA1921-1DA00
General technical data	
size of the circuit-breaker	S00
size of load feeder	S00
insulation voltage with degree of pollution 3 at AC rated value	690 V
surge voltage resistance rated value	6 kV
degree of protection NEMA rating	other
shock resistance according to IEC 60068-2-27	6g / 11 ms
mechanical service life (switching cycles) of contactor typical	30 000 000
type of assignment	2
type of protection according to ATEX directive 2014/34/EU	Ex II (2) GD
certificate of suitability according to ATEX directive 2014/34/EU	DMT 02 ATEX F 001
Substance Prohibitance (Date)	10/01/2009
Ambient conditions	
ambient temperature	
during operation	-20 +60 °C
during storage	-50 +80 °C
 during transport 	-50 +80 °C
temperature compensation	-20 +60 °C
relative humidity during operation	10 95 %
Main circuit	
number of poles for main current circuit	3
design of the switching contact	electromechanical
adjustable current response value current of the current-dependent overload release	0.28 0.4 A
operating voltage	
• rated value	690 V
at AC-3 rated value maximum	690 V
operating frequency rated value	50 60 Hz

	_
operational current at AC-3 at 400 V rated value	0.3 A
operating power at AC-3	
 at 400 V rated value 	90 W
Control circuit/ Control	
type of voltage of the control supply voltage	AC
control supply voltage at AC	
 at 50 Hz rated value 	230 V
 at 50 Hz rated value 	230 230 V
 at 60 Hz rated value 	230 V
at 60 Hz rated value	230 230 V
apparent holding power of magnet coil at AC	4.2 VA
Auxiliary circuit	
product extension auxiliary switch	Yes
Protective and monitoring functions	
trip class	CLASS 10
design of the overload release	thermal (bimetallic)
UL/CSA ratings	
full-load current (FLA) for 3-phase AC motor	
• at 480 V rated value	0.4 A
Short-circuit protection	
product function short circuit protection	Yes
design of the short-circuit trip	magnetic
conditional short-circuit current (Iq)	
at 400 V according to IEC 60947-4-1 rated value	150 000 A
Installation/ mounting/ dimensions	
mounting position	vertical
fastening method	screw and snap-on mounting onto 35 mm standard mounting rail
height	170 mm
width	90 mm
depth	97 mm
required spacing	
for grounded parts	
— forwards	32 mm
— backwards	0 mm
— upwards	50 mm
— at the side	10 mm
— downwards	10 mm
 for live parts 	
for live parts — forwards	32 mm
·	32 mm 0 mm
— forwards	
forwardsbackwards	0 mm
forwardsbackwardsupwards	0 mm 50 mm
forwardsbackwardsupwardsdownwards	0 mm 50 mm 10 mm
forwardsbackwardsupwardsdownwardsat the side	0 mm 50 mm 10 mm
— forwards — backwards — upwards — downwards — at the side Connections/ Terminals	0 mm 50 mm 10 mm 10 mm
— forwards — backwards — upwards — downwards — at the side Connections/ Terminals type of electrical connection	0 mm 50 mm 10 mm
— forwards — backwards — upwards — downwards — at the side Connections/ Terminals type of electrical connection • for main current circuit	0 mm 50 mm 10 mm 10 mm screw-type terminals
- forwards - backwards - upwards - downwards - at the side Connections/ Terminals type of electrical connection • for main current circuit • for auxiliary and control circuit	0 mm 50 mm 10 mm 10 mm screw-type terminals
— forwards — backwards — upwards — downwards — at the side Connections/ Terminals type of electrical connection • for main current circuit • for auxiliary and control circuit Safety related data	0 mm 50 mm 10 mm 10 mm screw-type terminals screw-type terminals
— forwards — backwards — upwards — downwards — at the side Connections/ Terminals type of electrical connection • for main current circuit • for auxiliary and control circuit Safety related data B10 value with high demand rate according to SN 31920	0 mm 50 mm 10 mm 10 mm screw-type terminals screw-type terminals
- forwards - backwards - upwards - downwards - at the side Connections/ Terminals type of electrical connection • for main current circuit • for auxiliary and control circuit Safety related data B10 value with high demand rate according to SN 31920 proportion of dangerous failures	0 mm 50 mm 10 mm 10 mm screw-type terminals screw-type terminals
- forwards - backwards - upwards - downwards - at the side Connections/ Terminals type of electrical connection • for main current circuit • for auxiliary and control circuit Safety related data B10 value with high demand rate according to SN 31920 proportion of dangerous failures • with high demand rate according to SN 31920	0 mm 50 mm 10 mm 10 mm screw-type terminals screw-type terminals
- forwards - backwards - upwards - downwards - at the side Connections/ Terminals type of electrical connection • for main current circuit • for auxiliary and control circuit Safety related data B10 value with high demand rate according to SN 31920 proportion of dangerous failures • with high demand rate according to SN 31920 touch protection on the front according to IEC 60529	0 mm 50 mm 10 mm 10 mm screw-type terminals screw-type terminals
— forwards — backwards — upwards — downwards — at the side Connections/ Terminals type of electrical connection • for main current circuit • for auxiliary and control circuit Safety related data B10 value with high demand rate according to SN 31920 proportion of dangerous failures • with high demand rate according to SN 31920 touch protection on the front according to IEC 60529 Communication/ Protocol	0 mm 50 mm 10 mm 10 mm screw-type terminals screw-type terminals
- forwards - backwards - upwards - downwards - at the side Connections/ Terminals type of electrical connection • for main current circuit • for auxiliary and control circuit Safety related data B10 value with high demand rate according to SN 31920 proportion of dangerous failures • with high demand rate according to SN 31920 touch protection on the front according to IEC 60529 Communication/ Protocol protocol is supported	0 mm 50 mm 10 mm 10 mm screw-type terminals screw-type terminals 1 000 000 73 % finger-safe, for vertical contact from the front
- forwards - backwards - upwards - downwards - at the side Connections/ Terminals type of electrical connection • for main current circuit • for auxiliary and control circuit Safety related data B10 value with high demand rate according to SN 31920 proportion of dangerous failures • with high demand rate according to SN 31920 touch protection on the front according to IEC 60529 Communication/ Protocol protocol is supported • PROFINET IO protocol	0 mm 50 mm 10 mm 10 mm screw-type terminals screw-type terminals 1 000 000 73 % finger-safe, for vertical contact from the front
- forwards - backwards - upwards - downwards - at the side Connections/ Terminals type of electrical connection	0 mm 50 mm 10 mm 10 mm screw-type terminals screw-type terminals 1 000 000 73 % finger-safe, for vertical contact from the front No No

For use in hazardous locations Declaration of Conformity



Confirmation









Declaration of Conformity

Test Certificates

Marine / Shipping



Special Test Certificate

Type Test Certificates/Test Report







Marine / Shipping

other

Railway









Confirmation

Vibration and Shock

Further information

Information- and Downloadcenter (Catalogs, Brochures,...)

https://www.siemens.com/ic10

Industry Mall (Online ordering system)

https://mall.industry.siemens.com/mall/en/en/Catalog/product?mlfb=3RA2210-0EA15-2AP0

Cax online generator

http://support.automation.siemens.com/WW/CAXorder/default.aspx?lang=en&mlfb=3RA2210-0EA15-2AP0

Service&Support (Manuals, Certificates, Characteristics, FAQs,...)

https://support.industry.siemens.com/cs/ww/en/ps/3RA2210-0EA15-2AP0

Image database (product images, 2D dimension drawings, 3D models, device circuit diagrams, EPLAN macros, ...)

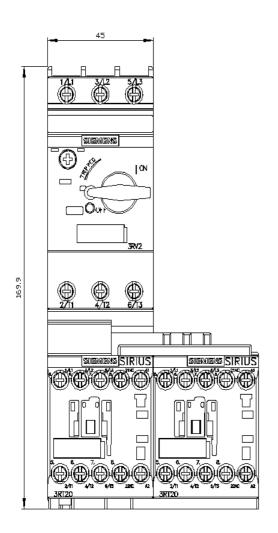
http://www.automation.siemens.com/bilddb/cax_de.aspx?mlfb=3RA2210-0EA15-2AP0&lang=en

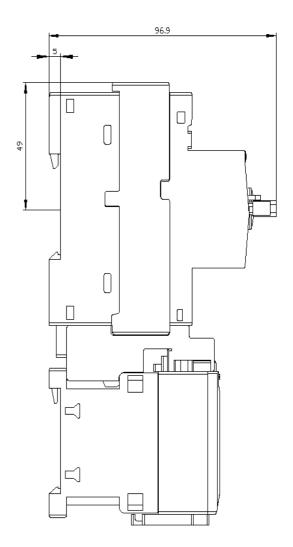
Characteristic: Tripping characteristics, I2t, Let-through current

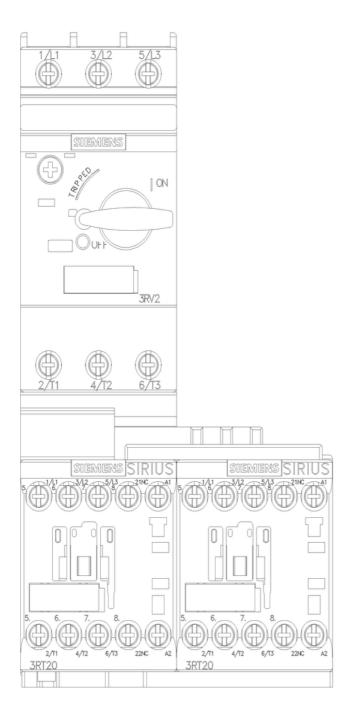
https://support.industry.siemens.com/cs/ww/en/ps/3RA2210-0EA15-2AP0/char

Further characteristics (e.g. electrical endurance, switching frequency)

http://www.automation.siemens.com/bilddb/index.aspx?view=Search&mlfb=3RA2210-0EA15-2AP0&objecttype=14&gridview=view1







last modified: 2/16/2022 🖸