# **Technical Data Sheet**



DPDT Ramses N 12.4GHz Failsafe Indicators 28Vdc D-sub connector

PAGE 1/2 ISSUE 06-02-18 SERIE : DPDT PART NUMBER : R577123007

# RF CHARACTERISTICS

Frequency range : 0 - 12.4 GHz Impedance : 50 Ohms

Frequency (GHz)	DC - 1	1 - 2	2 - 3	3 - 8	8 - 12.4
VSWR max	1.15	1.20	1.25	1.35	1.50
Insertion loss max	0.15 dB	0.20 dB	0.25 dB	0.35 dB	0.50 dB
Isolation min	85 dB	80 dB	75 dB	70 dB	60 dB
Average power (*)	700 W	500 W	400 W	250 W	200 W

### **ELECTRICAL CHARACTERISTICS**

Actuator : FAILSAFE
Nominal current \*\* : 140 mA

Actuator voltage (Vcc) : 28V (24 to 30V)

Terminals : 9 pins D-SUB male connector

Indicator rating : 1 W / 30 V / 100 mA

### MECHANICAL CHARACTERISTICS

Connectors : N female per MIL-C 39012

Life : 2.5 million cycles

Switching Time\*\*\* : <15 ms

Construction : Splashproof

Weight : < 215 g

## **ENVIRONMENTAL CHARACTERISTICS**

Operating temperature range : -40°C to +85°C
Storage temperature range : -55°C to +85°C

(\* Average power at 25°C per RF Path)

(\*\* At 25° C ±10%)

(\*\*\* Nominal voltage; 25° C)



This document contains proprietary information and such information shall not be disclosed to any third party for any purpose whatsoever or used for manufacturing purposes without prior written agreement from Radiall. The data defined in this document are given as an indication, in the effort to improve our products; we reserve the right to make any changes judged necessary.

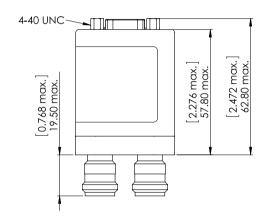
# **Technical Data Sheet**

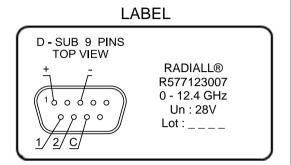


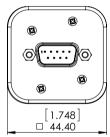
DPDT Ramses N 12.4GHz Failsafe Indicators 28Vdc D-sub connector

PAGE 2/2 ISSUE 06-02-18 SERIE : DPDT PART NUMBER : R577123007

# [1.441] 36.60 [22.35] [4 x M4 depth 7] [5 99] [6 99] [7

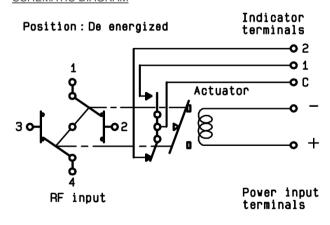






General tolerances: ±0,5 mm [0,02 in]

### SCHEMATIC DIAGRAM



Voltage	RF Continuity	Ind.
energized	$1 \leftrightarrow 3 / 2 \leftrightarrow 4$	C.1
De-energized	$1 \leftrightarrow 2 \ / \ 3 \leftrightarrow 4$	C.2