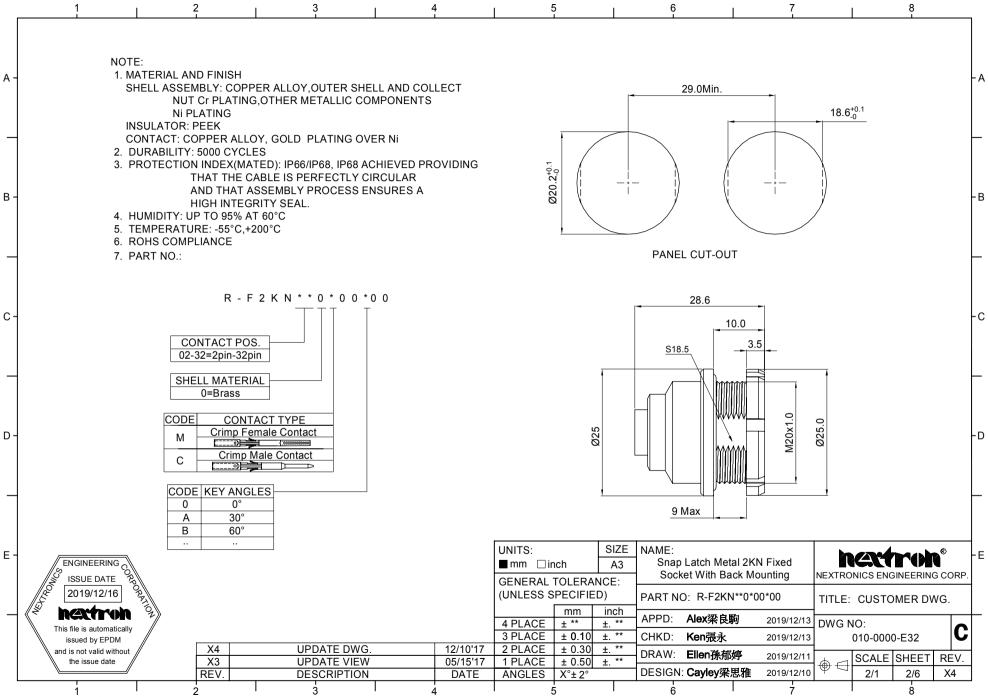
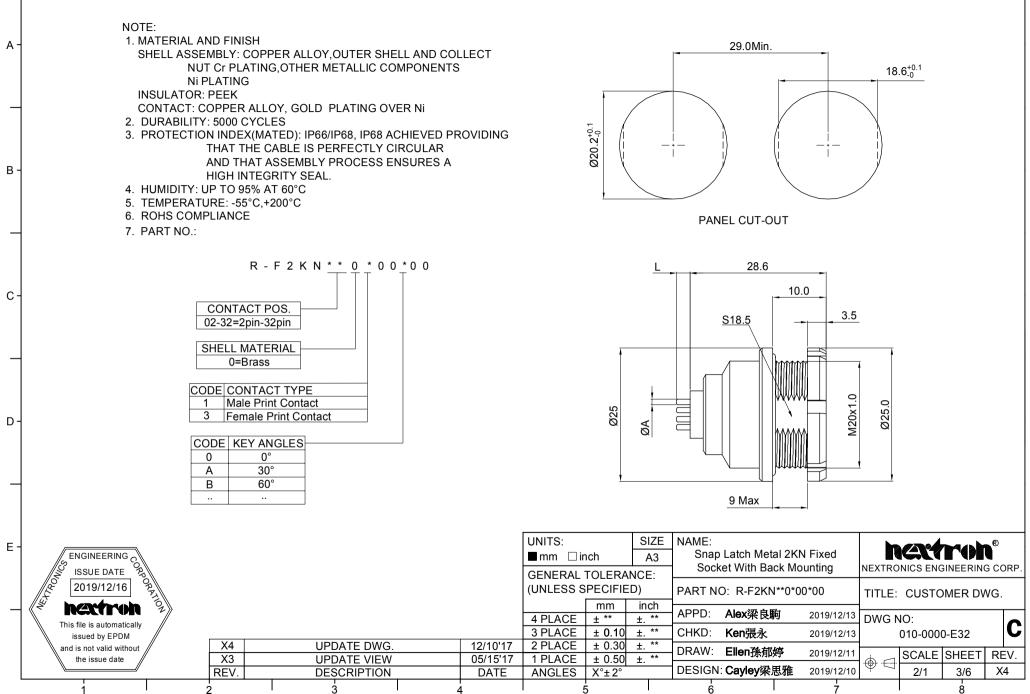


CONFIDENTIAL: THIS DOCUMENT CONTAINED THE INFORMATION IS PROPRIETARY AND CONFIDENTIAL TO Nextronics Engineering Corp NO PERSON IS ALLOWED TO USE COPY, PUBLISH OR OTHERWISE DISCLOSE THE INFORMATION TO OTHERS, UNLESS BY THE PRIOR WRITTEN EXPRESS AUTHORIZATION OF Nextronics Engineering Corp. (C)COPYRIGHT- Nextronics Engineering Corp.



CONFIDENTIAL: THIS DOCUMENT CONTAINED THE INFORMATION IS PROPRIETARY AND CONFIDENTIAL TO Nextronics Engineering Corp. NO PERSON IS ALLOWED TO USE COPY, PUBLISH OR OTHERWISE DISCLOSE THE INFORMATION TO OTHERS, UNLESS BY THE PRIOR WRITTEN EXPRESS AUTHORIZATION OF Nextronics Engineering Corp. (C)COPYRIGHT- Nextronics Engineering Corp.



CONFIDENTIAL: THIS DOCUMENT CONTAINED THE INFORMATION IS PROPRIETARY AND CONFIDENTIAL TO Nextronics Engineering Corp. NO PERSON IS ALLOWED TO USE COPY, PUBLISH OR OTHERWISE DISCLOSE THE INFORMATION TO OTHERS, UNLESS BY THE PRIOR WRITTEN EXPRESS AUTHORIZATION OF Nextronics Engineering Corp. (C)COPYRIGHT- Nextronics Engineering Corp.

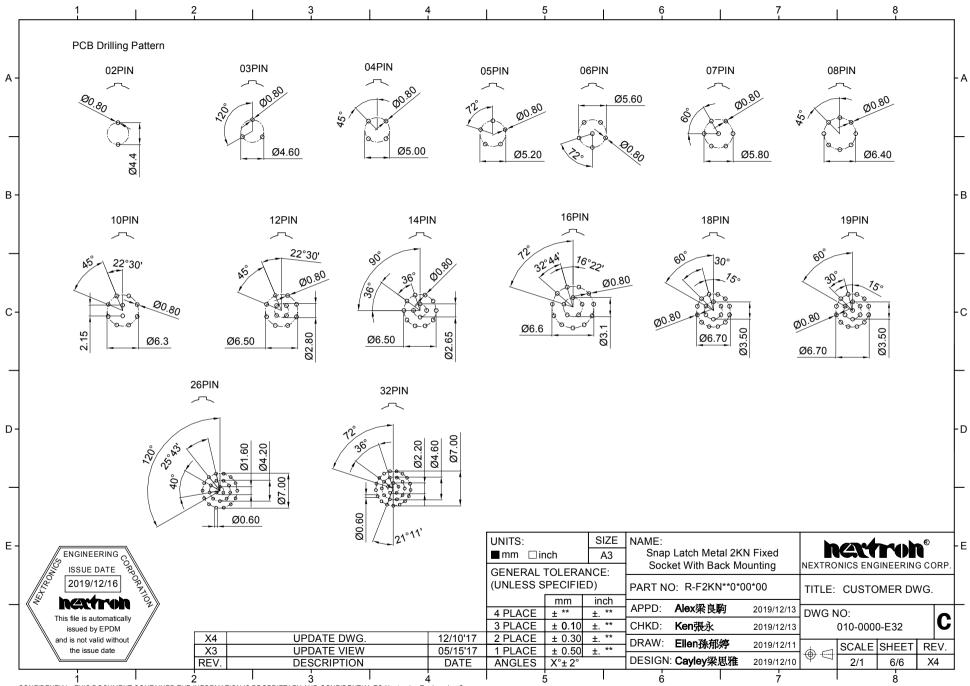
		2	3	4	5	6	7	8
A -		view from terminal	from termination side pin part					
_		2 POS.	3 POS.	4 POS.	5 POS.	6 POS.	7 POS.	
В -		$\bigcirc$		$\bigcirc$	()			
_		8 POS.	10 POS.	12 POS.	14 POS.	16 POS.	18 POS.	
C -								
D -		19 POS.	26 POS.	32 POS.				
_	_							
E -	ENGINEERING SISSUE DATE 2019/12/16				UNITS: ■ mm □ inch GENERAL TOLERANG (UNLESS SPECIFIED)	CE: Socket With	Metal 2KN Fixed	NEXTRONICS ENGINEERING COF
_	This file is automatically issued by EPDM and is not valid without	x4 X4 X3	UPDATE DWG.	12/10/17	mm       4 PLACE     ± **       3 PLACE     ± 0.10       2 PLACE     ± 0.30	inch APPD: Alex済 L. ** CHKD: Ken張 L. ** DRAW: Eller	徐良駒 2019/12/13 永 2019/12/13	
	the issue date	REV.	UPDATE VIEW DESCRIPTION	05/15'17 DATE	1 PLACE ± 0.50 ± ANGLES X°±2°	DESIGN: Cayle		

CONFIDENTIAL: THIS DOCUMENT CONTAINED THE INFORMATION IS PROPRIETARY AND CONFIDENTIAL TO Nextronics Engineering Corp. NO PERSON IS ALLOWED TO USE COPY, PUBLISH OR OTHERWISE DISCLOSE THE INFORMATION TO OTHERS, UNLESS BY THE PRIOR WRITTEN EXPRESS AUTHORIZATION OF Nextronics Engineering Corp. (C)COPYRIGHT- Nextronics Engineering Corp. .

**—** 

1 1	2	3	4	5		6		7		8		
A- KET ANGLE	S (RECEPTACLE FROM		201		<b>-</b> 0		00%				F	
_	0°		50°	4	5°		60°				-	
3 -			$\vee$		))							
	0		A		D		В					
_	<b>—</b>		-								F	
	12°		145°									
-											-	
	К		U									
_		$\left( \right)$										
-	75°		95°								-	
	Н		С									
				UNITS: ■mm □inc		Snap	Latch Metal 2K et With Back M					
2019/12/16 RECTION					GENERAL TOLERANCE: (UNLESS SPECIFIED)		PART NO: R-F2KN**0*00*00			TITLE: CUSTOMER DWG.		
This file is automatically issued by EPDM				4 PLACE 3 PLACE	± 0.10 ±. **	APPD: CHKD:	Alex梁良駒 Ken張永	2019/12/13 2019/12/13	DWGING	D: 10-0000-E32	С	
and is not valid without the issue date	X4 X3 REV.	UPDATE DWG. UPDATE VIEW DESCRIPTION	12/10'17 05/15'17 DATE		$\pm 0.30 \pm .**$ $\pm 0.50 \pm .**$ $Y^{\circ} \pm 2^{\circ}$		Ellen孫郁婷 Cayley梁思雅	2019/12/11 2019/12/10		SCALE SHEE		
CONFIDENTIAL: THIS DOCUMENT CONTAINING	2	3	4	ANGLES 5		6		7		2/1 5/6		

CONFIDENTIAL: THIS DOCUMENT CONTAINED THE INFORMATION IS PROPRIETARY AND CONFIDENTIAL TO Nextronics Engineering Corp. NO PERSON IS ALLOWED TO USE COPY, PUBLISH OR OTHERWISE DISCLOSE THE INFORMATION TO OTHERS, UNLESS BY THE PRIOR WRITTEN EXPRESS AUTHORIZATION OF Nextronics Engineering Corp. (C)COPYRIGHT- Nextronics Engineering Corp.



CONFIDENTIAL: THIS DOCUMENT CONTAINED THE INFORMATION IS PROPRIETARY AND CONFIDENTIAL TO Nextronics Engineering Corp. NO PERSON IS ALLOWED TO USE COPY, PUBLISH OR OTHERWISE DISCLOSE THE INFORMATION TO OTHERS, UNLESS BY THE PRIOR WRITTEN EXPRESS AUTHORIZATION OF Nextronics Engineering Corp. (C)COPYRIGHT - Nextronics Engineering Corp.