SIEMENS

Data sheet

3RT2028-1DB40



Contactor, AC-3, 18.5 kW / 400 V, 1 NO + 1 NC, 24 V DC with varistor 3-pole, Size S0, screw terminal

product brand name	SIRIUS
product designation	Power contactor
product type designation	3RT2
General technical data	
size of contactor	SO
product extension	
 function module for communication 	No
auxiliary switch	Yes
power loss [W] for rated value of the current	
 at AC in hot operating state 	9.6 W
 at AC in hot operating state per pole 	3.2 W
 without load current share typical 	5.9 W
insulation voltage	
 of main circuit with degree of pollution 3 rated value 	690 V
 of auxiliary circuit with degree of pollution 3 rated value 	690 V
surge voltage resistance	
 of main circuit rated value 	6 kV
 of auxiliary circuit rated value 	6 kV
maximum permissible voltage for safe isolation between coil and main contacts according to EN 60947-1	400 V
shock resistance at rectangular impulse	
• at DC	10g / 5 ms, 7,5g / 10 ms
shock resistance with sine pulse	
• at DC	15g / 5 ms, 10g / 10 ms
mechanical service life (switching cycles)	
 of contactor typical 	10 000 000
 of the contactor with added electronically optimized auxiliary switch block typical 	5 000 000
 of the contactor with added auxiliary switch block typical 	10 000 000
reference code according to IEC 81346-2	Q
Substance Prohibitance (Date)	10/01/2009
Ambient conditions	
installation altitude at height above sea level maximum	2 000 m
ambient temperature	
 during operation 	-25 +60 °C
during storage	-55 +80 °C
relative humidity minimum	10 %
relative humidity at 55 °C according to IEC 60068-2-30 maximum	95 %

Main circuit	
number of poles for main current circuit	3
number of NO contacts for main contacts	3
operating voltage	
 at AC-3 rated value maximum 	690 V
 at AC-3e rated value maximum 	690 V
operational current	
 at AC-1 at 400 V at ambient temperature 40 °C rated value 	50 A
● at AC-1	
 — up to 690 V at ambient temperature 40 °C rated value 	50 A
— up to 690 V at ambient temperature 60 °C rated value	42 A
• at AC-3	
— at 400 V rated value	38 A
— at 500 V rated value	32 A
— at 690 V rated value	21 A
• at AC-3e	
— at 400 V rated value	38 A
— at 500 V rated value	32 A
— at 690 V rated value	21 A
 at AC-4 at 400 V rated value 	22 A
 at AC-5a up to 690 V rated value 	44 A
 at AC-5b up to 400 V rated value 	31.5 A
• at AC-6a	
 — up to 230 V for current peak value n=20 rated value 	30.8 A
 — up to 400 V for current peak value n=20 rated value 	30.8 A
— up to 500 V for current peak value n=20 rated value	30.8 A
 — up to 690 V for current peak value n=20 rated value at AC-6a 	21 A
 up to 230 V for current peak value n=30 rated value 	20.5 A
 up to 400 V for current peak value n=30 rated value 	20.5 A
 — up to 500 V for current peak value n=30 rated value 	21.4 A
— up to 690 V for current peak value n=30 rated value	21 A
minimum cross-section in main circuit at maximum AC-1 rated value operational current for approx. 200000 operating	10 mm ²
cycles at AC-4	
at 400 V rated value	12 A
• at 690 V rated value	12 A
operational current	
• at 1 current path at DC-1	
— at 24 V rated value	35 A
— at 110 V rated value	4.5 A
— at 220 V rated value	1 A
— at 440 V rated value	0.4 A
— at 600 V rated value	0.25 A
• with 2 current paths in series at DC-1	
— at 24 V rated value	35 A
— at 110 V rated value	35 A
— at 220 V rated value	5 A
— at 440 V rated value	1A
— at 600 V rated value	0.8 A
 with 3 current paths in series at DC-1 	

	— at 24 V rated value	35 A
	— at 110 V rated value	35 A
	— at 220 V rated value	35 A
• + it ourment path at DC-3 at DC-5 20 A at 22 V rated value 25 A at 220 V rated value 0.09 A at 400 V rated value 0.09 A at 600 V rated value 0.09 A at 20 V rated value 0.09 A at 20 V rated value 0.09 A at 20 V rated value 35 A at 20 V rated value 0.09 A	— at 440 V rated value	2.9 A
	— at 600 V rated value	1.4 A
	 at 1 current path at DC-3 at DC-5 	
	— at 24 V rated value	20 A
	— at 110 V rated value	2.5 A
 	— at 220 V rated value	1 A
with 2 current paths in series at DC-3 at DC-5 at 24 V rated value at 220 V rated value 35 A at 220 V rated value 37 A at 220 V rated value 27 A at 24 V rated value 27 A at 24 V rated value 27 A at 24 V rated value 36 A at 24 V rated value 37 A at 24 V rated value 36 A at 400 V rated value 36 A at 400 V rated value 36 A at 400 V rated value 36 A at 260 V rated value 36 S KW at 260 V rated value 37 S KW at 260 V rated value 30 S KW at 260 V rated value 30 V rated value 30 S KW 30 V rated value	— at 440 V rated value	0.09 A
	— at 600 V rated value	0.06 A
- al 110 V rated value 15 Å - at 220 V rated value 3 Å - at 440 V rated value 0.16 Å • with 3 current paths series at DC-3 at DC-5 - at 24 V rated value - at 24 V rated value 35 Å - at 24 V rated value 36 Å - at 24 V rated value 36 Å - at 24 V rated value 0.6 Å - at 200 V rated value 0.6 Å - at 200 V rated value 0.6 Å - at 200 V rated value 18.5 kW - at 600 V rated value 18.5 kW - at 500 V rated value 18.5 kW - at 200 V rated value 18.5 kW - at 200 V rated value 18.5 kW - at 300 V rated value 12.5 kW - at 300 V rated value 12.5 kW - at 300 V rated value 13.5 kW - a	 with 2 current paths in series at DC-3 at DC-5 	
	— at 24 V rated value	35 A
- at 440 V rated value 0.27 A - at 600 V rated value 0.16 A - at 24 V rated value 35 A - at 110 V rated value 35 A - at 1220 V rated value 10 A - at 220 V rated value 0.6 A - at 200 V rated value 0.6 A - at 200 V rated value 0.6 A - at 200 V rated value 18.5 kW - at 400 V rated value 18.5 kW - at 400 V rated value 10.3 kW - at 400 V rated value 10.3 kW - at 400 V rated value 10.3 kW - op to 200 V for current pack value n=20 rated value 21.3 kVA - up to 200 V for current pack value n=20 rated value 21.3 kVA - up to 200 V for current pack value n=30 rated value 25 kVA - up to	— at 110 V rated value	15 A
	— at 220 V rated value	3 A
 with 3 current paths in series at DC-3 at DC-5 at 24 V rated value 35 A at 210 V rated value 36 A at 220 V rated value 06 A at 400 V rated value 06 A operating power at AC-3 at AC-4 at AC-4 at AC-3 at AC-3 at AC-3 at AC-4 a	— at 440 V rated value	0.27 A
	— at 600 V rated value	0.16 A
	 with 3 current paths in series at DC-3 at DC-5 	
		35 A
	— at 110 V rated value	35 A
	— at 220 V rated value	10 A
operating power at AC-2 at 400 V rated value at AC-3 at 230 V rated value at 400 V rated value at 600 V rated value at 85 kW at 800 V rated value at 400 V rated value at 600 V rated value bt 5 kW at 400 V rated value bt 5 kW at 400 V rated value bt 5 kW at 400 V rated value bt 600 V for current peak value n=20 rated value at 600 V rated value n=20 rated value at 600 V for current peak value n=20 rated value at 600 V for current peak value n=20 rated value bt 600 V for current peak value n=30 rated value bt 600 V for current peak value n=30 rated value bt 600 V for current peak value n=30 rated value bt 600 V for current peak value n=30 rated value bt 600 V for current peak value n=30 rated value bt 600 V for current peak value n=30 rated value bt 600 V for current peak value n=30 rated value bt 600 V for current peak value n=30 rated value bt 600 V for current peak value n=30 rated value bt 600 V for current peak value n=30 rated value	— at 440 V rated value	0.6 A
• at AC-2 at 400 V rated value 18.5 kW • at AC-3 11 kW - at 200 V rated value 18.5 kW - at 500 V rated value 18.5 kW - at 600 V rated value 18.5 kW - at 230 V rated value 18.5 kW - at 600 V rated value 18.5 kW operating apparent power at AC-6a 10.3 kW • up to 200 V for current peak value n=20 rated value 25 kVA operating apparent power at AC-6a 12.2 kVA • up to 690 V for current peak value n=30 rated value 25 kVA operating apparent power at AC-6a 8.1 kVA • up to 690 V for current peak value n=30 rated value 25 kVA <td>— at 600 V rated value</td> <td>0.6 A</td>	— at 600 V rated value	0.6 A
 at AC-2 at 400 V rated value at AC-3 at AC-4 at AC-4	operating power	
• at AC-3 - at 230 V rated value 11 kW - at 230 V rated value 18.5 kW - at 650 V rated value 18.5 kW - at 650 V rated value 15.5 kW - at 230 V rated value 11 kW - at 400 V rated value 18.5 kW - at 400 V rated value 18.5 kW - at 500 V rated value 18.5 kW - at 630 V rated value 18.5 kW - at 630 V rated value 18.5 kW - at 630 V rated value 18.5 kW operating power for approx. 20000 operating cycles at AC-4 18.5 kW • at 400 V rated value 10.3 kW operating apparent power at AC-6a 12.2 kVA • up to 200 V for current peak value n=20 rated value 21.3 kVA operating apparent power at AC-6a 26.6 kVA • up to 500 V for current peak value n=30 rated value 25.6 kVA operating apparent power at AC-6a 8.1 kVA • up to 500 V for current peak value n=30 rated value 25 kVA		18.5 kW
at 500 V rated value18.5 kW at 690 V rated value18.5 kW at 230 V rated value11 kW at 400 V rated value11 kW at 500 V rated value18.5 kW at 690 V rated value18.5 kW at 400 V rated value6 kW• at 400 V rated value6 kW• at 400 V rated value10.3 kWoperating apparent power at AC-6a12.2 kVA• up to 230 V for current peak value n=20 rated value12.2 kVA• up to 500 V for current peak value n=20 rated value26.6 kVA• up to 500 V for current peak value n=20 rated value25 kVAoperating apparent power at AC-6a8.1 kVA• up to 500 V for current peak value n=30 rated value8.1 kVA• up to 500 V for current peak value n=30 rated value14.2 kVA• up to 690 V for current peak value n=30 rated value25 kVAshort-time withstand current in cold operating state25 kVA• up to 600 V for current peak value n=30 rated value25 kVAshort-time withstand current in cold operating state25 kVA• limited to 1 s switching at zero current maximum593 A; Use minimum cross-section acc. to AC-1 rated value• limited to 30 s switching at zero current maximum186 A; Use minimum cross-section acc. to AC-1 rated value• limited to 10 s switching at zero current maximum1	— at 230 V rated value	11 kW
	— at 400 V rated value	18.5 kW
• at AC-3e 11 kW - at 230 V rated value 11 kW - at 400 V rated value 18.5 kW - at 690 V rated value 18.5 kW - at 690 V rated value 18.5 kW operating power for approx. 20000 operating cycles at AC-4 6 kW • at 400 V rated value 6 kW • at 400 V rated value 10.3 kW operating apparent power at AC-6a 12.2 kVA • up to 230 V for current peak value n=20 rated value 12.2 kVA • up to 500 V for current peak value n=20 rated value 26.6 kVA • up to 690 V for current peak value n=20 rated value 25 kVA operating apparent power at AC-6a 8.1 kVA • up to 500 V for current peak value n=30 rated value 25 kVA operating apparent power at AC-6a 8.1 kVA • up to 500 V for current peak value n=30 rated value 25 kVA operating apparent power at AC-6a 8.1 kVA • up to 500 V for current peak value n=30 rated value 25 kVA operating apparent power at AC-6a 8.1 kVA • up to 690 V for current peak value n=30 rated value 25 kVA short-time withstand current in cold operating state uplot 0	— at 500 V rated value	18.5 kW
• at AC-3e 11 kW - at 230 V rated value 11 kW - at 400 V rated value 18.5 kW - at 690 V rated value 18.5 kW - at 690 V rated value 18.5 kW operating power for approx. 20000 operating cycles at AC-4 6 kW • at 400 V rated value 6 kW • at 400 V rated value 10.3 kW operating apparent power at AC-6a 12.2 kVA • up to 230 V for current peak value n=20 rated value 12.2 kVA • up to 500 V for current peak value n=20 rated value 26.6 kVA • up to 690 V for current peak value n=20 rated value 25 kVA operating apparent power at AC-6a 8.1 kVA • up to 500 V for current peak value n=30 rated value 25 kVA operating apparent power at AC-6a 8.1 kVA • up to 500 V for current peak value n=30 rated value 25 kVA operating apparent power at AC-6a 8.1 kVA • up to 500 V for current peak value n=30 rated value 25 kVA operating apparent power at AC-6a 8.1 kVA • up to 690 V for current peak value n=30 rated value 25 kVA short-time withstand current in cold operating state uplot 0	— at 690 V rated value	18.5 kW
	— at 230 V rated value	11 kW
at 690 V rated value 18.5 kW operating power for approx. 200000 operating cycles at AC-4 6 kW • at 400 V rated value 6 kW • at 690 V rated value 10.3 kW operating apparent power at AC-6a 12.2 kVA • up to 230 V for current peak value n=20 rated value 21.3 kVA • up to 690 V for current peak value n=20 rated value 26.6 kVA • up to 590 V for current peak value n=20 rated value 25 kVA operating apparent power at AC-6a 8.1 kVA • up to 500 V for current peak value n=30 rated value 8.1 kVA • up to 500 V for current peak value n=30 rated value 8.1 kVA • up to 600 V for current peak value n=30 rated value 8.1 kVA • up to 600 V for current peak value n=30 rated value 8.1 kVA • up to 600 V for current peak value n=30 rated value 8.1 kVA • up to 600 V for current peak value n=30 rated value 8.1 kVA • up to 40° C 93 A; Use minimum cross-section acc. to AC-1 rated value • limited to 10 s switching at zero current maximum 593 A; Use minimum cross-section acc. to AC-1 rated value • limited to 10 s switching at zero current maximum 186 A; Use minimum cross-section acc. to AC-1 rated value • limited to 10 s switching at zero curren		
operating power for approx. 200000 operating cycles at AC-46• at 400 V rated value6• at 690 V rated value10.3 kWoperating apparent power at AC-6a12.2 kVA• up to 230 V for current peak value n=20 rated value21.3 kVA• up to 500 V for current peak value n=20 rated value26.6 kVA• up to 500 V for current peak value n=20 rated value26.6 kVA• up to 500 V for current peak value n=20 rated value25 kVAoperating apparent power at AC-6a8.1 kVA• up to 500 V for current peak value n=30 rated value8.1 kVA• up to 500 V for current peak value n=30 rated value8.1 kVA• up to 500 V for current peak value n=30 rated value8.1 kVA• up to 690 V for current peak value n=30 rated value8.1 kVA• up to 690 V for current peak value n=30 rated value25 kVA• up to 690 V for current in cold operating state up to 40 °C593 A; Use minimum cross-section acc. to AC-1 rated value• limited to 1 s switching at zero current maximum593 A; Use minimum cross-section acc. to AC-1 rated value• limited to 10 s switching at zero current maximum260 A; Use minimum cross-section acc. to AC-1 rated value• limited to 30 s switching at zero current maximum186 A; Use minimum cross-section acc. to AC-1 rated value• limited to 60 s switching at zero current maximum152 A; Use minimum cross-section acc. to AC-1 rated value• limited to 60 s switching at zero current maximum152 A; Use minimum cross-section acc. to AC-1 rated value• limited to 60 s switching at zero current maximum152 A; Use minimum cross-sectio		
at AC-4e at 400 V rated value6 kW• at 690 V rated value10.3 kWoperating apparent power at AC-6a12.2 kVA• up to 230 V for current peak value n=20 rated value21.3 kVA• up to 500 V for current peak value n=20 rated value26.6 kVA• up to 690 V for current peak value n=20 rated value25 kVAoperating apparent power at AC-6a8.1 kVA• up to 230 V for current peak value n=20 rated value25 kVAoperating apparent power at AC-6a8.1 kVA• up to 500 V for current peak value n=30 rated value8.1 kVA• up to 500 V for current peak value n=30 rated value8.1 kVA• up to 500 V for current peak value n=30 rated value8.1 kVA• up to 690 V for current peak value n=30 rated value14.2 kVA• up to 690 V for current peak value n=30 rated value25 kVAshort-time withstand current in cold operating state up to 40 °C593 A; Use minimum cross-section acc. to AC-1 rated value• limited to 1s switching at zero current maximum593 A; Use minimum cross-section acc. to AC-1 rated value• limited to 10 s switching at zero current maximum122 k; Use minimum cross-section acc. to AC-1 rated value• limited to 60 s switching at zero current maximum152 A; Use minimum cross-section acc. to AC-1 rated value• limited to 60 s switching at zero current maximum152 A; Use minimum cross-section acc. to AC-1 rated value• limited to 60 s switching at zero current maximum152 A; Use minimum cross-section acc. to AC-1 rated value• limited to 60 s switching at zero current maximum152 A; Use minimum cross-section ac		
e at 690 V rated value10.3 kWoperating apparent power at AC-6a12.2 kVA• up to 230 V for current peak value n=20 rated value21.3 kVA• up to 500 V for current peak value n=20 rated value26.6 kVA• up to 690 V for current peak value n=20 rated value25 kVAoperating apparent power at AC-6a8.1 kVA• up to 230 V for current peak value n=30 rated value8.1 kVA• up to 690 V for current peak value n=30 rated value8.1 kVA• up to 690 V for current peak value n=30 rated value8.1 kVA• up to 690 V for current peak value n=30 rated value8.1 kVA• up to 690 V for current peak value n=30 rated value18.5 kVA• up to 690 V for current peak value n=30 rated value18.5 kVA• up to 690 V for current peak value n=30 rated value18.5 kVA• up to 690 V for current peak value n=30 rated value25 kVAshort-time withstand current in cold operating state up to 40 °C593 A; Use minimum cross-section acc. to AC-1 rated value• limited to 1s switching at zero current maximum • limited to 10 s switching at zero current maximum • limited to 30 s switching at zero current maximum • limited to 60 s switching at zero current maximum • limited to 60 s switching at zero current maximum • limited to 60 s switching at zero current maximum • limited to 60 s switching at zero current maximum • limited to 60 s switching at zero current maximum • limited to 60 s switching at zero current maximum • limited to 60 s switching at zero current maximum • limited to 60 s switching at zero current maximum • limited to 60 s switching at zero current maximum • limited to 60 s switching at zero current maximum •		
operating apparent power at AC-6a• up to 230 V for current peak value n=20 rated value• up to 400 V for current peak value n=20 rated value• up to 500 V for current peak value n=20 rated value• up to 690 V for current peak value n=20 rated value• up to 690 V for current peak value n=20 rated value• up to 230 V for current peak value n=20 rated value• up to 690 V for current peak value n=20 rated value• up to 230 V for current peak value n=30 rated value• up to 400 V for current peak value n=30 rated value• up to 500 V for current peak value n=30 rated value• up to 500 V for current peak value n=30 rated value• up to 690 V for current peak value n=30 rated value• up to 690 V for current peak value n=30 rated value• up to 690 V for current peak value n=30 rated value• up to 690 V for current peak value n=30 rated value• up to 690 V for current peak value n=30 rated value• up to 690 V for current maximum• limited to 1 s switching at zero current maximum• limited to 1 s switching at zero current maximum• limited to 10 s switching at zero current maximum• limited to 30 s switching at zero current maximum• limited to 60 s switching at zero current maximum• limited to 60 s switching at zero current maximum• limited to 60 s switching at zero current maximum• limited to 60 s switching at zero current maximum• limited to 60 s switching at zero current maximum• limited to 60 s switching at zero current maximum• limited to 60 s switching at zero current maximum• limited to 60 s switc	 at 400 V rated value 	6 kW
• up to 230 V for current peak value n=20 rated value12.2 kVA• up to 400 V for current peak value n=20 rated value21.3 kVA• up to 500 V for current peak value n=20 rated value26.6 kVA• up to 690 V for current peak value n=20 rated value25 kVAoperating apparent power at AC-6a8.1 kVA• up to 230 V for current peak value n=30 rated value8.1 kVA• up to 500 V for current peak value n=30 rated value14.2 kVA• up to 500 V for current peak value n=30 rated value14.2 kVA• up to 690 V for current peak value n=30 rated value18.5 kVA• up to 690 V for current peak value n=30 rated value25 kVA• up to 690 V for current peak value n=30 rated value18.5 kVA• up to 690 V for current peak value n=30 rated value25 kVA• up to 690 V for current peak value n=30 rated value25 kVA• up to 690 V for current peak value n=30 rated value25 kVA• up to 690 V for current peak value n=30 rated value25 kVA• up to 690 V for current peak value n=30 rated value25 kVA• up to 690 V for current peak value n=30 rated value25 kVA• up to 690 V for current peak value n=30 rated value25 kVA• limited to 1 s switching at zero current maximum593 A; Use minimum cross-section acc. to AC-1 rated value• limited to 10 s switching at zero current maximum186 A; Use minimum cross-section acc. to AC-1 rated value• limited to 60 s switching at zero current maximum186 A; Use minimum cross-section acc. to AC-1 rated value• limited to 60 s switching at zero current maximum150 1/h<	• at 690 V rated value	10.3 kW
• up to 400 V for current peak value n=20 rated value21.3 kVA• up to 500 V for current peak value n=20 rated value26.6 kVA• up to 690 V for current peak value n=20 rated value25 kVAoperating apparent power at AC-6a8.1 kVA• up to 230 V for current peak value n=30 rated value8.1 kVA• up to 500 V for current peak value n=30 rated value14.2 kVA• up to 690 V for current peak value n=30 rated value18.5 kVA• up to 690 V for current peak value n=30 rated value25 kVA• up to 690 V for current peak value n=30 rated value25 kVA• up to 690 V for current peak value n=30 rated value25 kVA• up to 690 V for current peak value n=30 rated value25 kVA• up to 690 V for current peak value n=30 rated value25 kVA• up to 690 V for current peak value n=30 rated value25 kVA• up to 40° C593 A; Use minimum cross-section acc. to AC-1 rated value• limited to 1 s switching at zero current maximum593 A; Use minimum cross-section acc. to AC-1 rated value• limited to 10 s switching at zero current maximum260 A; Use minimum cross-section acc. to AC-1 rated value• limited to 60 s switching at zero current maximum186 A; Use minimum cross-section acc. to AC-1 rated value• limited to 60 s switching at zero current maximum152 A; Use minimum cross-section acc. to AC-1 rated value• limited to 60 s switching at zero current maximum152 A; Use minimum cross-section acc. to AC-1 rated value• limited to 10 s switching at zero current maximum150 1/h• operating frequency • at DC1 500 1/h	operating apparent power at AC-6a	
 up to 500 V for current peak value n=20 rated value up to 690 V for current peak value n=20 rated value up to 690 V for current peak value n=20 rated value up to 230 V for current peak value n=30 rated value up to 400 V for current peak value n=30 rated value up to 500 V for current peak value n=30 rated value up to 500 V for current peak value n=30 rated value up to 690 V for current peak value n=30 rated value up to 690 V for current peak value n=30 rated value two 400 V for current peak value n=30 rated value two 400 V for current peak value n=30 rated value two 400 V for current peak value n=30 rated value two 400 V for current peak value n=30 rated value two 400 V for current peak value n=30 rated value two 400 V for current peak value n=30 rated value two 400 V for current peak value n=30 rated value two 400 V for current peak value n=30 rated value two 400 V for current peak value n=30 rated value two 400 V for current peak value n=30 rated value two 400 V for current peak value n=30 rated value two 400 V for current peak value n=30 rated value two 400 V for current peak value n=30 rated value two 400 °C two 40 °C <l< td=""><td> up to 230 V for current peak value n=20 rated value </td><td>12.2 kVA</td></l<>	 up to 230 V for current peak value n=20 rated value 	12.2 kVA
• up to 690 V for current peak value n=20 rated value25 kVAoperating apparent power at AC-6a8.1 kVA• up to 230 V for current peak value n=30 rated value8.1 kVA• up to 400 V for current peak value n=30 rated value14.2 kVA• up to 500 V for current peak value n=30 rated value18.5 kVA• up to 690 V for current peak value n=30 rated value25 kVAshort-time withstand current in cold operating state25 kVA• limited to 1 s switching at zero current maximum593 A; Use minimum cross-section acc. to AC-1 rated value• limited to 10 s switching at zero current maximum260 A; Use minimum cross-section acc. to AC-1 rated value• limited to 30 s switching at zero current maximum260 A; Use minimum cross-section acc. to AC-1 rated value• limited to 60 s switching at zero current maximum152 A; Use minimum cross-section acc. to AC-1 rated value• at DC1 500 1/h• at AC-1 maximum1 000 1/h	 up to 400 V for current peak value n=20 rated value 	21.3 kVA
operating apparent power at AC-6a• up to 230 V for current peak value n=30 rated value8.1 kVA• up to 400 V for current peak value n=30 rated value14.2 kVA• up to 500 V for current peak value n=30 rated value18.5 kVA• up to 690 V for current peak value n=30 rated value25 kVA• up to 690 V for current in cold operating state25 kVAup to 40 °C593 A; Use minimum cross-section acc. to AC-1 rated value• limited to 1 s switching at zero current maximum593 A; Use minimum cross-section acc. to AC-1 rated value• limited to 10 s switching at zero current maximum260 A; Use minimum cross-section acc. to AC-1 rated value• limited to 30 s switching at zero current maximum1260 A; Use minimum cross-section acc. to AC-1 rated value• limited to 60 s switching at zero current maximum152 A; Use minimum cross-section acc. to AC-1 rated value• limited to 60 s switching at zero current maximum152 A; Use minimum cross-section acc. to AC-1 rated value• limited to 60 s switching at zero current maximum1500 1/h• at DC1 500 1/h• at AC-1 maximum1 000 1/h	 up to 500 V for current peak value n=20 rated value 	26.6 kVA
 up to 230 V for current peak value n=30 rated value up to 400 V for current peak value n=30 rated value up to 500 V for current peak value n=30 rated value up to 690 V for current peak value n=30 rated value 25 kVA short-time withstand current in cold operating state up to 40 °C limited to 1 s switching at zero current maximum limited to 5 s switching at zero current maximum limited to 10 s switching at zero current maximum limited to 10 s switching at zero current maximum limited to 30 s switching at zero current maximum limited to 60 s switching at zero current maximum limited to 60 s switching at zero current maximum limited to 60 s switching at zero current maximum limited to 60 s switching at zero current maximum limited to 60 s switching at zero current maximum limited to 60 s switching at zero current maximum limited to 60 s switching at zero current maximum limited to 60 s switching at zero current maximum limited to 60 s switching at zero current maximum limited to 60 s switching at zero current maximum limited to 60 s switching at zero current maximum limited to 60 s switching at zero current maximum limited to 60 s switching at zero current maximum limited to 60 s switching at zero current maximum limited to 60 s switching at zero current maximum limited to 60 s switching at zero current maximum limited to 60 s switching at zero current maximum limited to 60 s switching at zero current maximum limited to 60 s switching at zero current maximum limited to 60 s switching at zero current maximum limited to 60 s switching at zero current maximum limited to 60 s switching	• up to 690 V for current peak value n=20 rated value	25 kVA
 up to 400 V for current peak value n=30 rated value up to 500 V for current peak value n=30 rated value up to 690 V for current peak value n=30 rated value up to 690 V for current peak value n=30 rated value short-time withstand current in cold operating state up to 40 °C limited to 1 s switching at zero current maximum limited to 5 s switching at zero current maximum limited to 10 s switching at zero current maximum limited to 30 s switching at zero current maximum limited to 60 s switching at zero current maximum limited to 60 s switching at zero current maximum limited to 60 s switching at zero current maximum to 60 s switching frequency at DC to 20 1/h 	operating apparent power at AC-6a	
• up to 500 V for current peak value n=30 rated value18.5 kVA• up to 690 V for current peak value n=30 rated value25 kVAshort-time withstand current in cold operating state up to 40 °C593 A; Use minimum cross-section acc. to AC-1 rated value• limited to 1 s switching at zero current maximum593 A; Use minimum cross-section acc. to AC-1 rated value• limited to 10 s switching at zero current maximum395 A; Use minimum cross-section acc. to AC-1 rated value• limited to 10 s switching at zero current maximum260 A; Use minimum cross-section acc. to AC-1 rated value• limited to 30 s switching at zero current maximum186 A; Use minimum cross-section acc. to AC-1 rated value• limited to 60 s switching at zero current maximum152 A; Use minimum cross-section acc. to AC-1 rated value• at DC1 500 1/h• at DC1 500 1/h• at AC-1 maximum1 000 1/h	 up to 230 V for current peak value n=30 rated value 	8.1 kVA
• up to 690 V for current peak value n=30 rated value25 kVAshort-time withstand current in cold operating state up to 40 °C593 A; Use minimum cross-section acc. to AC-1 rated value• limited to 1 s switching at zero current maximum • limited to 10 s switching at zero current maximum • limited to 30 s switching at zero current maximum • limited to 60 s switching at zero current maximum • limited to 60 s switching at zero current maximum • limited to 60 s switching at zero current maximum • limited to 60 s switching at zero current maximum • limited to 60 s switching at zero current maximum • limited to 60 s switching at zero current maximum • limited to 60 s switching at zero current maximum • limited to 60 s switching at zero current maximum • limited to 60 s switching at zero current maximum • limited to 60 s switching at zero current maximum • limited to 60 s switching at zero current maximum • limited to 60 s switching at zero current maximum • limited to 60 s switching at zero current maximum • limited to 60 s switching at zero current maximum • limited to 60 s switching at zero current maximum • limited to 60 s switching at zero current maximum • 152 A; Use minimum cross-section acc. to AC-1 rated value • 152 A; Use minimum cross-section acc. to AC-1 rated valueno-load switching frequency • at DC1 500 1/hoperating frequency • at AC-1 maximum1 000 1/h	 up to 400 V for current peak value n=30 rated value 	14.2 kVA
short-time withstand current in cold operating state up to 40 °C593 A; Use minimum cross-section acc. to AC-1 rated value• limited to 1 s switching at zero current maximum • limited to 10 s switching at zero current maximum • limited to 30 s switching at zero current maximum • limited to 60 s switching at zero current maximum • 1 500 1/h1500 1/h• at DC • at AC-1 maximum1 000 1/h	 up to 500 V for current peak value n=30 rated value 	18.5 kVA
up to 40 °C• limited to 1 s switching at zero current maximum• limited to 5 s switching at zero current maximum• limited to 10 s switching at zero current maximum• limited to 30 s switching at zero current maximum• limited to 60 s switching at zero current maximum• limited to 60 s switching at zero current maximum• limited to 60 s switching at zero current maximum• limited to 60 s switching at zero current maximum• limited to 60 s switching at zero current maximum• limited to 60 s switching at zero current maximum• limited to 60 s switching frequency• at DC• at DC• at AC-1 maximum• at AC-1 maximum1 000 1/h	• up to 690 V for current peak value n=30 rated value	25 kVA
 limited to 1 s switching at zero current maximum limited to 5 s switching at zero current maximum limited to 10 s switching at zero current maximum limited to 30 s switching at zero current maximum limited to 60 s switching at zero current maximum limited to 60 s switching at zero current maximum limited to 60 s switching at zero current maximum at DC operating frequency at AC-1 maximum 1 000 1/h 		
 limited to 5 s switching at zero current maximum limited to 10 s switching at zero current maximum limited to 30 s switching at zero current maximum limited to 60 s switching at zero current maximum limited to 60 s switching at zero current maximum limited to 60 s switching at zero current maximum limited to 60 s switching at zero current maximum limited to 60 s switching at zero current maximum limited to 60 s switching at zero current maximum limited to 60 s switching at zero current maximum limited to 60 s switching frequency at DC operating frequency at AC-1 maximum 1 000 1/h 	-	
 limited to 10 s switching at zero current maximum limited to 30 s switching at zero current maximum limited to 60 s switching at zero current maximum limited to 60 s switching at zero current maximum 186 A; Use minimum cross-section acc. to AC-1 rated value 152 A; Use minimum cross-section acc. to AC-1 rated value 152 A; Use minimum cross-section acc. to AC-1 rated value 152 A; Use minimum cross-section acc. to AC-1 rated value 152 A; Use minimum cross-section acc. to AC-1 rated value 152 A; Use minimum cross-section acc. to AC-1 rated value 152 A; Use minimum cross-section acc. to AC-1 rated value 152 A; Use minimum cross-section acc. to AC-1 rated value 152 A; Use minimum cross-section acc. to AC-1 rated value 150 1/h 	-	
 limited to 30 s switching at zero current maximum limited to 60 s switching at zero current maximum 186 A; Use minimum cross-section acc. to AC-1 rated value 152 A; Use minimum cross-section acc. to AC-1 rated value 152 A; Use minimum cross-section acc. to AC-1 rated value 152 A; Use minimum cross-section acc. to AC-1 rated value 150 1/h operating frequency at AC-1 maximum 1000 1/h 	-	
• limited to 60 s switching at zero current maximum 152 A; Use minimum cross-section acc. to AC-1 rated value no-load switching frequency • at DC • at DC 1 500 1/h operating frequency • at AC-1 maximum • at AC-1 maximum 1 000 1/h	-	
no-load switching frequency 1 500 1/h • at DC 1 500 1/h operating frequency 1 000 1/h	-	
• at DC 1 500 1/h operating frequency 1 000 1/h		152 A; Use minimum cross-section acc. to AC-1 rated value
operating frequency 1 000 1/h		
at AC-1 maximum 1 000 1/h		1 500 1/h
• at AC-2 maximum 750 1/h		
	at AC-2 maximum	750 1/h

• at AC-3 maximum	750 1/h			
• at AC-3e maximum	750 1/h			
• at AC-4 maximum	250 1/h			
Control circuit/ Control				
type of voltage of the control supply voltage	DC			
control supply voltage at DC				
rated value	24 V			
operating range factor control supply voltage rated value of magnet coil at DC				
initial value	0.8			
full-scale value	1.1			
design of the surge suppressor	with varistor			
closing power of magnet coil at DC	5.9 W			
holding power of magnet coil at DC	5.9 W			
closing delay	5.5 W			
• at DC	50 170 ms			
opening delay	30 170 ms			
• at DC	15 17.5 ms			
arcing time	10 10 ms			
control version of the switch operating mechanism	Standard A1 - A2			
Auxiliary circuit	1			
number of NC contacts for auxiliary contacts instantaneous contact	1			
number of NO contacts for auxiliary contacts instantaneous contact	1			
operational current at AC-12 maximum	10 A			
operational current at AC-15				
 at 230 V rated value 	10 A			
 at 400 V rated value 	3 A			
• at 500 V rated value	2 A			
at 690 V rated value	1 A			
operational current at DC-12				
at 24 V rated value	10 A			
 at 48 V rated value 	6 A			
at 60 V rated value	6 A			
at 110 V rated value	3 A			
• at 125 V rated value	2 A			
• at 220 V rated value	1 A			
at 600 V rated value	0.15 A			
operational current at DC-13				
at 24 V rated value	10 A			
at 48 V rated value	2 A			
at 60 V rated value	2 A			
at 110 V rated value	1A			
at 125 V rated value	0.9 A			
at 220 V rated value	0.3 A			
at 600 V rated value	0.1 A			
contact reliability of auxiliary contacts	1 faulty switching per 100 million (17 V, 1 mA)			
UL/CSA ratings				
full-load current (FLA) for 3-phase AC motor				
• at 480 V rated value	34 A			
at 600 V rated value	27 A			
yielded mechanical performance [hp]				
• for single-phase AC motor				
— at 110/120 V rated value	3 hp			
— at 230 V rated value	5 hp			
• for 3-phase AC motor				
— at 200/208 V rated value	10 hp			
— at 220/230 V rated value	10 hp			
	25 hp			
— at 460/480 V rated value	25.00			

— at 575/600 V rated value	25 hp				
contact rating of auxiliary contacts according to UL	A600 / P600				
Short-circuit protection					
design of the fuse link					
 for short-circuit protection of the main circuit 					
- with type of coordination 1 required	gG: 125A (690V,100kA), aM: 50A (690V,100kA), BS88: 125A (415V,80kA)				
— with type of assignment 2 required	gG: 50A (690V,100kA), aM: 25A (690V, 100kA), BS88: 50A (415V, 80kA)				
 for short-circuit protection of the auxiliary switch required 	gG: 10 A (500 V, 1 kA)				
Installation/ mounting/ dimensions					
mounting position	+/-180° rotation possible on vertical mounting surface; can be tilted forward and backward by +/- 22.5° on vertical mounting surface				
fastening method	screw and snap-on mounting onto 35 mm standard mounting rail according to DIN EN 60715				
 side-by-side mounting 	Yes				
height	102 mm				
width	45 mm				
depth	107 mm				
required spacing					
with side-by-side mounting					
— forwards	10 mm				
— upwards	10 mm				
— downwards	10 mm				
— at the side	0 mm				
for grounded parts					
— forwards	10 mm				
— upwards	10 mm				
— at the side	6 mm				
— downwards	10 mm				
for live parts					
— forwards	10 mm				
— upwards	10 mm				
— downwards	10 mm				
— at the side	6 mm				
Connections/ Terminals					
type of electrical connection					
• for main current circuit	screw-type terminals				
for auxiliary and control circuit	screw-type terminals				
at contactor for auxiliary contacts	Screw-type terminals				
of magnet coil	Screw-type terminals				
type of connectable conductor cross-sections					
for main contacts	$2y/(1 - 2.5 mm^2) - 2y/(2.5 - 4.0 mm^2)$				
— solid	$2x (1 2.5 \text{ mm}^2), 2x (2.5 10 \text{ mm}^2)$				
— solid or stranded	$2x (1 \dots 2.5 \text{ mm}^2), 2x (2.5 \dots 10 \text{ mm}^2)$ $2x (4 \dots 2.5 \text{ mm}^2), 2x (2.5 \dots 6 \text{ mm}^2), 4x (10 \text{ mm}^2)$				
 finely stranded with core end processing at AWC cobles for main contacts 	2x (1 2.5 mm ²), 2x (2.5 6 mm ²), 1x 10 mm ²				
at AWG cables for main contacts connectable conductor cross-section for main contacts	2x (16 12), 2x (14 8)				
solid	1 10 mm²				
• stranded	1 10 mm ²				
 finely stranded with core end processing 	1 10 mm ²				
connectable conductor cross-section for auxiliary contacts					
solid or stranded	0.5 2.5 mm²				
 finely stranded with core end processing 	0.5 2.5 mm²				
type of connectable conductor cross-sections					
for auxiliary contacts					
— solid or stranded	2x (0.5 1.5 mm²), 2x (0.75 2.5 mm²)				
 — finely stranded with core end processing 	2x (0.5 1.5 mm ²), 2x (0.75 2.5 mm ²)				
mory stranded with core end processing					

	for auxiliary contacts		2x (20 16), 2	x (18 14)			
AWG number as coo section	ded connectable cond	uctor cross					
 for main contact 	ts		16 8				
for auxiliary contacts		20 14					
Safety related data							
product function							
 mirror contact a 	according to IEC 60947-	4-1	Yes				
 positively driver 5-1 	n operation according to	DIEC 60947-	No				
B10 value with high d	emand rate according t	o SN 31920	450 000				
proportion of dange							
	id rate according to SN		40 %				
	nd rate according to SN		73 %				
31920	low demand rate accord		100 FIT				
IEC 61508	t interval or service life		20 y				
60529	on the front according the front according to		IP20	vortical conta	at from the front		
suitability for use	the front according to	DIEC 60529	linger-sale, lor	ventical conta	ct from the front		
 safety-related s 	witching on		Yes				
 safety-related s 	•		Yes				
Certificates/ approval	-						
General Product Ap							
S	Functional		e	, L		EHL	
EMC	Safety/Safety of Machinery	Declaration of	of Conformity		Test Certificates		
RCM	<u>Type Examination</u> <u>Certificate</u>		EG	E.	Special Test Certific- ate	<u>Type Test Certific-</u> ates/Test Report	
Marine / Shipping							
ABS	BUREAU VERITAS		Re	ovdis gister uis	RINA	RMRS	
other		Dangerous G	Good				
<u>Confirmation</u>	VDE	Transport Info tion	<u>ırma-</u>				
Further information Information- and Downloadcenter (Catalogs, Brochures,)							

Information- and Downloadcenter (Catalogs, Brochures,...) https://www.siemens.com/ic10 Industry Mall (Online ordering system) https://mall.industry.siemens.com/mall/en/en/Catalog/product?mlfb=3RT2028-1DB40 Cax online generator

http://support.automation.siemens.com/WW/CAXorder/default.aspx?lang=en&mlfb=3RT2028-1DB40

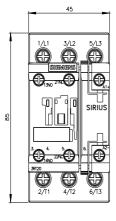
Service&Support (Manuals, Certificates, Characteristics, FAQs,...) https://support.industry.siemens.com/cs/ww/en/ps/3RT2028-1DB40

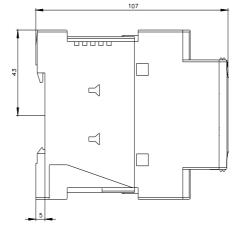
Image database (product images, 2D dimension drawings, 3D models, device circuit diagrams, EPLAN macros, ...) http://www.automation.siemens.com/bilddb/cax_de.aspx?mlfb=3RT2028-1DB40&lang=en

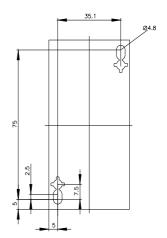
Characteristic: Tripping characteristics, I²t, Let-through current

https://support.industry.siemens.com/cs/ww/en/ps/3RT2028-1DB40/char

Further characteristics (e.g. electrical endurance, switching frequency) http://www.automation.siemens.com/bilddb/index.aspx?view=Search&mlfb=3RT2028-1DB40&objecttype=14&gridview=view1







last modified:

6/2/2022 🖸