ARFS-3001-XX

Switching Power Supply

30 WATT / SINGLE OUTPUT

KEY FEATURES:

- 30 Watts output Power
- 24 and 5 VDC Single Output
- Open Frame Package measuring only 2" x 4" x 1.2"
- 87% Efficiency typical
- High Reliability in excess of 300,0000 Hours
- International Safety Approvals
- Class B Radiated and Conducted Emissions
- 3 Year Warranty



MODEL	Output Voltage (V)	Regulation	Maximum Current (A)	Ripple/Noise (mVp-p)	Standby (Vsb)
ARFS-3001-05	+5.0	+/- 2%	6.0	100	N/A
ARFS-3001-24	+24.0	+/- 2%	1.25	480	N/A

INPUT SPECIFICATIONS		
Input Voltage	90 – 264 VAC	
Input Frequency	47 – 63 Hz	
Input Current	Maximum 1.5A @ 115 VAC	
Inrush Current	max 50A @ 230 VAC	
Input Protection	Fuse	
Leakage Currrent	Maximum 1 mA	
Power Factor Correction	Active PFC to meet or exceed EN61000- 3-2	

PROTECTION	
Overvoltage	Latch-mode (Cycle AC input)
Overpower	Latch-mode (Cycle AC input)
Short Circuit	Latch-mode (Cycle AC input)

OUTPUT SPECIFICATIONS		
Setpoint Accuracy	+/- 1%	
Total Output Power	30W	
Hold-up Time	10ms @ 115Vac	
Efficiency	87% typical	
Minimum Load	No minimum load	
Isolation (HiPot)	1500 VAC Input to Ground	

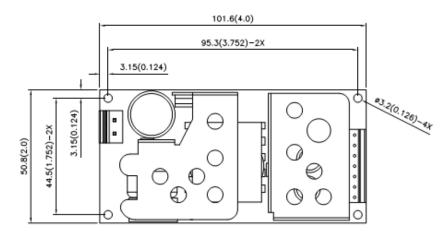
ENVIRONMENT SPECIFICATIONS		
Operating Temperature	0 $^{\circ}$ C to +70 $^{\circ}$ C Derate linearly above 50 $^{\circ}$ C to 50% load @ 70 $^{\circ}$ C	
Storage Temperature	-40 °C to +85 °C	
Forced Air Cooling	15CFM from AC to DC side	
MTBF	300 kHrs at 25 °C (Telcordia SR-322)	
Shock	Storage: 30G , 11ms, 1/2 sine wave pulse, 6 axis Operation: 5G , 11ms, 1/2 sine wave pulse, 6 axis	
Vibration	2G rms, 5Hz to 500kHz, 3 axis	



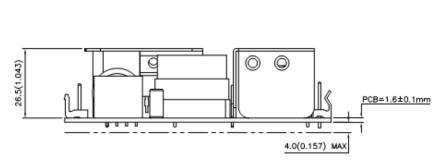
DATASHEET

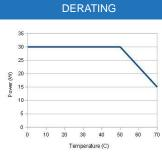
COMPLIANCE	
EMI	FCC Class B / EN55022 Class B under all rated input and load conditions
Electrostatic Discharge	EN61000-4-2: Contact Discharge- Contact discharge in 2kV increments to 6kV for metallic surfaces including connector bodies. 10 discharges pretest point at each voltage: 5 positive polarity and 5 negative polarity. Air discharge – Air discharge in 2kV increments to 8kV for scams and non-metallic user accessible surfaces. 10 discharges pretest point at each voltage: 5 positive polarity and 5 negative polarity.
Radiated Susceptibility	EN61000-4-3: Electromagnetic Field Strength 3V/m
EFT / Bursts	EN61000-4-4: Direct Coupling Line to Ground Reference Plane: 1KV increments up to 2kv for a minimum of 1 min. at each voltage. Direct Coupling Neutral to Ground Reference Plane: 1kV increments up to 2kV for a minimum of 1 min. at each voltage. Direct Coupling Ground to Ground Reference Plane: 1kV increments up to 2kV for a minimum of 1 min. at each voltage
Surges	EN61000-4-5: The peak value of the bi-directional surge waveform shall be 2kV for common mode and 1kV for differential modes of transient surge injection. No unsafe operation or no user noticeable degradation is allowed under any condition.
Conducted Immunity	EN610000-4-6: 0.15~800MHz, 10V, 80% AM
Voltage Dips	EN61000-4-10: 95% Dip & 10ms, 30% Dip & 500mS
Voltage Interruptions	EN61000-4-11, 95% reduction, 5s
Fluctuations & Flicker	EN61000-3-3
Harmonic Distortion	EN61000-3-2 Class D
Safety Certifications	cTUVus UL60950-1, CB Report IEC 60950-1

Typical Outline Drawing: (REFER TO PRODUCT MECHANICAL DRAWING FOR COMPLETE INFORMATION)



CONNECTORS				
CONNECTORS				
Conn.	Pin	Signal		
A1	1	AC Neutral		
	2	AC Line		
CN2	1	N/A		
	2	5V / 24V		
	3	5V / 24V		
	4	5V / 24V		
	4	GND		
	4	GND		
	4	GND		





Aras Power Technologies 371 Fairview Way Milpitas, CA 95035 | Phone: (408) 935-8877 | sales@arastech.com