**Customer Part Number: KB817** 

# Kingbright

#### **PHOTOCOUPLER**

GENERAL PURPOSE HIGH ISOLATION VOLTAGE SINGLE TRANSISTOR TYPE PHOTOCOUPLER SERIES

#### **FEATURES**

- 1. High isolation voltage between input and output (Viso=5000 Vrms).
- 2.Compact dual-in-line package

KB817:1-channel type

- 3. Recognized by UL and CUL, file NO.E225308.
- 4. Approved by VDE 0884 Teil2(NO:40006364)

(Creepage distance between input and output:7mm or more).

5.RoHS compliant.

#### DESCRIPTION

- 1.The KB817 (1-channel) is optically coupled isolators containing a GaAS light emitting diode and an NPN silicon phototransistor.
- 2. The lead pitch is 2.54mm.
- 3. Solid insulation thickness between emitting diode and output phototransistor:>=0.6mm.

#### **APPLICATIONS**

- 1.Computer terminals.
- 2. Registers, copiers, automatic vending machines.
- 3. System appliances, measuring instruments.
- 4. Programmable logic controller.
- 5. Signal transmission between circuits of different potentials and impedances.





SPEC NO: DSAP7033 REV NO: V.1 DATE: MAY/15/2019 PAGE: 1 OF 9
APPROVED: Wynec CHECKED: Tracy Deng DRAWN: L.T.Zhang ERP: 1205000006

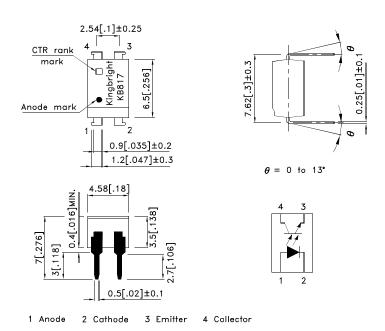
**Customer Part Number: KB817** 

# Kingbright

### **PHOTOCOUPLER**

### \*PACKAGE DIMENSIONS (UNIT:mm) DIP Type

TOLERANCE: ±0.5[±0.02] UNLESS OTHERWISE NOTED.



### \*Absolute Maximum Ratings (Ta=25°C)

	Parameter	Symbol	Rating	Unit
Input	Forward current	I <sub>F</sub>	50	mA
	Reverse voltage	V <sub>R</sub>	6	V
	Power dissipation	Р	70	mW
Output	Collector-emitter voltage	V <sub>CEO</sub>	35	V
	Emitter-collector voltage	V <sub>ECO</sub>	6	V
	Collector current	I <sub>c</sub>	50	mA
	Collector power dissipation	P <sub>c</sub>	150	mW
Total pov	ver dissipation	Ptot	200	mW
*1 Isolatio	n voltage	Viso	5000	Vrms
Operating temperature		Topr	-30~+100	°C
Storage	temperature	Tstg	-55~+125	°C
<sup>12</sup> Soldering temperature		Tsol	260	°C

<sup>\*1 40</sup> to 60% RH,AC for 1 minute.

SPEC NO: DSAP7033 REV NO: V.1 DATE: MAY/15/2019 PAGE: 2 OF 9
APPROVED: Wynec CHECKED: Tracy Deng DRAWN: L.T.Zhang ERP: 1205000006

<sup>\*2</sup> For 10 seconds.

<sup>\*3</sup> Relative humidity levels maintained between 40% and 60% in production area are recommended to avoid the build-up of static electricity – Ref JEDEC/JESD625-A and JEDEC/J-STD-033.

**Customer Part Number: KB817** 



### **PHOTOCOUPLER**

### \*Electro-optical Characteristics

	Parameter		Symbol	Conditions	Min.	Тур.	Max.	Unit
Input	Forward voltage		VF	I=20mA		1.2	1.4	V
	Peak forward voltage		VFM	Iғм=0.5A			3.0	V
	Reverse current		<b>l</b> R	VR=4V			10	μΑ
Output	Collector dark cur	rent	ICEO	Vce=20V,IF=0mA			10 <sup>-7</sup>	Α
Transfer charact- eristics	*1Current transfer	ratio	CTR	IF=5mA,VcE=5V	50		600	%
	Collector-emitter s	aturation voltage	VCE(sat)	IF=20mA, Ic=1mA		0.1	0.2	V
	Cut-off frequency		fc	VcE=5V, lc=2mA RL=100Ω,-3dB		80		KHz
	Response time   Rise time   Fall time	Rise time	tr	VcE=2V, lc=2mA RL=100Ω		4	18	μS
		Fall time	tf			3	18	μ\$

<sup>\*1</sup> Classification table of current transfer ratio is shown below.

$$CTR = \frac{Ic}{I_F} X 100\%$$

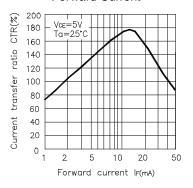
Model No.	Rank mark	CTR(%)
KB817L	L	50 to 100
KB817A	А	80 to 160
KB817B	В	130 to 260
KB817C	С	200 to 400
KB817D	D	300 to 600
KB817AB	A or B	80 to 260
KB817BC	B or C	130 to 400
KB817CD	C or D	200 to 600
KB817AC	A,B or C	80 to 400
KB817BD	B,C or D	130 to 600
KB817AD	A,B,C or D	80 to 600
KB817	L,A,B,C,D or No mark	50 to 600

SPEC NO: DSAP7033 APPROVED: Wynec REV NO: V.1 CHECKED: Tracy Deng DATE: MAY/15/2019 DRAWN: L.T.Zhang PAGE: 3 OF 9 ERP: 1205000006 **Customer Part Number: KB817** 

# Kingbright

### **PHOTOCOUPLER**

Fig. 1 Current Transfer Ratio vs. Forward Current



500 Ta=75°C

Fig. 2 Forward Current vs.

Forward voltage

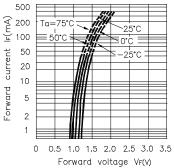


Fig. 3 Collector Current vs. Collector-emitter Voltage

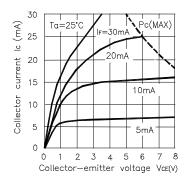


Fig. 4 Relative Current Transfer Ratio vs. Ambient Temperature

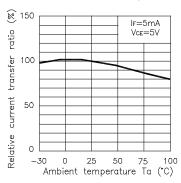


Fig. 5 Collector-emitter Saturation Voltage vs. Ambient Temperature

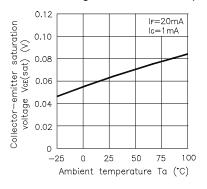
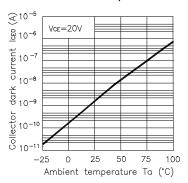


Fig. 6 Collector Dark Current vs. Ambient Temperature



SPEC NO: DSAP7033 **REV NO: V.1 DATE: MAY/15/2019** PAGE: 4 OF 9 APPROVED: Wynec **CHECKED: Tracy Deng** DRAWN: L.T.Zhang ERP: 1205000006

**Customer Part Number: KB817** 

# Kingbright

### **PHOTOCOUPLER**

Fig. 7 Forward Current vs.

Ambient Temperature

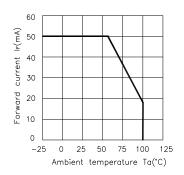


Fig. 8 Collector Power Dissipation vs.
Ambient Temperature

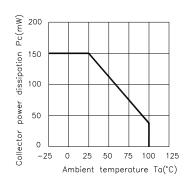
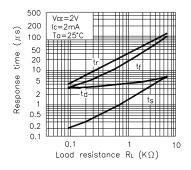


Fig. 9 Response Time vs. Load Resistance



**Test Circuit for Response Time** 

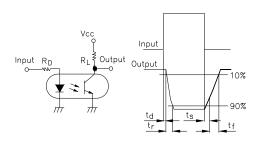
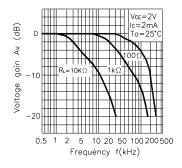
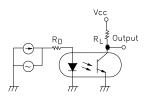


Fig. 10 Frequency Response



**Test Circuit for Frequency Response** 



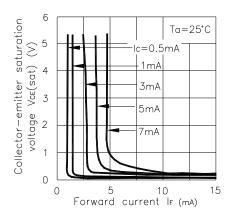
SPEC NO: DSAP7033 REV NO: V.1 DATE: MAY/15/2019 PAGE: 5 OF 9
APPROVED: Wynec CHECKED: Tracy Deng DRAWN: L.T.Zhang ERP: 1205000006

**Customer Part Number: KB817** 

# Kingbright

### **PHOTOCOUPLER**

Fig. 11 Collector-emitter Saturation Voltage vs. Forward Current



### \*NOTES ON HANDLING

#### 1.Recommended soldering conditions (Dip soldering)

#### (1) Dip soldering

Temperature 260 °C or below (molten solder temperature)

Time Less than 10 seconds.

Cycle One cycle allowed to be dipped in solder including plastic mold portion.

Flux Rosin flux containing small amount of chorine

(The flux with a maximum chlorine content of 0.2 Wt % is recommended.)

#### (2) Cautions

Fluxes

Avoid removing the residual flux with freon-based and chlorine-based cleaning solvent.

#### 2. Cautions regarding noise

Be aware that power is suddenly into the componment any surge current may cause damage happen, even if the voltage is within the absolute maximum ratings.

SPEC NO: DSAP7033 REV NO: V.1 DATE: MAY/15/2019 PAGE: 6 OF 9

APPROVED: Wynec CHECKED: Tracy Deng DRAWN: L.T.Zhang ERP: 1205000006

**Customer Part Number: KB817** 

# Kingbright

### **PHOTOCOUPLER**

#### **CAUTION**

Within this device there exists GaAs (Gallium Arsenide) material which is a harmful substance if ingested.

GaAs dust and fumes are toxic. Do not break, cut or pulverize the product, or use chemicals to dissolve them.

#### RESTRICTIONS ON PRODUCT USE

- The information in this document is subject to change without notice. Before using this document, please confirm that this is the latest version. Not all devices / types available in every country.
- We are mention about our product quality stablity, semiconductor devices in general can malfunction or fail due to their inherent electrical sensitivity and vulnerability to physical stress. It is the responsibility of the buyer, when utilizing KINGBRIGHT products, to observe standards of safety, and to a avoid situations in which a malfunction or failure of a KINGBRIGHT product could cause loss of human life, bodily injury or damage to property. In developing your designs, please ensure that KINGBRIGHT products are used within specified operating ranges as set forth in the most recent products specifications.

SPEC NO: DSAP7033 REV NO: V.1 DATE: MAY/15/2019 PAGE: 7 OF 9
APPROVED: Wynec CHECKED: Tracy Deng DRAWN: L.T.Zhang ERP: 1205000006

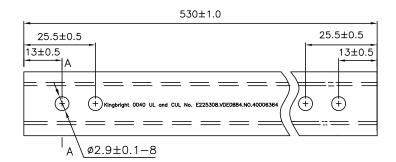
**Customer Part Number: KB817** 

# Kingbright

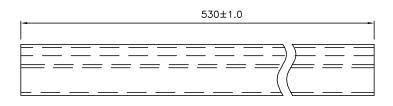
### **PHOTOCOUPLER**

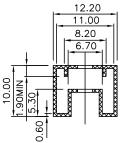
Dimension of Tube

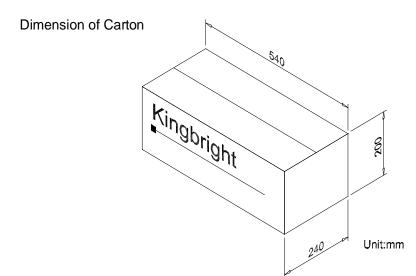
 $\label{eq:tolerance: \pm 0.4[\pm 0.012] UNLESS OTHERWISE NOTED.} Unit:mm$ 



A-A Side view







#### \*ORDERING INFORMATION

Part Number	Package	Package Style	
KB817	4-pin DIP	100pcs/each tube	

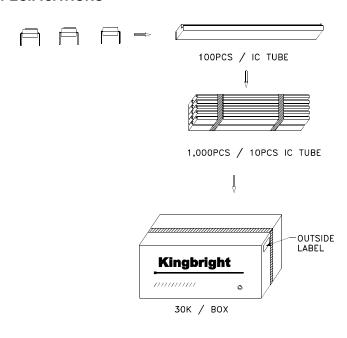
SPEC NO: DSAP7033 APPROVED: Wynec REV NO: V.1 CHECKED: Tracy Deng DATE: MAY/15/2019 DRAWN: L.T.Zhang PAGE: 8 OF 9 ERP: 1205000006


**Customer Part Number: KB817** 

# Kingbright

#### **PHOTOCOUPLER**

#### **PACKING & LABEL SPECIFICATIONS**





#### Terms and conditions for the usage of this document

- 1. The information included in this document reflects representative usage scenarios and is intended for technical reference only.
- 2. The part number, type, and specifications mentioned in this document are subject to future change and improvement without notice. Before production usage customer should refer to the latest datasheet for the updated specifications.
- When using the products referenced in this document, please make sure the product is being operated within the environmental and electrical limits specified in the datasheet. If customer usage exceeds the specified limits, Kingbright will not be responsible for any subsequent issues.
- 4. The information in this document applies to typical usage in consumer electronics applications. If customer's application has special reliability requirements or have life-threatening liabilities, such as automotive or medical usage, please consult with Kingbright representative for further assistance.
- 5. The contents and information of this document may not be reproduced or re-transmitted without permission by Kingbright.
- 6. All design applications should refer to Kingbright application notes available at https://www.KingbrightUSA.com/ApplicationNotes

SPEC NO: DSAP7033 REV NO: V.1 DATE: MAY/15/2019 PAGE: 9 OF 9

APPROVED: Wynec CHECKED: Tracy Deng DRAWN: L.T.Zhang ERP: 1205000006