

# **Accessories - Miniature power relay**

Sockets

Plug-in modules

Retaining clip

DIN-Rail mountable



# Sockets - ES15 series

# **Technical data**

#### 1. Function

Plug-in sockets for mounting miniature power relays series RM (all Sockets) and RA (ES15/4N only) on DIN-Rail TS 35. Complementary plug-in slot for additional modules and retaining clip.

#### 2. Mechanical design

Self-extinguishing plastic housing

Mounted on DIN-Rail TS 35 according to EN 60715

Mounting position: any

Shockproof terminal connection according to VBG4 (Philips Gr.1

required), IP rating IP20

Initial torque: 0.7Nm

Terminal capacity:

- 1 x 0.5 to 2.5mm² with/without multicore cable end
- 1 x 4mm² without multicore cable end
- 2 x 0.5 to 1.5mm² with/without multicore cable ends
- 2 x 2.5mm² flexible without multicore cable ends

## 3. Electrical data

Rated voltage: 300VAC Overvoltage resistance: >3000V

4. Ambient conditions

Ambient temperature: -40°C to 85°C Relative humidity: 15% to 85%

### 5. Montage

After fixing the socket on DIN rail the optional retaining clip has to be fixed on the socket. Next the optional plug-in module has to be inserted. At last the relay can be placed and locked by the relaining clip.

### 6. Plug-in modules

Modul	Function
M21P	recovery diode 6-220VDC (+A2, -A1)
M21N	recovery diode 6-220VDC (-A2, +A1)
M31R	LED and recovery diode 6-24VDC (+A2, -A1)
M41R	LED and recovery diode 6-24VDC (-A2, +A1)
M53	RC-element 110-230VAC
M61R	LED 6-24V AC/DC
M71	Varistor 24VAC/DC
M73	Varistor 230VAC/DC
M63R	LED 110-230V AC/DC
M93G	Varistor and LED 110VAC to 230VAC
Type 102	Leakage resistance 110VAC to 230VAC

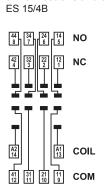
### 7. Retaining clip

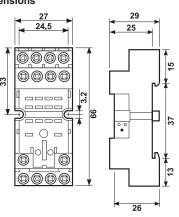
HB/ES15 Plastic clip HB/RM-RA Metal clip

# 8. Designation label

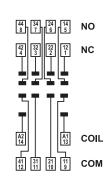
Included.

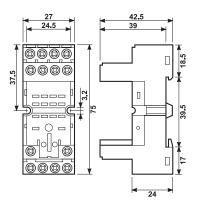
### 9. Connections and dimensions



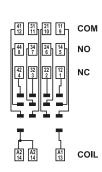


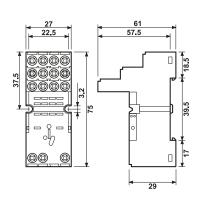
ES 15/4N





ES 15/4S





# Sockets - RSS214 series

## **Technical data**

### 1. Function

Plug-in socket for mounting miniature power relays series RM and RA on DIN-Rail TS 35. Complementary plug-in slot for additional modules and retaining clip.

### 2. Mechanical design

Self-extinguishing plastic housing

Mounted on DIN-Rail TS 35 according to EN 60715

Mounting position: any

Shockproof terminal connection according to VBG4 (Philips Gr.1),

IP rating IP20

Initial torque: 0.7Nm

Terminal capacity:

1 x 0.5 to 2.5mm² with/without multicore cable end

1 x 4mm² without multicore cable end

2 x 0.5 to 1.5mm² with/without multicore cable end

2 x 2.5mm² flexibel without multicore cable end

### 3. Electrical data

Rated voltage: 300VAC Overvoltage resistance: >3000V

#### 4. Ambient conditions

Ambient temperature: -25°C to 100°C Relative humidity: 15% to 85%

#### 5. Mounting

After fixing the socket on DIN rail the retaining clip has to be fixed on the socket. Next the optional plug-in module has to be inserted. At last the relay can be placed and locked by the retaining clip.

### 6. Plug-in modules

Modul	Function
EM03	RC-element 110-230VAC
EM04	Varistor 24VAC
EM05	Varistor 230VAC
EM10	LED 110-230V AC
EM11	LED 6-24V AC/DC
EM12	LED+Diode 6-24V DC (+A1)

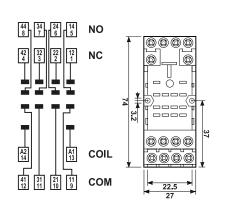
### 7. Retaining clip

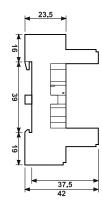
HB/RSS214 Metal clip

### 8. Designation label

Included

#### 9. Connections and dimensions





### TELE Haase Steuergeräte Ges.m.b.H.

Vorarlberger Allee 38 A-1230 Wien, AUSTRIA

RELEASE 2016/12

Subject to alterations and errors

