SIEMENS

Data sheet

3RT2026-2AP00



power contactor, AC-3 25 A, 11 kW / 400 V 1 NO + 1 NC, 230 V AC, 50 Hz 3-pole, Size S0 Spring-type terminal

product brand name	SIRIUS
product designation	Power contactor
product type designation	3RT2
General technical data	
size of contactor	SO
product extension	
 function module for communication 	No
auxiliary switch	Yes
power loss [W] for rated value of the current	
 at AC in hot operating state 	5.7 W
 at AC in hot operating state per pole 	1.9 W
without load current share typical	9.8 W
insulation voltage	
 of main circuit with degree of pollution 3 rated value 	690 V
 of auxiliary circuit with degree of pollution 3 rated value 	690 V
surge voltage resistance	
 of main circuit rated value 	6 kV
 of auxiliary circuit rated value 	6 kV
maximum permissible voltage for safe isolation between coil and main contacts according to EN 60947-1	400 V
shock resistance at rectangular impulse	
• at AC	8,3g / 5 ms, 5,3g / 10 ms
shock resistance with sine pulse	
• at AC	13,5g / 5 ms, 8,3g / 10 ms
mechanical service life (switching cycles)	
 of contactor typical 	10 000 000
 of the contactor with added electronically optimized auxiliary switch block typical 	5 000 000
 of the contactor with added auxiliary switch block typical 	10 000 000
reference code according to IEC 81346-2	Q
Substance Prohibitance (Date)	10/01/2009
Ambient conditions	
installation altitude at height above sea level maximum	2 000 m
ambient temperature	
 during operation 	-25 +60 °C
during storage	-55 +80 °C
relative humidity minimum	10 %
relative humidity at 55 °C according to IEC 60068-2-30 maximum	95 %

Main circuit	
number of poles for main current circuit	3
number of NO contacts for main contacts	3
operating voltage	
 at AC-3 rated value maximum 	690 V
 at AC-3e rated value maximum 	690 V
operational current	
 at AC-1 at 400 V at ambient temperature 40 °C rated value 	40 A
• at AC-1	
 — up to 690 V at ambient temperature 40 °C rated value 	40 A
— up to 690 V at ambient temperature 60 °C rated value	35 A
• at AC-3	
— at 400 V rated value	25 A
— at 500 V rated value	18 A
— at 690 V rated value	13 A
• at AC-3e	
— at 400 V rated value	25 A
— at 500 V rated value	18 A
— at 690 V rated value	13 A
• at AC-4 at 400 V rated value	15.5 A
 at AC-5a up to 690 V rated value 	35.2 A
• at AC-5b up to 400 V rated value	20.7 A
• at AC-6a	
 up to 230 V for current peak value n=20 rated value 	20.2 A
 up to 400 V for current peak value n=20 rated value 	20.2 A
 — up to 500 V for current peak value n=20 rated value 	20.2 A
 up to 690 V for current peak value n=20 rated value 	12.9 A
 at AC-6a up to 230 V for current peak value n=30 rated value 	13.5 A
— up to 400 V for current peak value n=30 rated value	13.5 A
 — up to 500 V for current peak value n=30 rated value 	13.5 A
up to 690 V for current peak value n=30 rated value	13 A
minimum cross-section in main circuit at maximum AC-1 rated value operational current for approx. 200000 operating	10 mm ²
cycles at AC-4	
at 400 V rated value	9 A
• at 690 V rated value	9 A
operational current	
• at 1 current path at DC-1	
— at 24 V rated value	35 A
— at 110 V rated value	4.5 A
— at 220 V rated value	1A
— at 440 V rated value	0.4 A
— at 600 V rated value	0.25 A
 with 2 current paths in series at DC-1 	
- at 24 V rated value	35 A
— at 110 V rated value	35 A 35 A
— at 220 V rated value	5 A
— at 440 V rated value	1A
— at 600 V rated value	0.8 A
 with 3 current paths in series at DC-1 	

- at 24 V rated value 35 Å - at 22 V rated value 35 Å - at 22 V rated value 35 Å - at 24 V rated value 29 Å - at 24 V rated value 29 Å - at 24 V rated value 29 Å - at 24 V rated value 20 Å - at 24 V rated value 20 Å - at 24 V rated value 20 Å - at 24 V rated value 0.00 Å - at 24 V rated value 0.00 Å - at 240 V rated value 0.16 Å - at 240 V rated value 0.16 Å - at 240 V rated value 0.16 Å - at 240 V rated value 0.6 Å - at 230 V rated value 0.6 Å - at 230 V rated value 0.6 Å - at 230 V rated value 1.1 kW - at 230 V rated value 5.5 kW - at 230 V rated value 1.1 kW						
 af 20 Y rady value af 85 Å af 800 Y rady value <li< td=""><td>— at 24 V rated value</td><td>35 A</td></li<>	— at 24 V rated value	35 A				
- all 440 Yradd value29.A- all 420 Yradd value14.A- all 24V radd value20.A- all 14V radd value20.A- all 24V radd value20.A- all 24V radd value0.09 A- all 250 Yradd value0.09 A- all 24V radd value0.09 A- all 250 Yradd value0.09 A- all 24V radd value0.09 A- all 24V radd value0.09 A- all 24V radd value0.5A- all 24V radd value0.6A- all 24V radd value0.6A- all 24V radd value0.6A- all 230 Vradd value0.6A- all 230 Vradd value11KW- all 230 Vradd value11KW <td< td=""><td></td><td colspan="5">35 A</td></td<>		35 A				
• at 1 current path at DC-3 at DC-5- at 24 V rade Value25 A- at 25 V rade Value25 A- at 20 V rade Value0.99 A- at 20 V rade Value0.99 A- at 20 V rade Value0.99 A- at 24 V rade Value35 A- at 25 V rade Value35 A- at 26 V rade Value0.16 A- at 27 V rade Value0.16 A- at 26 V rade Value0.16 A- at 27 V rade Value35 A- at 26 V rade Value0.16 A- at 27 V rade Value0.6 A- at 27 V rade Value0.6 A- at 27 V rade Value10 A- at 27 V rade Value10 A- at 28 V rate Value10 A- at 29 V rate Value10 A- at 20 V rated Value10 A- at 20 V rated Value16 A- at 20 V rated Value11 KW- at 20 V rated Value12 KVA- at 20 V rated Value13 KVA- at 20 V rated Value13 KVA- at 20 V rated Value13 KVA- at 20 V rated Value14 KVA- at 20 V rated Value12 KVA- at 20 V rated Value13 KVA- at 20 V rated Value13 KVA- at 20 V rated Value <td>— at 440 V rated value</td> <td colspan="5"></td>	— at 440 V rated value					
- at 20 V rated value20 A- at 100 V rated value2.5 A- at 420 V rated value0.09 A- at 440 V rated value0.09 A- at 420 V rated value0.06 A- at 420 V rated value35 A- at 24 V rated value35 A- at 240 V rated value36 A- at 250 V rated value0.6 A- at 250 V rated value0.6 A- at 260 V rated value0.6 A- at 270 V rated value10 A- at 280 V rated value11 kW- at 200 V rated value55 kW- at 200 V rated value11 kW- at 200 V rated value11 kW- at 200 V rated value12 kW- at 200 V rated value13 kVA- at 200 V rated value n=20 rated value14 kW- at 690 V rated value n=20 rated value15 kVA- at 690 V rated value n=20 rated value15 kVA- at 690 V fracternet paek value n=20 rated		1.4 A				
-25 Å-at 200 V rated value0.00 Å-at 440 V rated value0.00 Å-at 600 V rated value0.00 Å-at 600 V rated value0.00 Å-at 600 V rated value35 Å-at 200 V rated value0.16 Å-at 700 V rated value0.16 Å-at 600 V rated value0.16 Å-at 600 V rated value0.16 Å-at 400 V rated value0.16 Å-at 400 V rated value0.6 Å-at 400 V rated value0.6 Å-at 20 V rated value0.6 Å-at 20 V rated value0.6 Å-at 20 V rated value10 Å-at 20 V rated value11 KW-at 60 V rated value55 KW-at 60 V rated value11 KW-at 60 V rated value11 KW-at 60 V rated value55 KW-at 60 V rated value55 KW-at 60 V rated val	 at 1 current path at DC-3 at DC-5 					
- at 200 Y rated value1 A- at 440 V rated value0.06 A- at 600 V rated value0.06 A- at 24 V rated value0.06 A- at 24 V rated value0.6 A- at 24 V rated value15 A- at 24 V rated value0.27 A- at 600 V rated value0.27 A- at 600 V rated value0.16 A- at 24 V rated value35 A- at 24 V rated value0.16 A- at 24 V rated value0.6 A- at 20 V rated value0.6 A- at 24 V rated value0.6 A- at 24 V rated value10 A- at 24 V rated value10 A- at 250 V rated value10 A- at 250 V rated value10 A- at 250 V rated value11 KW- at 650 V rated value15 KW- at 650 V rated value16 KWA- at 650 V rated value16 KWA<	— at 24 V rated value					
	— at 110 V rated value	2.5 A				
	— at 220 V rated value	1 A				
• with 2 current paths in series at DC-3 at DC-535 A- at 24 V rated value35 A- at 220 V rated value37 A- at 220 V rated value37 A- at 240 V rated value35 A- at 240 V rated value36 A- at 240 V rated value36 A- at 220 V rated value10 A- at 220 V rated value6 A- at 220 V rated value6 A- at 230 V rated value11 KW- at 400 V rated value11 KW- at 230 V rated value11 KW- at 400 V rated value11 KW- at 600 V rated value11 KW- at 600 V rated value13 KA- at 600 V fract value n=20 rated value13 KA- at	— at 440 V rated value	0.09 A				
	— at 600 V rated value	0.06 A				
	 with 2 current paths in series at DC-3 at DC-5 					
	— at 24 V rated value					
	— at 110 V rated value	15 A				
	— at 220 V rated value	3 A				
 with 3 current paths in series at DC-3 at DC-5 - at 24 V rated value - at 24 V rated value - at 220 V rated value - at 220 V rated value - at 240 V rated value - at 240 V rated value - at 240 V rated value - at 440 V rated value - at 440 V rated value - at 400 V rated value - at 400 V rated value - at 230 V rated value - at 360 V rated value - at 360 V rated value - at 860 V rated value - 1 7 kWA - up to 200 V for current peak value n=30 rated value - 1 5	— at 440 V rated value	0.27 A				
	— at 600 V rated value	0.16 A				
	 with 3 current paths in series at DC-3 at DC-5 					
	— at 24 V rated value					
	— at 110 V rated value	35 A				
	— at 220 V rated value	10 A				
operating power at AC-3 at AC -3e at 500 V rated value at WW at AC -3e at 500 V rated value at WW at AC -3e at 400 V rated value at WW at 500 V rated value at WW at 500 V rated value at WW at 600 V rated value at WW at 400 V rated value at WW at 400 V rated value at WW at 400 V rated value at WW at 600 V rated value at WW at 600 V rated value at WW at 600 V rated value at 400 V rated value at 400 V rated value at 400 V rated value at 600 V for current peak value n=20 rated value at 600 V for current peak value n=20 rated value by to 230 V for current peak value n=20 rated value by to 200 V for current peak value n=20 rated value by to 200 V for current peak value n=30 rated value by to 200 V for current peak value n=30 rated value by to 400 V for current peak value n=30 rated value by to 500 V for current peak value n=30 rated value by to 500 V for current peak value n=30 rated value by to	— at 440 V rated value	0.6 A				
• at AC-35.5 kW- at 230 V rated value11 kW- at 500 V rated value11 kW- at 690 V rated value11 kW- at 690 V rated value11 kW- at 230 V rated value11 kW- at 230 V rated value11 kW- at 230 V rated value11 kW- at 300 V rated value11 kW- at 690 V rated value24 kW- at 690 V rated value7.7 kWoperating apparent power at AC-6a8 kVA- up to 230 V for current peak value n=20 rated value13.9 kVA- up to 230 V for current peak value n=20 rated value15.4 kVAoperating apparent power at AC-6a9.3 kVA- up to 530 V for current peak value n=30 rated value15.4 kVAoperating apparent power at AC-6a9.3 kVA- up to 500 V for current peak value n=30 rated value15.5 kVAshort-time withstand current in cold operating state11 kVA- up to 600 V for current peak value n=30 rated value290 A; Use minimum cross-section acc. to AC-1 rated value- limited to 1 s switching at zero current maximum16 A; Use minimum cross-section acc. to AC-1 rated value- limited to 10 s switching at zero current maximum16 A; Use minimum cross-section acc. to AC-1 rated value- limited to 10 s switching at zero current maximum16 A; Use minimum cross	— at 600 V rated value	0.6 A				
	operating power					
at 400 V rated value11 kW at 500 V rated value11 kW at 600 V rated value11 kW at 230 V rated value5.5 kW at 400 V rated value11 kW at 600 V rated value4.4 kW at 600 V rated value7.7 kWoperating apparent power at AC-6a8 kVA up to 230 V for current peak value n=20 rated value8 kVA up to 230 V for current peak value n=20 rated value15.4 kVA operating apparent power at AC-6a5.3 kVA up to 690 V for current peak value n=30 rated value5.3 kVA up to 690 V for current peak value n=30 rated value5.3 kVA up to 690 V for current peak value n=30 rated value11.6 kVA up to 690 V for current peak value n=30 rated value12.8 kVA up to 690 V for current peak value n=30 rated value12.8 kVA up to 690 V for current peak value n=30 rated value12.8 kVA up to 690 V for current peak value n=30 rated value12.8 kVA et to 600 V for current peak value n=30 rated value12.8 kVA et to 600 V for current peak value n=30 rated value12.8 kVA et to 600 V for current peak value n=30 rated value12.8 kVA et to 600 V for current peak value n=30 rated value12.8 kVA et to 600 V for curren	• at AC-3					
at 500 V rated value11 kW at 690 V rated value11 kW• at AC-3e at 230 V rated value5.5 kW at 400 V rated value11 kW at 500 V rated value11 kW at 630 V rated value7.7 kWoperating apparent power at AC-6a8 kVA up to 530 V for current peak value n=20 rated value up to 500 V for current peak value n=20 rated value up to 500 V for current peak value n=20 rated value up to 500 V for current peak value n=20 rated value up to 530 V for current peak value n=30 rated value up to 530 V for current peak value n=30 rated value up to 530 V for current peak value n=30 rated value up to 530 V for current peak value n=30 rated value up to 530 V for current peak value n=30 rated value up to 530 V for current peak value n=30 rated value up to 530 V for current peak value n=30 rated value up to 530 V for current peak value n=30 rated value up to 530 V for current peak value n=30 rated value up to 500 V for current peak value n=30 rated value up to 40 °C imined to 1 s switching at zero current maximum imined to 1 s switching at zero current maximum imined to 50 s switching at zero current maximum limited to 50 s	— at 230 V rated value	5.5 kW				
at 690 V rated value11 kW• at AC-3e at 230 V rated value55 kW at 400 V rated value11 kW at 690 V rated value7.7 kWoperating apparent power at AC-6a8 kVA up to 230 V for current peak value n=20 rated value13.9 kVA up to 690 V for current peak value n=20 rated value15.4 kVA up to 690 V for current peak value n=30 rated value15.4 kVA up to 500 V for current peak value n=30 rated value9.3 kVA up to 500 V for current peak value n=30 rated value9.3 kVA up to 500 V for current peak value n=30 rated value9.3 kVA up to 500 V for current peak value n=30 rated value9.3 kVA up to 600 V for current peak value n=30 rated value9.3 kVA up to 500 V for current peak value n=30 rated value9.3 kVA up to 600 V for current peak value n=30 rated value9.3 kVA up to 600 V for current peak value n=30 rated value9.3 kVA up to 600 V for current peak value n=30 rated value9.3 kVA up to 600 V for current peak value n=30 rated value10.6 kVA up to 600 V for current peak value n=30 rated value10.6 kVA up to 60° C	— at 400 V rated value	11 kW				
• at AC-3e- at 230 V rated value5.5 kW- at 400 V rated value11 kW- at 600 V rated value4.4 kW- at 600 V rated value7.7 kWoperating apparent power at AC-6a8 kVA- up to 230 V for current peak value n=20 rated value13.9 kVA- up to 500 V for current peak value n=20 rated value15.4 kVA- up to 500 V for current peak value n=20 rated value15.4 kVA- up to 230 V for current peak value n=20 rated value5.3 kVA- up to 230 V for current peak value n=20 rated value15.4 kVA- up to 500 V for current peak value n=20 rated value5.3 kVA- up to 500 V for current peak value n=20 rated value5.3 kVA- up to 500 V for current peak value n=30 rated value5.3 kVA- up to 500 V for current peak value n=30 rated value5.3 kVA- up to 500 V for current peak value n=30 rated value11.6 kVA- up to 500 V for current peak value n=30 rated value15.5 kVA- up to 500 V for current peak value n=30 rated value15.5 kVA- up to 500 V for current peak value n=30 rated value15.5 kVA- up to 500 V for current peak value n=30 rated value15.5 kVA- up to 500 V for current peak value n=30 rated value15.6 kVA- up to 500 V for current peak value n=30 rated value15.4 kVA	— at 500 V rated value	11 kW				
- at 230 V rated value5.5 kW- at 400 V rated value11 kW- at 500 V rated value11 kW- at 690 V rated value11 kW- at 690 V rated value11 kWoperating power for approx. 200000 operating cycles at AC-44.4 kW• at 400 V rated value7.7 kWoperating apparent power at AC-5a8 kVA• up to 230 V for current peak value n=20 rated value8 kVA• up to 500 V for current peak value n=20 rated value13.9 kVA• up to 500 V for current peak value n=20 rated value15.4 kVAoperating apparent power at AC-6a8 kVA• up to 500 V for current peak value n=20 rated value15.4 kVAoperating apparent power at AC-6a8 kVA• up to 500 V for current peak value n=30 rated value5.3 kVA• up to 500 V for current peak value n=30 rated value9.3 kVA• up to 690 V for current peak value n=30 rated value11.6 kVA• up to 690 V for current peak value n=30 rated value15.5 kVA• up to 690 V for current peak value n=30 rated value12.5 kVA• up to 690 V for current peak value n=30 rated value10.6 kVA• up to 690 V for current meak value n=30 rated value12.5 kVA• up to 690 V for current peak value n=30 rated value12.5 kVA• up to 690 V for current peak value n=30 rated value10.6 kVA• up to 690 V for current maximum11.6 kVA• limited to 1 s switching at zero current maximum13.5 kVA• limited to 10 s switching at zero current maximum12.6 kVA• limited to 10 s switching at zero	— at 690 V rated value	11 kW				
at 400 V rated value11 kW at 500 V rated value11 kW at 690 V rated value11 kW at 690 V rated value11 kW at 690 V rated value11 kW• at 400 V rated value4.4 kW• at 690 V rated value4.4 kW• at 690 V rated value7.7 kW• operating apparent power at AC-6a8 kVA• up to 230 V for current peak value n=20 rated value8 kVA• up to 500 V for current peak value n=20 rated value8 kVA• up to 690 V for current peak value n=20 rated value17.4 kVA• up to 500 V for current peak value n=20 rated value5.3 kVA• up to 500 V for current peak value n=30 rated value9.3 kVA• up to 690 V for current peak value n=30 rated value11.6 kVA• up to 690 V for current peak value n=30 rated value11.6 kVA• up to 690 V for current peak value n=30 rated value15.5 kVA• up to 690 V for current peak value n=30 rated value15.5 kVA• up to 690 V for current peak value n=30 rated value12.6 kVA• up to 690 V for current peak value n=30 rated value12.5 kVA• up to 690 V for current peak value n=30 rated value200 A; Use minimum cross-section acc. to AC-1 rated value• limited to 1 s switching at zero current maximum12.8 k; Use minimum cross-section acc. to AC-1 rated value• limited to 10 s switching at zero current maximum12.8 k; Use minimum cross-section acc. to AC-1 rated value• limited to 10 s switching at zero current maximum12.8 k; Use minimum cross-section acc. to AC-1 rated value• limited to 10 s s	• at AC-3e					
at 500 V rated value11 kW at 690 V rated value11 kWoperating power for approx. 200000 operating cycles at AC-411 kW• at 400 V rated value4.4 kW• at 690 V rated value7.7 kWoperating apparent power at AC-6a8 kVA• up to 230 V for current peak value n=20 rated value8 kVA• up to 500 V for current peak value n=20 rated value13.9 kVA• up to 500 V for current peak value n=20 rated value15.4 kVA• up to 690 V for current peak value n=30 rated value5.3 kVA• up to 500 V for current peak value n=30 rated value5.3 kVA• up to 500 V for current peak value n=30 rated value9.3 kVA• up to 500 V for current peak value n=30 rated value11.6 kVA• up to 690 V for current peak value n=30 rated value15.5 kVA• up to 690 V for current peak value n=30 rated value12.8 kVA• up to 690 V for current peak value n=30 rated value12.8 kVA• up to 690 V for current peak value n=30 rated value12.8 kVA• up to 690 V for current peak value n=30 rated value12.8 kVA• up to 690 V for current peak value n=30 rated value200 A; Use minimum cross-section acc. to AC-1 rated value• up to 690 V for current peak value n=10 current maximum12.8 k.VA• limited to 1 s switching at zero current maximum21.8 k.VB eminimum cross-section acc. to AC-1 rated value• limited to 10 s switching at zero current maximum100 A; Use minimum cross-section acc. to AC-1 rated value• limited to 60 s switching at zero current maximum106 A; Use minimum cross-section acc. to	— at 230 V rated value	5.5 kW				
	— at 400 V rated value	11 kW				
operating power for approx. 20000 operating cycles at AC-44.4 kW• at 400 V rated value4.4 kW• at 690 V rated value7.7 kWoperating apparent power at AC-6a8 kVA• up to 230 V for current peak value n=20 rated value8 kVA• up to 500 V for current peak value n=20 rated value13.9 kVA• up to 500 V for current peak value n=20 rated value15.4 kVA• up to 690 V for current peak value n=30 rated value5.3 kVA• up to 230 V for current peak value n=30 rated value9.3 kVA• up to 500 V for current peak value n=30 rated value9.3 kVA• up to 500 V for current peak value n=30 rated value11.6 kVA• up to 600 V for current peak value n=30 rated value15.5 kVA• up to 600 V for current peak value n=30 rated value15.5 kVA• up to 600 V for current peak value n=30 rated value15.5 kVA• up to 600 V for current peak value n=30 rated value12.5 kVA• up to 600 V for current peak value n=30 rated value12.5 kVA• up to 40 °C375 A; Use minimum cross-section acc. to AC-1 rated value• limited to 1 s switching at zero current maximum375 A; Use minimum cross-section acc. to AC-1 rated value• limited to 10 s switching at zero current maximum106 A; Use minimum cross-section acc. to AC-1 rated value• limited to 60 s switching at zero current maximum106 A; Use minimum cross-section acc. to AC-1 rated value• at ACat AC-1 maximum1 000 1/h• at AC-1 maximum1 000 1/h• at AC-1 maximum1 000 1/h	— at 500 V rated value	11 kW				
at AC-4A A W• at 400 V rated value4.4 kW• at 690 V rated value7.7 kWoperating apparent power at AC-6a8 kVA• up to 230 V for current peak value n=20 rated value8 kVA• up to 500 V for current peak value n=20 rated value13.9 kVA• up to 690 V for current peak value n=20 rated value15.4 kVA• up to 500 V for current peak value n=20 rated value5.3 kVA• up to 690 V for current peak value n=30 rated value5.3 kVA• up to 500 V for current peak value n=30 rated value9.3 kVA• up to 500 V for current peak value n=30 rated value9.3 kVA• up to 500 V for current peak value n=30 rated value11.6 kVA• up to 690 V for current peak value n=30 rated value15.5 kVA• up to 690 V for current peak value n=30 rated value15.5 kVA• up to 690 V for current peak value n=30 rated value128 X/A• up to 600 V for current peak value n=30 rated value200 A; Use minimum cross-section acc. to AC-1 rated value• limited to 1 s switching at zero current maximum200 A; Use minimum cross-section acc. to AC-1 rated value• limited to 10 s switching at zero current maximum128 A; Use minimum cross-section acc. to AC-1 rated value• limited to 10 s switching at zero current maximum128 A; Use minimum cross-section acc. to AC-1 rated value• limited to 10 s switching at zero current maximum128 A; Use minimum cross-section acc. to AC-1 rated value• limited to 10 s switching at zero current maximum128 A; Use minimum cross-section acc. to AC-1 rated value• limited to 10 s switching at zero current m	— at 690 V rated value	11 kW				
• at 690 V rated value7.7 kWoperating apparent power at AC-6a8 kVA• up to 230 V for current peak value n=20 rated value8 kVA• up to 400 V for current peak value n=20 rated value13.9 kVA• up to 500 V for current peak value n=20 rated value17.4 kVA• up to 500 V for current peak value n=20 rated value15.4 kVAoperating apparent power at AC-6a5.3 kVA• up to 230 V for current peak value n=30 rated value5.3 kVA• up to 500 V for current peak value n=30 rated value9.3 kVA• up to 500 V for current peak value n=30 rated value11.6 kVA• up to 690 V for current peak value n=30 rated value15.5 kVA• up to 690 V for current peak value n=30 rated value15.5 kVA• up to 690 V for current peak value n=30 rated value11.6 kVA• up to 690 V for current peak value n=30 rated value12.5 kVA• up to 690 V for current peak value n=30 rated value200 A; Use minimum cross-section acc. to AC-1 rated value• up to 690 V for current peak value n=30 rated value200 A; Use minimum cross-section acc. to AC-1 rated value• limited to 1 s switching at zero current maximum299 A; Use minimum cross-section acc. to AC-1 rated value• limited to 10 s switching at zero current maximum128 A; Use minimum cross-section acc. to AC-1 rated value• limited to 10 s switching at zero current maximum128 A; Use minimum cross-section acc. to AC-1 rated value• limited to 10 s switching at zero current maximum128 A; Use minimum cross-section acc. to AC-1 rated value• limited to 60 s switching at zero current maximum106 A;						
operating apparent power at AC-6a8 kVA• up to 230 V for current peak value n=20 rated value8 kVA• up to 400 V for current peak value n=20 rated value13.9 kVA• up to 500 V for current peak value n=20 rated value17.4 kVA• up to 690 V for current peak value n=20 rated value15.4 kVA• up to 230 V for current peak value n=30 rated value5.3 kVA• up to 500 V for current peak value n=30 rated value9.3 kVA• up to 500 V for current peak value n=30 rated value9.3 kVA• up to 500 V for current peak value n=30 rated value11.6 kVA• up to 690 V for current peak value n=30 rated value15.5 kVA• up to 690 V for current peak value n=30 rated value15.5 kVA• up to 500 V for current peak value n=30 rated value15.5 kVA• up to 500 V for current peak value n=30 rated value15.5 kVA• up to 500 V for current peak value n=30 rated value12.6 kVA• up to 690 V for current maximum10.6 VA• limited to 1 s switching at zero current maximum375 A; Use minimum cross-section acc. to AC-1 rated value• limited to 10 s switching at zero current maximum299 A; Use minimum cross-section acc. to AC-1 rated value• limited to 10 s switching at zero current maximum106 A; Use minimum cross-section acc. to AC-1 rated value• limited to 60 s switching at zero current maximum106 A; Use minimum cross-section acc. to AC-1 rated value• limited to 60 s switching at zero current maximum106 A; Use minimum cross-section acc. to AC-1 rated value• limited to 60 s switching at zero current maximum106 A; Use minimum cross-s	• at 400 V rated value	4.4 kW				
• up to 230 V for current peak value n=20 rated value8 kVA• up to 400 V for current peak value n=20 rated value13.9 kVA• up to 500 V for current peak value n=20 rated value17.4 kVA• up to 690 V for current peak value n=20 rated value15.4 kVA• up to 230 V for current peak value n=30 rated value5.3 kVA• up to 200 V for current peak value n=30 rated value9.3 kVA• up to 500 V for current peak value n=30 rated value11.6 kVA• up to 500 V for current peak value n=30 rated value15.5 kVA• up to 500 V for current peak value n=30 rated value15.5 kVA• up to 500 V for current peak value n=30 rated value15.5 kVA• up to 690 V for current peak value n=30 rated value15.5 kVA• up to 500 V for current peak value n=30 rated value15.5 kVA• up to 400 °C375 A; Use minimum cross-section acc. to AC-1 rated value• limited to 1 s switching at zero current maximum290 A; Use minimum cross-section acc. to AC-1 rated value• limited to 10 s switching at zero current maximum128 A; Use minimum cross-section acc. to AC-1 rated value• limited to 60 S switching at zero current maximum106 A; Use minimum cross-section acc. to AC-1 rated value• limited to 61 s switching at zero current maximum106 A; Use minimum cross-section acc. to AC-1 rated value• limited to 62 s witching at zero current maximum106 A; Use minimum cross-section acc. to AC-1 rated value• limited to 63 s witching at zero current maximum106 A; Use minimum cross-section acc. to AC-1 rated value• limited to 63 s witching at zero current maximum106 A; Use mini	• at 690 V rated value	7.7 kW				
• up to 400 V for current peak value n=20 rated value13.9 kVA• up to 500 V for current peak value n=20 rated value17.4 kVA• up to 690 V for current peak value n=20 rated value15.4 kVA• up to 230 V for current peak value n=30 rated value5.3 kVA• up to 400 V for current peak value n=30 rated value9.3 kVA• up to 500 V for current peak value n=30 rated value9.3 kVA• up to 500 V for current peak value n=30 rated value11.6 kVA• up to 690 V for current peak value n=30 rated value15.5 kVA• up to 690 V for current peak value n=30 rated value15.5 kVA• up to 690 V for current peak value n=30 rated value15.5 kVA• up to 40 °C11.6 kVA• up to 40 °C200 A; Use minimum cross-section acc. to AC-1 rated value• limited to 1 s switching at zero current maximum375 A; Use minimum cross-section acc. to AC-1 rated value• limited to 10 s switching at zero current maximum299 A; Use minimum cross-section acc. to AC-1 rated value• limited to 60 s switching at zero current maximum128 A; Use minimum cross-section acc. to AC-1 rated value• limited to 60 s switching at zero current maximum106 A; Use minimum cross-section acc. to AC-1 rated value• limited to 60 s switching at zero current maximum106 A; Use minimum cross-section acc. to AC-1 rated value• limited to 60 s switching at zero current maximum106 A; Use minimum cross-section acc. to AC-1 rated value• limited to 60 s switching at zero current maximum106 A; Use minimum cross-section acc. to AC-1 rated value• at AC5 000 1/h• at AC5 000	operating apparent power at AC-6a					
up to 500 V for current peak value n=20 rated value17.4 kVAup to 690 V for current peak value n=20 rated value15.4 kVAoperating apparent power at AC-6a5.3 kVAup to 230 V for current peak value n=30 rated value9.3 kVAup to 500 V for current peak value n=30 rated value9.3 kVAup to 500 V for current peak value n=30 rated value11.6 kVAup to 690 V for current peak value n=30 rated value15.5 kVAshort-time withstand current in cold operating state up to 40 °C375 A; Use minimum cross-section acc. to AC-1 rated valuelimited to 1 s switching at zero current maximum375 A; Use minimum cross-section acc. to AC-1 rated valuelimited to 1 s switching at zero current maximum200 A; Use minimum cross-section acc. to AC-1 rated valuelimited to 3 s switching at zero current maximum128 A; Use minimum cross-section acc. to AC-1 rated valuelimited to 60 s switching at zero current maximum106 A; Use minimum cross-section acc. to AC-1 rated valuelimited to 60 s switching at zero current maximum106 A; Use minimum cross-section acc. to AC-1 rated valuee at AC5 000 1/hoperating frequency1000 1/he at AC-1 maximum1 000 1/he at AC-2 maximum750 1/h	• up to 230 V for current peak value n=20 rated value	8 kVA				
up to 500 V for current peak value n=20 rated value17.4 kVAup to 690 V for current peak value n=20 rated value15.4 kVAoperating apparent power at AC-6a5.3 kVAup to 230 V for current peak value n=30 rated value9.3 kVAup to 500 V for current peak value n=30 rated value9.3 kVAup to 500 V for current peak value n=30 rated value11.6 kVAup to 690 V for current peak value n=30 rated value15.5 kVAshort-time withstand current in cold operating state up to 40 °C375 A; Use minimum cross-section acc. to AC-1 rated valuelimited to 1 s switching at zero current maximum375 A; Use minimum cross-section acc. to AC-1 rated valuelimited to 1 s switching at zero current maximum200 A; Use minimum cross-section acc. to AC-1 rated valuelimited to 3 s switching at zero current maximum128 A; Use minimum cross-section acc. to AC-1 rated valuelimited to 60 s switching at zero current maximum106 A; Use minimum cross-section acc. to AC-1 rated valuelimited to 60 s switching at zero current maximum106 A; Use minimum cross-section acc. to AC-1 rated valuee at AC5 000 1/hoperating frequency1000 1/he at AC-1 maximum1 000 1/he at AC-2 maximum750 1/h		13.9 kVA				
• up to 690 V for current peak value n=20 rated value15.4 kVAoperating apparent power at AC-6a5.3 kVA• up to 230 V for current peak value n=30 rated value9.3 kVA• up to 400 V for current peak value n=30 rated value9.3 kVA• up to 500 V for current peak value n=30 rated value11.6 kVA• up to 690 V for current peak value n=30 rated value15.5 kVA• up to 690 V for current peak value n=30 rated value15.5 kVA• up to 690 V for current peak value n=30 rated value15.5 kVA• up to 690 V for current peak value n=30 rated value15.5 kVA• limited to 1 s switching at zero current maximum375 A; Use minimum cross-section acc. to AC-1 rated value• limited to 1 s switching at zero current maximum209 A; Use minimum cross-section acc. to AC-1 rated value• limited to 10 s switching at zero current maximum200 A; Use minimum cross-section acc. to AC-1 rated value• limited to 60 s switching at zero current maximum128 A; Use minimum cross-section acc. to AC-1 rated value• limited to 60 s switching at zero current maximum106 A; Use minimum cross-section acc. to AC-1 rated value• limited to 60 s switching at zero current maximum106 A; Use minimum cross-section acc. to AC-1 rated value• limited to 60 s switching at zero current maximum5 000 1/h• at AC-1 maximum1 000 1/h• at AC-1 maximum1 000 1/h• at AC-2 maximum1 000 1/h		17.4 kVA				
operating apparent power at AC-6a5.3 kVA• up to 230 V for current peak value n=30 rated value5.3 kVA• up to 400 V for current peak value n=30 rated value9.3 kVA• up to 500 V for current peak value n=30 rated value11.6 kVA• up to 690 V for current peak value n=30 rated value15.5 kVAshort-time withstand current in cold operating state up to 40 °C375 A; Use minimum cross-section acc. to AC-1 rated value• limited to 1 s switching at zero current maximum • limited to 10 s switching at zero current maximum • limited to 30 s switching at zero current maximum • limited to 60 s switching at zero current maximum • limi		15.4 kVA				
• up to 230 V for current peak value n=30 rated value5.3 kVA• up to 400 V for current peak value n=30 rated value9.3 kVA• up to 500 V for current peak value n=30 rated value11.6 kVA• up to 690 V for current peak value n=30 rated value15.5 kVAshort-time withstand current in cold operating state15.5 kVA• limited to 1 s switching at zero current maximum375 A; Use minimum cross-section acc. to AC-1 rated value• limited to 10 s switching at zero current maximum299 A; Use minimum cross-section acc. to AC-1 rated value• limited to 30 s switching at zero current maximum200 A; Use minimum cross-section acc. to AC-1 rated value• limited to 60 s switching at zero current maximum128 A; Use minimum cross-section acc. to AC-1 rated value• limited to 60 s switching at zero current maximum106 A; Use minimum cross-section acc. to AC-1 rated value• limited to 60 s switching at zero current maximum100 1/h• at AC5 000 1/h• at AC-1 maximum1 000 1/h• at AC-2 maximum750 1/h						
 up to 400 V for current peak value n=30 rated value up to 500 V for current peak value n=30 rated value up to 690 V for current peak value n=30 rated value the KVA short-time withstand current in cold operating state up to 40 °C limited to 1 s switching at zero current maximum limited to 5 s switching at zero current maximum limited to 10 s switching at zero current maximum limited to 30 s switching at zero current maximum limited to 30 s switching at zero current maximum limited to 60 s switching at zero current maximum limited to 60 s switching at zero current maximum limited to 60 s switching at zero current maximum limited to 60 s switching at zero current maximum limited to 60 s switching at zero current maximum limited to 60 s switching at zero current maximum limited to 60 s switching at zero current maximum limited to 60 s switching at zero current maximum limited to 60 s switching at zero current maximum limited to 60 s switching at zero current maximum limited to 60 s switching at zero current maximum limited to 60 s switching at zero current maximum limited to 60 s switching at zero current maximum limited to 60 s switching at zero current maximum limited to 60 s switching at zero current maximum limited to 60 s switching at zero current maximum limited to 60 s switching at zero current maximum limited to 60 s switching at zero current maximum limited to 60 s switching at zero current maximum limited to 60 s switching at zero current maximum limited to 60 s switching at zero current maximum limited to 60 s switching at zero current maximum limited to 60 s switching a		5.3 kVA				
 up to 500 V for current peak value n=30 rated value up to 690 V for current peak value n=30 rated value to 690 V for current peak value n=30 rated value to 690 V for current peak value n=30 rated value to 690 V for current peak value n=30 rated value to 690 V for current peak value n=30 rated value to 690 V for current peak value n=30 rated value to 690 V for current peak value n=30 rated value to 690 V for current peak value n=30 rated value to 690 V for current peak value n=30 rated value to 690 V for current peak value n=30 rated value to 690 V for current peak value n=30 rated value to 690 V for current peak value n=30 rated value to 60 °C to 40 °C<td></td><td>9.3 kVA</td>		9.3 kVA				
short-time withstand current in cold operating state up to 40 °C375 A; Use minimum cross-section acc. to AC-1 rated value• limited to 1 s switching at zero current maximum • limited to 10 s switching at zero current maximum • limited to 30 s switching at zero current maximum • limited to 30 s switching at zero current maximum • limited to 60 s switching at zero current maximum • at AC-1 maximum • at AC-1 maximum • at AC-2 maximum1 000 1/h • 1 000 1/h • 750 1/h		11.6 kVA				
short-time withstand current in cold operating state up to 40 °C375 A; Use minimum cross-section acc. to AC-1 rated value• limited to 1 s switching at zero current maximum • limited to 10 s switching at zero current maximum • limited to 30 s switching at zero current maximum • limited to 30 s switching at zero current maximum • limited to 60 s switching at zero current maximum • at AC-1 maximum • at AC-1 maximum • at AC-2 maximum1 000 1/h • 1 000 1/h • 750 1/h		15.5 kVA				
 limited to 5 s switching at zero current maximum limited to 10 s switching at zero current maximum limited to 30 s switching at zero current maximum limited to 60 s switching at zero current maximum limited to 60 s switching at zero current maximum limited to 60 s switching at zero current maximum limited to 60 s switching at zero current maximum limited to 60 s switching at zero current maximum limited to 60 s switching at zero current maximum limited to 60 s switching at zero current maximum limited to 60 s switching at zero current maximum limited to 60 s switching at zero current maximum limited to 60 s switching at zero current maximum limited to 60 s switching at zero current maximum limited to 60 s switching at zero current maximum limited to 60 s switching at zero current maximum limited to 60 s switching at zero current maximum limited to 60 s switching at zero current maximum limited to 60 s switching at zero current maximum limited to 60 s switching at zero current maximum limited to 60 s switching at zero current maximum limited to 60 s switching at zero current maximum limited to 60 s switching at zero current maximum limited to 60 s switching at zero current maximum limited to 60 s switching at zero current maximum limited to 60 s switching at zero current maximum limited to 60 s switching at zero current maximum limited to 60 s switching at zero current maximum limited to 60 s switching at zero current maximum limited to 60 s switching at zero current maximum limited to 60 s switching at zero current maximum limited to 60 s switching at zero current maximum<td>short-time withstand current in cold operating state</td><td></td>	short-time withstand current in cold operating state					
 limited to 10 s switching at zero current maximum limited to 30 s switching at zero current maximum limited to 60 s switching at zero current maximum limited to 60 s switching at zero current maximum 128 A; Use minimum cross-section acc. to AC-1 rated value 106 A; Use minimum cross-section acc. to AC-1 rated value 106 A; Use minimum cross-section acc. to AC-1 rated value 106 A; Use minimum cross-section acc. to AC-1 rated value 106 A; Use minimum cross-section acc. to AC-1 rated value 106 A; Use minimum cross-section acc. to AC-1 rated value 106 A; Use minimum cross-section acc. to AC-1 rated value 106 A; Use minimum cross-section acc. to AC-1 rated value 106 A; Use minimum cross-section acc. to AC-1 rated value 1000 1/h at AC-2 maximum 750 1/h 	 limited to 1 s switching at zero current maximum 	375 A; Use minimum cross-section acc. to AC-1 rated value				
• limited to 30 s switching at zero current maximum • limited to 60 s switching at zero current maximum128 A; Use minimum cross-section acc. to AC-1 rated value 106 A; Use minimum cross-section acc. to AC-1 rated valueno-load switching frequency • at AC5000 1/hoperating frequency • at AC-1 maximum1000 1/hot AC-2 maximum750 1/h	 limited to 5 s switching at zero current maximum 	299 A; Use minimum cross-section acc. to AC-1 rated value				
• limited to 60 s switching at zero current maximum106 A; Use minimum cross-section acc. to AC-1 rated valueno-load switching frequency5 000 1/h• at AC5 000 1/h• at AC-1 maximum1 000 1/h• at AC-2 maximum750 1/h	 limited to 10 s switching at zero current maximum 					
no-load switching frequency• at AC5 000 1/hoperating frequency• at AC-1 maximum1 000 1/h• at AC-2 maximum750 1/h	 limited to 30 s switching at zero current maximum 					
• at AC5 000 1/hoperating frequency1 000 1/h• at AC-1 maximum1 000 1/h• at AC-2 maximum750 1/h	 limited to 60 s switching at zero current maximum 	106 A; Use minimum cross-section acc. to AC-1 rated value				
operating frequency• at AC-1 maximum1 000 1/h• at AC-2 maximum750 1/h	no-load switching frequency					
• at AC-1 maximum 1 000 1/h • at AC-2 maximum 750 1/h	• at AC	5 000 1/h				
• at AC-2 maximum 750 1/h	operating frequency					
	• at AC-1 maximum	1 000 1/h				
• at AC-3 maximum 750 1/h	• at AC-2 maximum	750 1/h				
	 at AC-3 maximum 	750 1/h				

a at AC 20 maximum	750 1/b
• at AC-3e maximum	750 1/h
• at AC-4 maximum	250 1/h
Control circuit/ Control	
type of voltage of the control supply voltage	AC
control supply voltage at AC	
• at 50 Hz rated value	230 V
operating range factor control supply voltage rated	
value of magnet coil at AC	
• at 50 Hz	0.8 1.1
apparent pick-up power of magnet coil at AC	77.1/4
• at 50 Hz	77 VA
inductive power factor with closing power of the coil	0.00
• at 50 Hz	0.82
apparent holding power of magnet coil at AC	0.0.1/4
• at 50 Hz	9.8 VA
inductive power factor with the holding power of the coil	
• at 50 Hz	0.25
closing delay	
• at AC	8 40 ms
opening delay	
• at AC	4 16 ms
arcing time	10 10 ms
control version of the switch operating mechanism	_ Standard A1 - A2
Auxiliary circuit	
number of NC contacts for auxiliary contacts	1
instantaneous contact	
number of NO contacts for auxiliary contacts	1
instantaneous contact	
operational current at AC-12 maximum	10 A
operational current at AC-15	
 at 230 V rated value 	10 A
 at 400 V rated value 	3 A
 at 500 V rated value 	2 A
• at 690 V rated value	1 A
operational current at DC-12	
 at 24 V rated value 	10 A
 at 48 V rated value 	6 A
 at 60 V rated value 	6 A
 at 110 V rated value 	3 A
 at 125 V rated value 	2 A
• at 220 V rated value	1 A
• at 600 V rated value	0.15 A
operational current at DC-13	
• at 24 V rated value	10 A
• at 48 V rated value	2 A
• at 60 V rated value	2 A
• at 110 V rated value	1 A
• at 125 V rated value	0.9 A
• at 220 V rated value	0.3 A
• at 600 V rated value	0.1 A
contact reliability of auxiliary contacts	1 faulty switching per 100 million (17 V, 1 mA)
UL/CSA ratings	
full-load current (FLA) for 3-phase AC motor	
• at 480 V rated value	21 A
• at 600 V rated value	22 A
yielded mechanical performance [hp]	
for single-phase AC motor	
— at 110/120 V rated value	2 hp
— at 230 V rated value	3 hp
• for 3-phase AC motor	
· · ·	

	-			
— at 200/208 V rated value	5 hp			
— at 220/230 V rated value	7.5 hp			
— at 460/480 V rated value	15 hp			
— at 575/600 V rated value	20 hp			
contact rating of auxiliary contacts according to UL	A600 / P600			
Short-circuit protection				
design of the fuse link				
 for short-circuit protection of the main circuit 				
 — with type of coordination 1 required 	gG: 100 A (690 V, 100 kA), aM: 50 A (690 V, 100 kA), BS88: 100 A (415			
— with type of assignment 2 required	V, 80 kA) gG: 35A (690V, 100kA), aM: 20A (690V, 100kA), BS88: 35A (415V,			
 for short-circuit protection of the auxiliary switch required 	80kA) gG: 10 A (500 V, 1 kA)			
Installation/ mounting/ dimensions				
mounting position	+/-180° rotation possible on vertical mounting surface; can be tilted			
mounting position	forward and backward by $+/- 22.5^{\circ}$ on vertical mounting surface			
fastening method	screw and snap-on mounting onto 35 mm standard mounting rail according to DIN EN 60715			
side-by-side mounting	Yes			
height	102 mm			
width	45 mm			
depth	97 mm			
required spacing				
 with side-by-side mounting 				
— forwards	10 mm			
— upwards	10 mm			
— downwards	10 mm			
— at the side	0 mm			
 for grounded parts 				
— forwards	10 mm			
— upwards	10 mm			
— at the side	6 mm			
— downwards	10 mm			
for live parts				
— forwards	10 mm			
— upwards	10 mm			
— downwards	10 mm			
— at the side	6 mm			
Connections/ Terminals	U HIM			
type of electrical connection				
for main current circuit	spring-loaded terminals			
 for auxiliary and control circuit 	spring-loaded terminals			
at contactor for auxiliary contacts	Spring-type terminals			
 of magnet coil 	Spring-type terminals			
type of connectable conductor cross-sections				
for main contacts				
— solid	2x (1 10 mm²)			
— solid or stranded	2x (1 10 mm ²)			
 — finely stranded with core end processing 	2x (1 6 mm ²)			
 finely stranded with core end processing finely stranded without core end processing 	2x (1 6 mm ²)			
at AWG cables for main contacts	2x (18 8)			
connectable conductor cross-section for main				
contacts				
• solid	1 10 mm²			
• stranded	1 10 mm²			
 finely stranded with core end processing 	1 6 mm²			
 finely stranded without core end processing 	1 6 mm²			
connectable conductor cross-section for auxiliary contacts				
 solid or stranded 	0.5 2.5 mm²			

 finely stranded 	with core end processir	ıg	0.5 1.5 mm²		
	 finely stranded without core end processing 				
type of connectable	conductor cross-sect	ions			
 for auxiliary cor 	ntacts				
— solid or str	randed		2x (0.5 2.5 mm²)		
— finely strar	nded with core end proc	essing	2x (0.5 1.5 mm²)		
— finely strar	nded without core end p	rocessing	2x (0.5 2.5 mm²)		
 at AWG cables 	for auxiliary contacts		2x (20 14)		
AWG number as coo section	ded connectable cond	uctor cross			
 for main contact 	cts		18 8		
 for auxiliary cor 	ntacts		20 14		
Safety related data					
product function					
 mirror contact a 	according to IEC 60947-	4-1	Yes		
B10 value with high d	lemand rate according t	o SN 31920	450 000		
proportion of dange	rous failures				
 with low demar 	nd rate according to SN	31920	40 %		
 with high dema 	nd rate according to SN	31920	73 %		
failure rate [FIT] with	low demand rate accord	ling to SN	100 FIT		
31920					
T1 value for proof test interval or service life according to IEC 61508		20 у			
protection class IP on the front according to IEC 60529		IP20			
touch protection on the front according to IEC 60529		finger-safe, for vertical contact from the front			
suitability for use					
 safety-related switching OFF 		Yes			
Certificates/ approval	S				
General Product Ap	oproval				
	CCC	<u>Confirmatio</u>		<u>KC</u>	EHC
EMC	Functional Safety/Safety of Machinery	Declaration of	of Conformity	Test Certificates	
RCM	<u>Type Examination</u> <u>Certificate</u>	CE EG-Konf.		<u>Special Test Certific-</u> <u>ate</u>	<u>Type Test Certific-</u> ates/Test Report
Marine / Shipping					
		ĴÅ DNV	Lloyds Register		

ABS

Marine / Shipping

LRS

Confirmation

DNV DNV

BUREAU VERITAS

Confirmation

other

PRS

Further information

Information- and Downloadcenter (Catalogs, Brochures,...) https://www.siemens.com/ic10 Industry Mall (Online ordering system)

https://mall.industry.siemens.com/mall/en/en/Catalog/product?mlfb=3RT2026-2AP00

Cax online generator

http://support.automation.siemens.com/WW/CAXorder/default.aspx?lang=en&mlfb=3RT2026-2AP00

Service&Support (Manuals, Certificates, Characteristics, FAQs,...)

https://support.industry.siemens.com/cs/ww/en/ps/3RT2026-2AP00

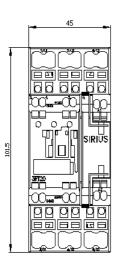
Image database (product images, 2D dimension drawings, 3D models, device circuit diagrams, EPLAN macros, ...)

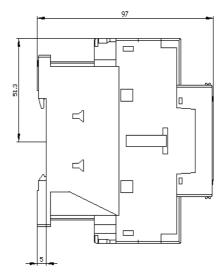
http://www.automation.siemens.com/bilddb/cax_de.aspx?mlfb=3RT2026-2AP00&lang=en

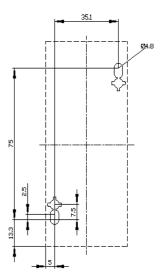
Characteristic: Tripping characteristics, I²t, Let-through current

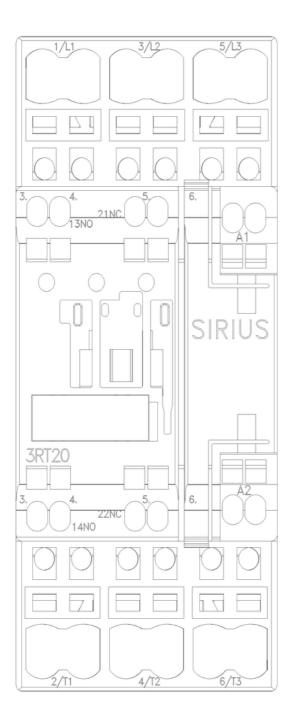
https://support.industry.siemens.com/cs/ww/en/ps/3RT2026-2AP00/char

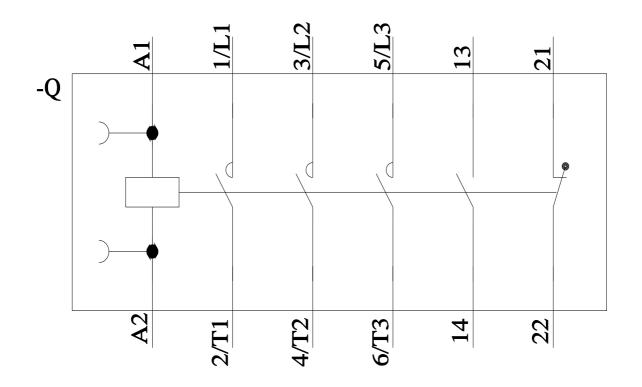
Further characteristics (e.g. electrical endurance, switching frequency) http://www.automation.siemens.com/bilddb/index.aspx?view=Search&mlfb=3RT2026-2AP00&objecttype=14&gridview=view1











last modified:

6/2/2022 🖸