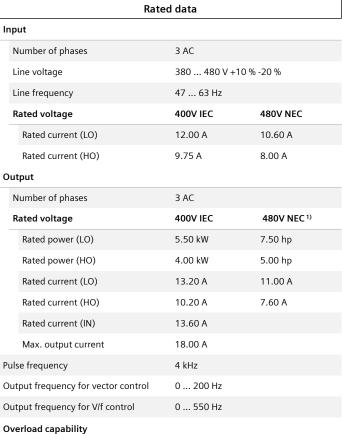


## **Data sheet for SINAMICS G120X**

6SL3230-2YE22-0AF0 Article No.:

Client order no. : Order no.: Offer no. : Remarks :



Overload	capability
----------	------------

Low Overload (LO)

110% base load current IL for 60 s in a 300 s cycle time

High Overload (HO)

Communication

150% x base load current IH for 60 s within a 600 s cycle time

General tech. specifications		
Power factor λ	0.70 0.85	
Offset factor $\cos\phi$	0.96	
Efficiency η	0.97	
Sound pressure level (1m)	63 dB	
Power loss 3)	0.191 kW	
Filter class (integrated)	RFI suppression filter for Category C2	
EMC category (with accessories)	Category C2	
Safety function "Safe Torque Off"	without	

Communication

Item no.: Consignment no. : Project :



Inputs i	outputs	
Standard digital inputs		
Number	6	
Switching level: $0 \rightarrow 1$	11 V	
Switching level: $1 \rightarrow 0$	5 V	
Max. inrush current	15 mA	
Fail-safe digital inputs		
Number	1	
Digital outputs		
Number as relay changeover contact	2	
Output (resistive load)	DC 30 V, 5.0 A	
Number as transistor	0	
Analog / digital inputs		
Number	2 (Differential input)	
Resolution	10 bit	
Switching threshold as digital input		
0 → 1	4 V	
1 → 0	1.6 V	
Analog outputs		
Number	1 (Non-isolated output)	
DTC/VTV interface		

## PTC/ KTY interface

1 motor temperature sensor input, sensors that can be connected PTC, KTY and Thermo-Click, accuracy ±5 °C

Closed-loop control techniques	
V/f linear / square-law / parameterizable	Yes
V/f with flux current control (FCC)	Yes
V/f ECO linear / square-law	Yes
Sensorless vector control	Yes
Vector control, with sensor	No
Encoderless torque control	No
Torque control, with encoder	No

PROFINET, EtherNet/IP




## **Data sheet for SINAMICS G120X**

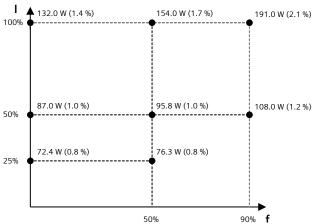
Article No.: 6SL3230-2YE22-0AF0

Ambie	ent conditions	
Standard board coating type	Class 3C3, according to IEC 60721-3-3: 2002	
Cooling	Air cooling using an integrated fan	
Cooling air requirement	0.009 m <sup>3</sup> /s (0.325 ft <sup>3</sup> /s)	
Installation altitude	1,000 m (3,280.84 ft)	
Ambient temperature		
Operation	-20 45 °C (-4 113 °F)	
Transport	-40 70 °C (-40 158 °F)	
Storage	-25 55 °C (-13 131 °F)	
Relative humidity		
Max. operation	95 % At 40 °C (104 °F), condensation and icing not permissible	
Connections		
Signal cable		
Conductor cross-section	0.15 1.50 mm <sup>2</sup> (AWG 24 AWG 16)	
Line side		
Version	screw-type terminal	
Conductor cross-section	1.50 6.00 mm² (AWG 16 AWG 10)	
Conductor cross-section  Motor end		
Motor end	(AWG 16 AWG 10)	
Motor end Version	(AWG 16 AWG 10)  Screw-type terminals  1.50 6.00 mm <sup>2</sup>	
Motor end  Version  Conductor cross-section	(AWG 16 AWG 10)  Screw-type terminals  1.50 6.00 mm <sup>2</sup>	
Motor end  Version  Conductor cross-section  DC link (for braking resistor)	(AWG 16 AWG 10)  Screw-type terminals  1.50 6.00 mm² (AWG 16 AWG 10)	
Motor end  Version  Conductor cross-section  DC link (for braking resistor)  PE connection	(AWG 16 AWG 10)  Screw-type terminals  1.50 6.00 mm² (AWG 16 AWG 10)	

Mechanical data		
Degree of protection	IP20 / UL open type	
Frame size	FSB	
Net weight	6.16 kg (13.58 lb)	
Dimensions		
Width	100 mm (3.94 in)	
Height	275 mm (10.83 in)	
Depth	218 mm (8.58 in)	
Standards		
Compliance with standards	UL, cUL, CE, C-Tick (RCM), EAC, KCC, SEMI F47, REACH	
CE marking	EMC Directive 2004/108/EC, Low- Voltage Directive 2006/95/EC	



Converter losses to IEC61800-9-2\*



The percentage values show the losses in relation to the rated apparent power of the converter.

The diagram shows the losses for the points (as per standard IEC61800-9-2) of the relative torque generating current (I) over the relative motor stator frequency (f). The values are valid for the basic version of the converter without options/components.

\*converted values

 $<sup>^{1)}</sup>$  The output current and HP ratings are valid for the voltage range 440V-480V

<sup>&</sup>lt;sup>3)</sup>Typical value. More information can be found in the element group "Converter losses to IEC 61800-9-2" in this datasheet.



## **Data sheet for SINAMICS G120X**

Article No.: 6SL3230-2YE22-0AF0

	Operator pane	el: Basic Operator Panel (BOP-2)
	Screen	
Display design	LCD, monochrome	Ambient temperature
	Mechanical data	Operation
Danuar of mustastics		Storage
Degree of protection	IP55 / UL type 12	Transport
Net weight	0.140 kg (0.31 lb)	Relative humidity at 25
Dimensions		Max. operation
Width	70.00 mm (2.76 in)	Max. operation
Height	106.85 mm (4.21 in)	
Depth	19.60 mm (0.77 in)	Certificate of suitability

	<u> </u>	
Ambient conditions		
Ambient temperature		
Operation	0 50 °C (32 122 °F)	
Storage	-40 70 °C (-40 158 °F)	
Transport	-40 70 °C (-40 158 °F)	
Relative humidity at 25°C during		
Max. operation	95 %	
Approvals		
Certificate of suitability	CE, cULus, EAC, KCC, RCM	