

EMERGENCY BACK-UP LED DRIVER

Input Voltage: 120-277V, 50.60Hz • Surge Rating 3Kv

ACE-H20-55-380C





EMERGENCY POWER: Battery Type/Model Number: LiFePO4 9.6VDC with 6600mAh

Output Power Max	Input Power	Input Current Max	Operating Duration Min.	Battery Charge Time Max.	Output Voltage	Output Current	Battery Voltage	IP Rating	Battery Charge Current	Battery Type
2000	577	70mA	90min.	48Hrs	I5-55V	380mA	9.6V	30	2I0mA	LiFePO4



Description:

Hot Spot

This AC Electronics UL Listed Emergency Backup Driver allows a single fixture to be used for both regular and emergency (loss of power) operations. If power fails, this emergency driver switches to "Emergency Mode". It will then operate the LED modules for 90 minutes at an output voltage in the range of 15-55 V. It can be used in conjunction with switched and

Product Features:

- At least 90 minute operation in emergency mode
- Wide range input voltage range 120-277VAC
- Test switch and AC Power-On LED indicator for self-dignostic test
- Operating Temperature Range 0°C Through 55°C
- Up to 76% Efficiency
- Surge Protection 3Kv
- Open/Short/Over-Voltage/Over Temperature protection

SAFETY:

- UL and cUL Listed as an LED emergency driver (UL 924)
- UL/cUL Class 2
- UL Classified Field or Factory Installation
- Two-wire universal AC Input
- Self-sensing output voltage adjusts to various LED loads
- Includes battery status indicator
- Long life high temperature LiFePO4 battery
- Maximum Case Temperature 66°C @ 3-year Warranty
- Warranty: 5 years based on a max. case temp. of $\leq 60^{\circ}C^{*}$
- AC Driver maximum output current = 5.0 Amps

unswitched fixture applications.

During Emergency operation, this driver will drive any LED module that is designed to accept a constant current input of 380mA and has an input voltage in the range of 15-55 VDC.

Product Benefits:

- Title 24 compatible
- Maintains constant emergency light levels. No power/light degradation throughout the 90-minute runtime.
- Can be used with existing or new fixtures.
- LiFePO4 batteries have a life span up to 10 times longer than that of traditional lead acid batteries. They also operate with much lower resistance and consequently recharge at a faster rate.
- With metal conduit for NEC compliance
- CEC Title 20 Compliant

Applications:

- New and existing fixtures
- Emergency back-up installations
- Emergency only fixtures
- With constant current Class 2 LED driver

<u>5-Year USA-Backed Warranty*</u> See complete AC Warranty information for details



EMERGENCY BACK-UP LED DRIVER

Input Voltage: 120-277V, 50.60Hz • Surge Rating 3Kv

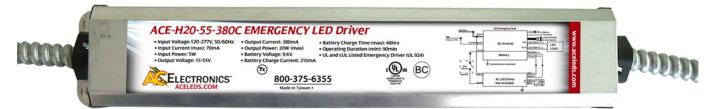
E-H20-55-380C







ENCLOSURE:



Accessories with Ordering Numbers
The ACE-H20-55-380C model can be ordered

with plastic or metal wall plates. Please see the ordering numbers below to determine which best meets your requirements.

AEMC2WPL1

Dimensions						
Length	13.3"	Height	1.49"			
Width	2.44"	Mounting Length	12.79"			

Blue

Red

Yellow

29.52'

29.52"

29.52"

Brown

Test Switch &

Led Indicator

	2,024	91	
56	Push To Test		
51 	<u>011</u>	a	
8	Charging Indicator		
	2055	91	
	35 35	-	

9



AEMC2WMT2

Plasuc Metal						
Wall Plate Dimensions						
Height		Width	2.75"			
tor to top	2.32"	Mounting Length	3.26"			
		I Plate Dimensio	I Plate Dimensions t 4.52" Width			

INSTALLATION:

Lead Lengths

27.56"

27.56"

27.56"

33.07"

Black

White

Battery

Yellow/Black

Connector

This emergency backup driver may be used with either a switched or unswitched fixture. If a switched fixture is used, an unswitched hot lead must be connected to this emergency backup driver to allow its battery to charge when AC power is available. The emergency backup driver

- Maximum remote mounting distance to LEDs is 18 feet.
- The emergency backup driver case should be grounded.
- must be fed from the same branch circuit as the AC powered driver (if used). This emergency backup driver should NOT be installed with fixtures where the ambient temperature may fall below 0 °C (32°F).
 - 18 AWG 600V/105°C tinned stranded copper lead-wires required for installation.
 - The Emergency backup driver can be installed in an electrical enclosure such as a junction box, but it must be grounded.

*AC Electronics/AC LED Power Designs warrants to the purchaser that each LED Driver will be free from defects in material or workmanship for a period of 5 years when operated at max case temp of up to <60°C when properly installed and under normal conditions of use. See aceleds.com for complete warranty policy.

29.52"

27.56"/

23.62"



EMERGENCY BACK-UP LED DRIVER

Input Voltage: 120-277V, 50.60Hz • Surge Rating 3Kv

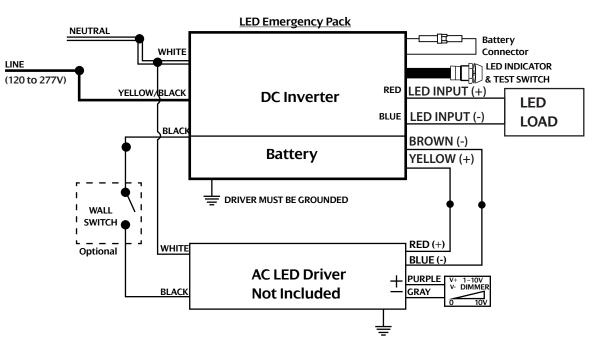
ACE-H20-55-380C



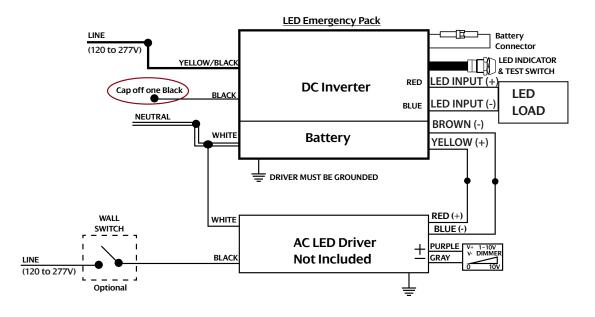


WIRING:

<u>Recommended</u> (USE IF AN EXTERNAL SWITCHED LINE IS NOT AVAILABLE)



<u>Alternate</u> (USE IF AN EXTERNAL SWITCHED LINE IS AVAILABLE)



Application and performance specifications subject to change without notification. 3401 Avenue D, Arlington, TX 76011 • 800-375-6355 • Fax: 817-624-8915 www.aceleds.com • Email: oemsales@aceleds.com