SIEMENS

Data sheet 3RT2023-2AK60



power contactor, AC-3 9 A, 4 kW / 400 V 1 NO + 1 NC, 110 V AC, 50 Hz 120 V, 60 Hz, 3-pole Size S0, Spring-type terminal

product brand name	SIRIUS
product designation	Power contactor
product type designation	3RT2
General technical data	
size of contactor	S0
product extension	
 function module for communication 	No
auxiliary switch	Yes
power loss [W] for rated value of the current	
 at AC in hot operating state 	0.6 W
 at AC in hot operating state per pole 	0.2 W
without load current share typical	7.9 W
insulation voltage	
 of main circuit with degree of pollution 3 rated value 	690 V
 of auxiliary circuit with degree of pollution 3 rated value 	690 V
surge voltage resistance	
of main circuit rated value	6 kV
 of auxiliary circuit rated value 	6 kV
maximum permissible voltage for safe isolation between coil and main contacts according to EN 60947-1	400 V
shock resistance at rectangular impulse	
• at AC	7,5g / 5 ms, 4,7g / 10 ms
shock resistance with sine pulse	
• at AC	11,8g / 5 ms, 7,4g / 10 ms
mechanical service life (switching cycles)	
 of contactor typical 	10 000 000
 of the contactor with added electronically optimized auxiliary switch block typical 	5 000 000
 of the contactor with added auxiliary switch block typical 	10 000 000
reference code according to IEC 81346-2	Q
Substance Prohibitance (Date)	10/01/2009
Ambient conditions	
installation altitude at height above sea level maximum	2 000 m
ambient temperature	
 during operation 	-25 +60 °C
during storage	-55 +80 °C
relative humidity minimum	10 %
relative humidity at 55 °C according to IEC 60068-2-30 maximum	95 %

Main circuit			
number of poles for main current circuit	3		
number of NO contacts for main contacts	3		
operating voltage			
at AC-3 rated value maximum	690 V		
at AC-3e rated value maximum	690 V		
operational current			
at AC-1 at 400 V at ambient temperature 40 °C rated value	40 A		
• at AC-1			
 up to 690 V at ambient temperature 40 °C rated value 	40 A		
— up to 690 V at ambient temperature 60 °C rated value	35 A		
• at AC-3			
— at 400 V rated value	9 A		
— at 500 V rated value	9 A		
— at 690 V rated value	9 A		
• at AC-3e			
— at 400 V rated value	9 A		
— at 500 V rated value	9 A		
— at 690 V rated value	9 A		
 at AC-4 at 400 V rated value 	8.5 A		
• at AC-5a up to 690 V rated value	35.2 A		
at AC-5b up to 400 V rated value	7.4 A		
• at AC-6a			
up to 230 V for current peak value n=20 rated value	11.4 A		
 up to 400 V for current peak value n=20 rated value 	11.4 A		
 up to 500 V for current peak value n=20 rated value 	9.1 A		
— up to 690 V for current peak value n=20 rated value value	9 A		
 at AC-6a up to 230 V for current peak value n=30 rated value 	7.6 A		
— up to 400 V for current peak value n=30 rated value	7.6 A		
 up to 500 V for current peak value n=30 rated value 	6.1 A		
— up to 690 V for current peak value n=30 rated value	6.1 A		
minimum cross-section in main circuit at maximum AC-1 rated value operational current for approx. 200000 operating	10 mm ²		
cycles at AC-4			
at 400 V rated value	4.1 A		
• at 690 V rated value	3.3 A		
operational current			
• at 1 current path at DC-1			
— at 24 V rated value	35 A		
— at 110 V rated value	4.5 A		
— at 220 V rated value	1 A		
— at 440 V rated value	0.4 A		
— at 600 V rated value	0.25 A		
with 2 current paths in series at DC-1			
— at 24 V rated value	35 A		
— at 24 V rated value — at 110 V rated value	35 A		
— at 110 V rated value — at 220 V rated value	5 A		
— at 440 V rated value	1 A		
— at 600 V rated value	0.8 A		
 with 3 current paths in series at DC-1 			

— at 24 V rated value	35 A		
— at 110 V rated value	35 A		
— at 220 V rated value	35 A		
— at 440 V rated value	2.9 A		
at 600 V rated value	1.4 A		
 at 1 current path at DC-3 at DC-5 			
— at 24 V rated value	20 A		
— at 110 V rated value	2.5 A		
— at 220 V rated value	1 A		
— at 440 V rated value	0.09 A		
— at 600 V rated value	0.06 A		
 with 2 current paths in series at DC-3 at DC-5 			
— at 24 V rated value	35 A		
— at 110 V rated value	15 A		
— at 220 V rated value	3 A		
— at 440 V rated value	0.27 A		
— at 600 V rated value	0.16 A		
 with 3 current paths in series at DC-3 at DC-5 			
— at 24 V rated value	35 A		
— at 110 V rated value	35 A		
— at 220 V rated value	10 A		
— at 440 V rated value	0.6 A		
— at 600 V rated value	0.6 A		
operating power			
• at AC-3			
— at 230 V rated value	2.2 kW		
— at 400 V rated value	4 kW		
— at 500 V rated value	4 kW		
— at 690 V rated value	7.5 kW		
• at AC-3e			
— at 230 V rated value	2.2 kW		
— at 400 V rated value	4 kW		
— at 500 V rated value	4 kW		
— at 690 V rated value	7.5 kW		
operating power for approx. 200000 operating cycles			
at AC-4			
 at 400 V rated value 	2 kW		
at 690 V rated value	2.5 kW		
operating apparent power at AC-6a			
• up to 230 V for current peak value n=20 rated value	4.5 kVA		
 up to 400 V for current peak value n=20 rated value 	7.8 kVA		
 up to 500 V for current peak value n=20 rated value 	7.8 kVA		
■ up to 690 V for current peak value n=20 rated value	10.7 kVA		
operating apparent power at AC-6a			
• up to 230 V for current peak value n=30 rated value	3 kVA		
 up to 400 V for current peak value n=30 rated value 	5.2 kVA		
• up to 500 V for current peak value n=30 rated value	5.2 kVA		
up to 690 V for current peak value n=30 rated value	7.2 kVA		
short-time withstand current in cold operating state up to 40 °C			
 limited to 1 s switching at zero current maximum 	170 A; Use minimum cross-section acc. to AC-1 rated value		
 limited to 5 s switching at zero current maximum 	170 A; Use minimum cross-section acc. to AC-1 rated value		
 limited to 10 s switching at zero current maximum 	122 A; Use minimum cross-section acc. to AC-1 rated value		
 limited to 30 s switching at zero current maximum 	78 A; Use minimum cross-section acc. to AC-1 rated value		
limited to 60 s switching at zero current maximum	68 A; Use minimum cross-section acc. to AC-1 rated value		
no-load switching frequency			
• at AC	5 000 1/h		
operating frequency			
• at AC-1 maximum	1 000 1/h		
• at AC-2 maximum	1 000 1/h		
• at AC-3 maximum	1 000 1/h		

1400	4 000 4 11
• at AC-3e maximum	1 000 1/h
• at AC-4 maximum	300 1/h
Control circuit/ Control	
type of voltage of the control supply voltage	AC
control supply voltage at AC	
at 50 Hz rated value	110 V
at 60 Hz rated value	120 V
operating range factor control supply voltage rated	
value of magnet coil at AC	00.44
• at 50 Hz	0.8 1.1
• at 60 Hz	0.8 1.1
apparent pick-up power of magnet coil at AC	2014
• at 50 Hz	68 VA
• at 60 Hz	67 VA
inductive power factor with closing power of the coil	0.70
• at 50 Hz	0.72
• at 60 Hz	0.74
apparent holding power of magnet coil at AC	701/4
• at 50 Hz	7.9 VA
• at 60 Hz	6.5 VA
inductive power factor with the holding power of the coil	
• at 50 Hz	0.25
• at 60 Hz	0.28
	0.28
closing delay • at AC	8 40 ms
	6 40 IIIS
opening delay ● at AC	4 16 ms
arcing time	10 10 ms
control version of the switch operating mechanism	Standard A1 - A2
Auxiliary circuit	
number of NC contacts for auxiliary contacts instantaneous contact	1
	1
instantaneous contact number of NO contacts for auxiliary contacts	
instantaneous contact number of NO contacts for auxiliary contacts instantaneous contact	1
instantaneous contact number of NO contacts for auxiliary contacts instantaneous contact operational current at AC-12 maximum	1
instantaneous contact number of NO contacts for auxiliary contacts instantaneous contact operational current at AC-12 maximum operational current at AC-15	1 10 A
instantaneous contact number of NO contacts for auxiliary contacts instantaneous contact operational current at AC-12 maximum operational current at AC-15 • at 230 V rated value	1 10 A 10 A
instantaneous contact number of NO contacts for auxiliary contacts instantaneous contact operational current at AC-12 maximum operational current at AC-15 • at 230 V rated value • at 400 V rated value	1 10 A 10 A 3 A
instantaneous contact number of NO contacts for auxiliary contacts instantaneous contact operational current at AC-12 maximum operational current at AC-15 • at 230 V rated value • at 400 V rated value • at 500 V rated value • at 690 V rated value operational current at DC-12	1 10 A 10 A 3 A 2 A
instantaneous contact number of NO contacts for auxiliary contacts instantaneous contact operational current at AC-12 maximum operational current at AC-15 • at 230 V rated value • at 400 V rated value • at 500 V rated value • at 690 V rated value	1 10 A 10 A 3 A 2 A
instantaneous contact number of NO contacts for auxiliary contacts instantaneous contact operational current at AC-12 maximum operational current at AC-15 • at 230 V rated value • at 400 V rated value • at 500 V rated value • at 690 V rated value operational current at DC-12	1 10 A 10 A 3 A 2 A 1 A
instantaneous contact number of NO contacts for auxiliary contacts instantaneous contact operational current at AC-12 maximum operational current at AC-15 • at 230 V rated value • at 400 V rated value • at 500 V rated value • at 690 V rated value operational current at DC-12 • at 24 V rated value	1 10 A 10 A 3 A 2 A 1 A
instantaneous contact number of NO contacts for auxiliary contacts instantaneous contact operational current at AC-12 maximum operational current at AC-15 • at 230 V rated value • at 400 V rated value • at 500 V rated value • at 690 V rated value operational current at DC-12 • at 24 V rated value • at 48 V rated value	1 10 A 10 A 3 A 2 A 1 A
instantaneous contact number of NO contacts for auxiliary contacts instantaneous contact operational current at AC-12 maximum operational current at AC-15 • at 230 V rated value • at 400 V rated value • at 500 V rated value • at 690 V rated value operational current at DC-12 • at 24 V rated value • at 48 V rated value • at 60 V rated value • at 60 V rated value	1 10 A 10 A 3 A 2 A 1 A 10 A 6 A 6 A
instantaneous contact number of NO contacts for auxiliary contacts instantaneous contact operational current at AC-12 maximum operational current at AC-15 • at 230 V rated value • at 400 V rated value • at 500 V rated value • at 690 V rated value operational current at DC-12 • at 24 V rated value • at 48 V rated value • at 60 V rated value • at 110 V rated value	1 10 A 10 A 3 A 2 A 1 A 10 A 6 A 6 A 3 A
instantaneous contact number of NO contacts for auxiliary contacts instantaneous contact operational current at AC-12 maximum operational current at AC-15 • at 230 V rated value • at 400 V rated value • at 500 V rated value • at 690 V rated value operational current at DC-12 • at 24 V rated value • at 48 V rated value • at 60 V rated value • at 110 V rated value • at 110 V rated value • at 125 V rated value	1 10 A 10 A 3 A 2 A 1 A 10 A 6 A 6 A 6 A 3 A 2 A
instantaneous contact number of NO contacts for auxiliary contacts instantaneous contact operational current at AC-12 maximum operational current at AC-15 • at 230 V rated value • at 400 V rated value • at 500 V rated value • at 690 V rated value operational current at DC-12 • at 24 V rated value • at 48 V rated value • at 60 V rated value • at 110 V rated value • at 125 V rated value • at 125 V rated value • at 220 V rated value	1 10 A 10 A 3 A 2 A 1 A 10 A 6 A 6 A 3 A 2 A 1 A
instantaneous contact number of NO contacts for auxiliary contacts instantaneous contact operational current at AC-12 maximum operational current at AC-15 • at 230 V rated value • at 400 V rated value • at 500 V rated value • at 690 V rated value operational current at DC-12 • at 24 V rated value • at 48 V rated value • at 60 V rated value • at 110 V rated value • at 125 V rated value • at 220 V rated value • at 600 V rated value • at 600 V rated value	1 10 A 10 A 3 A 2 A 1 A 10 A 6 A 6 A 3 A 2 A 1 A
instantaneous contact number of NO contacts for auxiliary contacts instantaneous contact operational current at AC-12 maximum operational current at AC-15 • at 230 V rated value • at 400 V rated value • at 500 V rated value • at 690 V rated value operational current at DC-12 • at 24 V rated value • at 48 V rated value • at 60 V rated value • at 110 V rated value • at 125 V rated value • at 220 V rated value • at 600 V rated value	1 10 A 10 A 3 A 2 A 1 A 10 A 6 A 6 A 3 A 2 A 1 A 0.15 A
instantaneous contact number of NO contacts for auxiliary contacts instantaneous contact operational current at AC-12 maximum operational current at AC-15 • at 230 V rated value • at 400 V rated value • at 500 V rated value • at 690 V rated value operational current at DC-12 • at 24 V rated value • at 48 V rated value • at 60 V rated value • at 110 V rated value • at 125 V rated value • at 220 V rated value • at 600 V rated value • at 220 V rated value • at 600 V rated value • at 24 V rated value	1 10 A 10 A 3 A 2 A 1 A 10 A 6 A 6 A 6 A 2 A 1 A 0.15 A
instantaneous contact number of NO contacts for auxiliary contacts instantaneous contact operational current at AC-12 maximum operational current at AC-15 • at 230 V rated value • at 400 V rated value • at 500 V rated value • at 690 V rated value operational current at DC-12 • at 24 V rated value • at 48 V rated value • at 110 V rated value • at 125 V rated value • at 125 V rated value • at 220 V rated value • at 600 V rated value • at 220 V rated value • at 600 V rated value	1 10 A 10 A 3 A 2 A 1 A 10 A 6 A 6 A 6 A 3 A 2 A 1 A 0.15 A
instantaneous contact number of NO contacts for auxiliary contacts instantaneous contact operational current at AC-12 maximum operational current at AC-15 • at 230 V rated value • at 400 V rated value • at 500 V rated value • at 690 V rated value operational current at DC-12 • at 24 V rated value • at 48 V rated value • at 110 V rated value • at 125 V rated value • at 220 V rated value • at 220 V rated value • at 24 V rated value • at 24 V rated value • at 25 V rated value • at 27 V rated value • at 28 V rated value • at 600 V rated value • at 600 V rated value • at 600 V rated value • at 48 V rated value	1 10 A 10 A 3 A 2 A 1 A 10 A 6 A 6 A 6 A 3 A 2 A 1 A 0.15 A
instantaneous contact number of NO contacts for auxiliary contacts instantaneous contact operational current at AC-12 maximum operational current at AC-15 • at 230 V rated value • at 400 V rated value • at 500 V rated value • at 690 V rated value operational current at DC-12 • at 24 V rated value • at 48 V rated value • at 110 V rated value • at 125 V rated value • at 220 V rated value • at 600 V rated value • at 48 V rated value • at 48 V rated value • at 48 V rated value • at 600 V rated value • at 110 V rated value • at 48 V rated value	1 10 A 10 A 3 A 2 A 1 A 10 A 6 A 6 A 3 A 2 A 1 A 0.15 A
instantaneous contact number of NO contacts for auxiliary contacts instantaneous contact operational current at AC-12 maximum operational current at AC-15 • at 230 V rated value • at 400 V rated value • at 500 V rated value • at 690 V rated value operational current at DC-12 • at 24 V rated value • at 48 V rated value • at 110 V rated value • at 125 V rated value • at 220 V rated value • at 600 V rated value • at 110 V rated value	1 10 A 10 A 3 A 2 A 1 A 10 A 6 A 6 A 3 A 2 A 1 A 0.15 A 10 A 2 A 2 A 1 A 0.9 A
instantaneous contact number of NO contacts for auxiliary contacts instantaneous contact operational current at AC-12 maximum operational current at AC-15 • at 230 V rated value • at 400 V rated value • at 500 V rated value • at 690 V rated value operational current at DC-12 • at 24 V rated value • at 48 V rated value • at 60 V rated value • at 110 V rated value • at 125 V rated value • at 600 V rated value • at 125 V rated value	1 10 A 10 A 3 A 2 A 1 A 10 A 6 A 6 A 6 A 3 A 2 A 1 A 0.15 A 10 A 2 A 2 A 1 A 0.9 A 0.3 A
instantaneous contact number of NO contacts for auxiliary contacts instantaneous contact operational current at AC-12 maximum operational current at AC-15 • at 230 V rated value • at 400 V rated value • at 500 V rated value • at 690 V rated value operational current at DC-12 • at 24 V rated value • at 48 V rated value • at 60 V rated value • at 110 V rated value • at 125 V rated value • at 220 V rated value • at 600 V rated value • at 600 V rated value • at 600 V rated value • at 125 V rated value • at 125 V rated value • at 120 V rated value • at 24 V rated value • at 24 V rated value • at 25 V rated value • at 26 V rated value • at 27 V rated value • at 28 V rated value • at 29 V rated value • at 100 V rated value • at 100 V rated value • at 125 V rated value	1 10 A 10 A 3 A 2 A 1 A 10 A 6 A 6 A 6 A 3 A 2 A 1 A 0.15 A 10 A 2 A 2 A 1 A 0.9 A 0.3 A 0.1 A
instantaneous contact number of NO contacts for auxiliary contacts instantaneous contact operational current at AC-12 maximum operational current at AC-15	1 10 A 10 A 3 A 2 A 1 A 10 A 6 A 6 A 6 A 3 A 2 A 1 A 0.15 A 10 A 2 A 2 A 1 A 0.9 A 0.3 A 0.1 A
instantaneous contact number of NO contacts for auxiliary contacts instantaneous contact operational current at AC-12 maximum operational current at AC-15 • at 230 V rated value • at 400 V rated value • at 690 V rated value • at 690 V rated value operational current at DC-12 • at 24 V rated value • at 48 V rated value • at 60 V rated value • at 110 V rated value • at 125 V rated value • at 220 V rated value • at 600 V rated value • at 600 V rated value • at 24 V rated value • at 25 V rated value • at 24 V rated value • at 25 V rated value • at 25 V rated value • at 24 V rated value • at 25 V rated value • at 25 V rated value • at 26 V rated value • at 27 V rated value • at 28 V rated value • at 29 V rated value • at 20 V rated value	1 10 A 10 A 3 A 2 A 1 A 10 A 6 A 6 A 6 A 3 A 2 A 1 A 0.15 A 10 A 2 A 2 A 1 A 0.9 A 0.3 A 0.1 A

at 600 V rated value	9 A		
yielded mechanical performance [hp]			
 for single-phase AC motor 			
— at 110/120 V rated value	1 hp		
— at 230 V rated value	1 hp		
for 3-phase AC motor			
— at 200/208 V rated value	2 hp		
 at 220/230 V rated value 	3 hp		
— at 460/480 V rated value	5 hp		
— at 575/600 V rated value	7.5 hp		
contact rating of auxiliary contacts according to UL	A600 / P600		
Short-circuit protection			
design of the fuse link			
 for short-circuit protection of the main circuit 			
 — with type of coordination 1 required 	gG: 63A (690V,100kA), aM: 32A (690V,100kA), BS88: 63A (415V,80kA)		
 — with type of assignment 2 required 	gG: 25A (690V,100kA), aM: 20A (690V,100kA), BS88: 25A (415V,80kA)		
for short-circuit protection of the auxiliary switch	gG: 10 A (500 V, 1 kA)		
required			
Installation/ mounting/ dimensions			
mounting position	+/-180° rotation possible on vertical mounting surface; can be tilted		
	forward and backward by +/- 22.5° on vertical mounting surface		
fastening method	screw and snap-on mounting onto 35 mm standard mounting rail according to DIN EN 60715		
side-by-side mounting	Yes		
height	102 mm		
width	45 mm		
depth	97 mm		
required spacing			
 with side-by-side mounting 			
— forwards	10 mm		
— upwards	10 mm		
— downwards	10 mm		
— at the side	0 mm		
 for grounded parts 			
— forwards	10 mm		
— upwards	10 mm		
— at the side	6 mm		
— downwards	10 mm		
for live parts			
— forwards	10 mm		
— upwards	10 mm		
— downwards	10 mm		
— at the side	6 mm		
Connections/ Terminals			
type of electrical connection			
for main current circuit	spring-loaded terminals		
for auxiliary and control circuit	spring-loaded terminals		
at contactor for auxiliary contacts	Spring-toaded terminals Spring-type terminals		
of magnet coil	Spring-type terminals		
type of connectable conductor cross-sections			
for main contacts			
— solid	2x (1 10 mm²)		
— solid — solid or stranded			
— finely stranded with core end processing	2x (1 10 mm²)		
— finely stranded with core end processing — finely stranded without core end processing	2x (1 6 mm²)		
art AWG cables for main contacts	2x (1 6 mm²)		
connectable conductor cross-section for main	2x (18 8)		
contacts			
• solid	1 10 mm²		
• stranded	1 10 mm²		
 finely stranded with core end processing 	1 6 mm²		

finely stranded without core end processing	1 6 mm²	
connectable conductor cross-section for auxiliary		
contacts		
 solid or stranded 	0.5 2.5 mm²	
 finely stranded with core end processing 	0.5 1.5 mm²	
finely stranded without core end processing	0.5 2.5 mm²	
type of connectable conductor cross-sections		
 for auxiliary contacts 		
— solid or stranded	2x (0.5 2.5 mm²)	
 finely stranded with core end processing 	2x (0.5 1.5 mm²)	
 finely stranded without core end processing 	2x (0.5 2.5 mm²)	
at AWG cables for auxiliary contacts	2x (20 14)	
AWG number as coded connectable conductor cross section		
• for main contacts	18 8	
 for auxiliary contacts 	20 14	
Safety related data		
product function		
mirror contact according to IEC 60947-4-1	Yes	
B10 value with high demand rate according to SN 31920	450 000	
proportion of dangerous failures		
 with low demand rate according to SN 31920 	40 %	
with high demand rate according to SN 31920	73 %	
failure rate [FIT] with low demand rate according to SN 31920	100 FIT	
T1 value for proof test interval or service life according to IEC 61508	20 y	
protection class IP on the front according to IEC 60529	IP20	
touch protection on the front according to IEC 60529	finger-safe, for vertical contact from the front	
suitability for use		
suitability for usesafety-related switching OFF	Yes	

Certificates/ approvais

General Product Approval



Confirmation





<u>KC</u>



EMC	Functional Safety/Safety of Machinery	Declaration of Conformity	Test Certificates	
	Type Examination Certificate	C€	Type Test Certificates/Test Report	Special Test Certificate

Marine / Shipping













Marine / Shipping

other





Confirmation



Confirmation

Information- and Downloadcenter (Catalogs, Brochures,...)

https://www.siemens.com/ic10

Industry Mall (Online ordering system)

https://mall.industry.siemens.com/mall/en/en/Catalog/product?mlfb=3RT2023-2AK60

Cax online generator

http://support.automation.siemens.com/WW/CAXorder/default.aspx?lang=en&mlfb=3RT2023-2AK60

Service&Support (Manuals, Certificates, Characteristics, FAQs,...)

https://support.industry.siemens.com/cs/ww/en/ps/3RT2023-2AK60

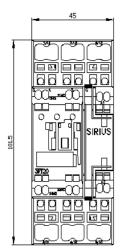
Image database (product images, 2D dimension drawings, 3D models, device circuit diagrams, EPLAN macros, ...)

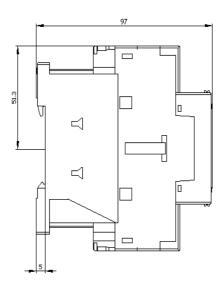
http://www.automation.siemens.com/bilddb/cax_de.aspx?mlfb=3RT2023-2AK60&lang=en

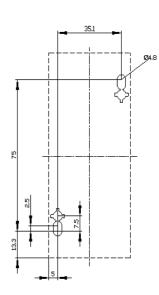
Characteristic: Tripping characteristics, I2t, Let-through current

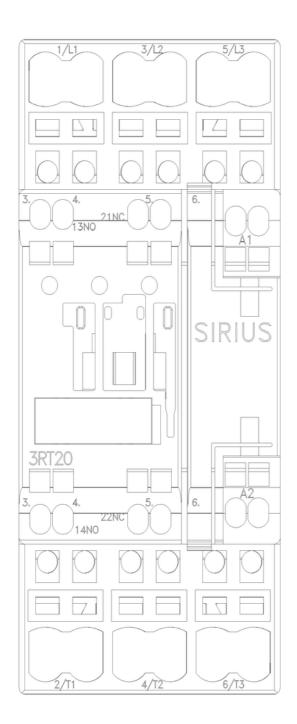
https://support.industry.siemens.com/cs/ww/en/ps/3RT2023-2AK60/char

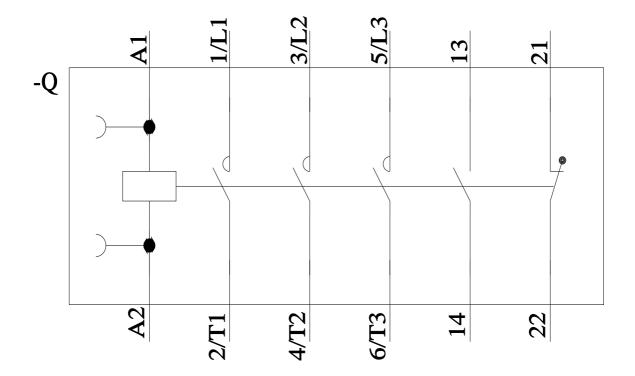
Further characteristics (e.g. electrical endurance, switching frequency)
http://www.automation.siemens.com/bilddb/index.aspx?view=Search&mlfb=3RT2023-2AK60&objecttype=14&gridview=view1











last modified: 6/2/2022 🖸