3SU1501-1AG60-1FA0

Data sheet



holder, 3-way, plastic, 1 NO+1 NC, LED module, white, 6-24 V AC/DC, screw terminal $\,$

product brand name	SIRIUS ACT
product designation	Holders
product type designation	3SU1
manufacturer's article number	
 of supplied contact module 	3SU1400-1AA10-1FA0
 of supplied contact module at position 1 	3SU1400-1AA10-1FA0
 of supplied LED module 	3SU1401-1BG60-1AA0
 of the supplied holder 	3SU1500-0AA10-0AA0
Actuator	
design of the actuating element	3-way with module
number of contact modules	1
Holder	
material of the holder	Plastic
Display	
number of LED modules	1
General technical data	
product function positive opening	Yes
product component	
• diode	Yes
 lamp transformer 	No
• light source	Yes
series resistor	No
insulation voltage rated value	320 V
degree of pollution	3
surge voltage resistance rated value	4 kV
protection class IP of the terminal	IP20, clamping screw tightened
shock resistance	
• acc. to IEC 60068-2-27	Sinusoidal half-wave 50g / 11 ms
• for railway applications acc. to DIN EN 61373	Category 1, Class B
vibration resistance	
• acc. to IEC 60068-2-6	10 500 Hz: 5g
● for railway applications acc. to DIN EN 61373	Category 1, Class B
operating frequency maximum	3 600 1/h
mechanical service life (switching cycles) typical	10
thermal current	10 A
reference code acc. to IEC 81346-2	U
continuous current of the C characteristic MCB	10 A; for a short-circuit current smaller than 400 A

continuous current of the quick DIAZED fuse link	10 A	
continuous current of the DIAZED fuse link gG	10 A	
 operating voltage at AC 		
— at 50 Hz rated value	6 24 V	
— at 60 Hz rated value	6 24 V	
 operating voltage at DC rated value 	6 24 V	
Power Electronics		
contact reliability	One maloperation per 100 million (17 V, 5 mA), one million (5 V, 1 mA)	maloperation per 10
Control circuit/ Control		
inrush current of LED module maximum	2 A	
Auxiliary circuit		
design of the contact of auxiliary contacts	Silver alloy	
number of NC contacts for auxiliary contacts	1	
number of NO contacts for auxiliary contacts	1	
operational current at AC-15 at 230 V rated value	6 A	
Connections/ Terminals		
type of electrical connection		
of modules and accessories	Screw-type terminal	
type of connectable conductor cross-sections		
 solid with core end processing 	2x (0.5 0.75 mm²)	
 solid without core end processing 	2x (1.0 1.5 mm²)	
finely stranded with core end processing	2x (0.5 1.5 mm²)	
finely stranded without core end processing	2x (1,0 1,5 mm²)	
at AWG cables	2x (18 14)	
tightening torque of the screws in the bracket	1 1.2 N·m	
tightening torque with screw-type terminals	 0.8 0.9 N·m	
Lamp		
type of light source	LED	
color of the light source	white	
light intensity	900 1 400 mcd	
Ambient conditions		
ambient temperature during operation	-25 +70 °C	
ambient temperature during storage	-40 +80 °C	
environmental category during operation acc. to IEC 60721	3M6, 3S2, 3B2, 3K6 (with relative air humidity of 10 95 %, no condensation in operation permitted)	
nstallation/ mounting/ dimensions		
fastening method	front panel mounting	
of modules and accessories	Front plate mounting	
height	40 mm	
width	30 mm	
shape of the installation opening	round	
installation width	30 mm	
installation depth	71.8 mm	
Certificates/ approvals		
General Product Approval	Declaration of Conformity	Test Certificates







Miscellaneous



Type Test Certificates/Test Report

Test Certificates

other

Special Test

Confirmation

Certificate

Further information

Information- and Downloadcenter (Catalogs, Brochures,...)

https://www.siemens.com/ic10

Industry Mall (Online ordering system)

https://mall.industry.siemens.com/mall/en/en/Catalog/product?mlfb=3SU1501-1AG60-1FA0

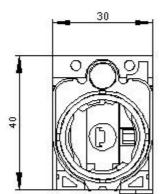
Cax online generator

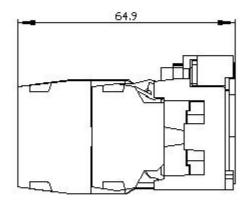
http://support.automation.siemens.com/WW/CAXorder/default.aspx?lang=en&mlfb=3SU1501-1AG60-1FA0

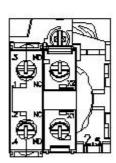
Service&Support (Manuals, Certificates, Characteristics, FAQs,...)

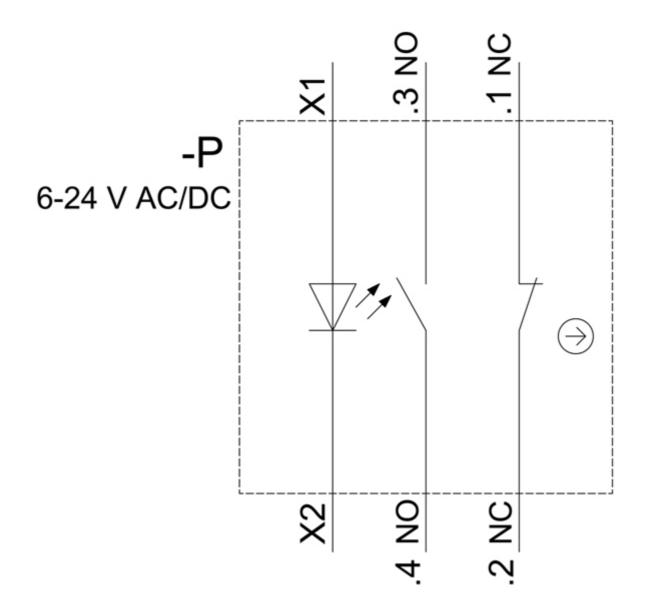
https://support.industry.siemens.com/cs/ww/en/ps/3SU1501-1AG60-1FA0

Image database (product images, 2D dimension drawings, 3D models, device circuit diagrams, EPLAN macros, ...) http://www.automation.siemens.com/bilddb/cax_de.aspx?mlfb=3SU1501-1AG60-1FA0&lang=en









last modified: 12/15/2020 🖸