


# DATASHEET

# RGB Color Light Sensor Surface - Mount EACLSST3227A2 EACLSST3227A1 EACLSST3227A0



#### Features

- Surface-mount plastic package
- High sensitivity for Red, Green, and Blue light source EACLSST3227A2 (λp= 620nm, Red) EACLSST3227A1 (λp= 550nm, Green) EACLSST3227A0 (λp= 470nm, Blue)
- · Good stable analog output with temperature shift
- Size: 3.2mm (L)\*2.7mm (W)\*1.1mm (H)
- Operating temperature performance, -40°C to 85°C
- Active area: 1.8 mm<sup>2</sup>
- · The product itself will remain within RoHS compliant version
- Compliance with EU REACH
- Compliance Halogen Free(Br < 900ppm, Cl < 900ppm, Br+Cl < 1500ppm)

#### Description

The EACLSST3227 series color sensor device is one channel Si photodiode sensitivity to Red, Green and Blue region spectrum in miniature SMD package. Everlight color sensor series product is the good effective and low cost solution to white color balance, color detection and color management applications.

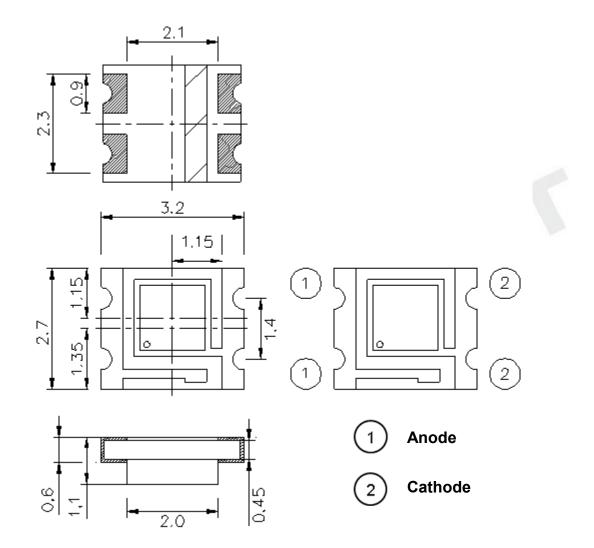
### Applications

- · Color adjustment for LED back light system
- · Color adjustment for LED projector
- · Color detection
- · White balance adjustment
- · Consumer and mobile appliances

DATASHEET Ambient Light Sensor Surface-Mount EACLSST3227A2 EACLSST3227A1 EACLSST3227A0

EVERLIGHT

# Package Dimensions



Unit : mm Tolerances : ±0.1mm

### **Absolute Maximum Ratings**

Parameter	Symbol	Condition	Rating	Units
Reverse Breakdown Voltage	VBR	I <sub>R</sub> = 100μΑ	35	V
Forward Voltage	VF	I⊧ = 10mA	0.5~1.3	V
Operating Temperature	T <sub>opr</sub>		-40 ~ +85	C
Storage Temperature	T <sub>stg</sub>		-40 ~ +85	C°
Soldering Temperature [Note]	T <sub>sol</sub>		260	C°

**Note:** Soldering time  $\leq$  5 seconds

# Electrical and Optical Characteristics (T<sub>a</sub>=25 $^{\circ}$ C)

Parameter	Symbol	Condition	MIN.	TYP.	MAX.	Unit
Peak Sensitivity Wavelength	λP	-		620		nm
Short-Circuit Current	lsc	Ev=100Lux V <sub>R</sub> =0V [Note]		0.086		μA
Light Current	IL1	Ev=100Lux V <sub>R</sub> =5V [Note]		0.091		μA
Light Current	Ev=1000Lux V <sub>R</sub> =5V [Note]		0.83		μA	
Reverse Dark Current	lо	Ev=0 V <sub>R</sub> = 10 V		2	10	nA
Total Capacitance	Ct	Ee=0mW /cm2 f=1MHz VR=5V		12		pF

### Red Color Sensor : CLS15-22C/L213R/TR8

**Note:** White Fluorescent light (Color Temperature = 6500K) is used as light source.

### Green Color Sensor: CLS15-22C/L213G/TR8

Parameter	Symbol	Condition	MIN.	TYP.	MAX.	Unit
Peak Sensitivity Wavelength	λP			550		nm
Short-Circuit Current	lsc	Ev=100Lux V <sub>R</sub> =0V [Note]		0.075		μA
Light Current	IL1	Ev=100Lux V <sub>R</sub> =5V [Note]		0.082		μA
Light Current I∟2	IL2	Ev=1000Lux V <sub>R</sub> =5V [Note]		0.72		μA
Reverse Dark Current	١D	Ev=0 Lux V <sub>R</sub> = 10 V		2	10	nA
Total Capacitance	Ct	Ee=0mW /cm2 f=1MHz VR=5V	Ţ.	12		pF

**Note:** White Fluorescent light (Color Temperature = 6500K) is used as light source.

## Blue Color Sensor: CLS15-22C/L213B/TR8

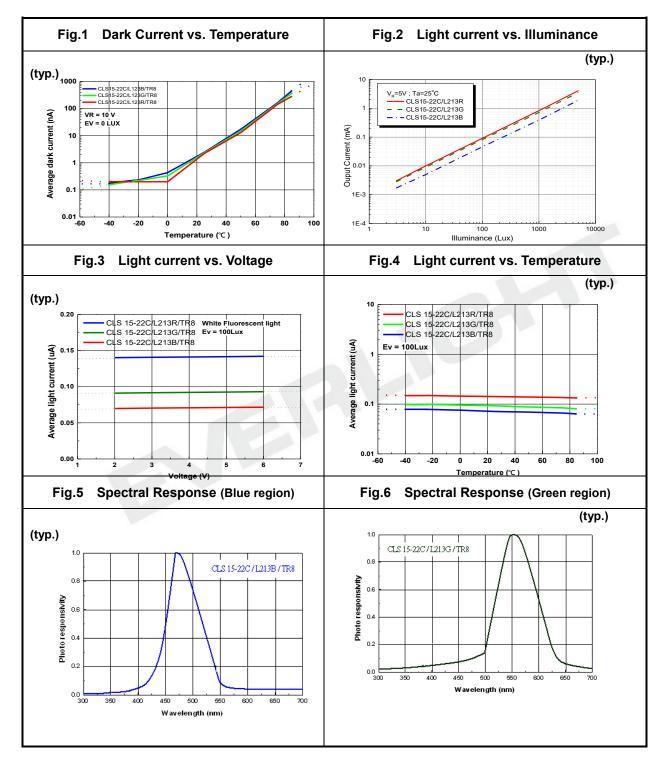
Parameter	Symbol	Condition	MIN.	TYP.	MAX.	Unit
Peak Sensitivity Wavelength	λp			470		nm
Short-Circuit Current	lsc	Ev=100Lux V <sub>R</sub> =0V [Note]		0.042		μA
Light Current	I <sub>L1</sub>	Ev=100Lux V <sub>R</sub> =5V [Note]		0.046		μA
	IL2	Ev=1000Lux V <sub>R</sub> =5V [Note]		0.39		μA
Reverse Dark Current	lo	Ev=0 Lux V <sub>R</sub> = 10 V		2	10	nA
Total Capacitance	Ct	Ee=0mW /cm2 f=1MHz VR=5V		12		pF

Note: White Fluorescent light (Color Temperature = 6500K) is used as light source.

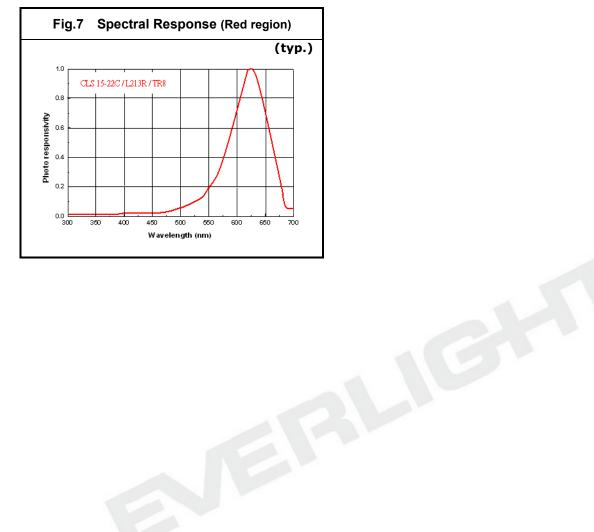
DATASHEET Ambient Light Sensor Surface-Mount EACLSST3227A2 EACLSST3227A1 EACLSST3227A0

EVERLIGHT

### **Typical Electro-Optical Characteristics Curves**







# EVERLIGHT

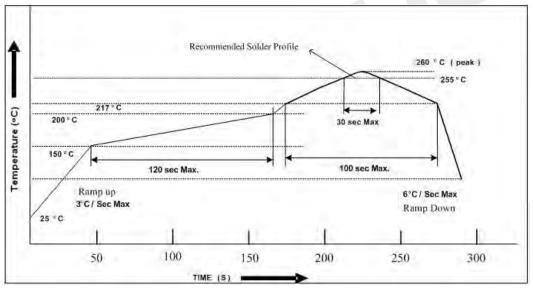
### **Recommended method of storage**

- 1. Do not open moisture proof bag before devices are ready to use.
- 2. Shelf life in sealed bag from the bag seal date: 18 months at 10°C~30°C and < 90% RH.
- 3. After opening the package, the devices must be stored at 10°C~30°C and ≤ 60%RH, and used within 168 hours (floor life).
- 4. If the moisture absorbent material (desiccant material) has faded or unopened bag has exceeded the shelf life or devices (out of bag) have exceeded the floor life, baking treatment is required.
- 5. If baking is required, refer to IPC/JEDEC J-STD-033 for bake procedure or recommend the following conditions:
  192 hours at 40°C +5/-0°C and < 5 % RH (reeled/tubed/loose units) or</li>

96 hours at 60°C  $\pm$  5°C and < 5 % RH (reeled/tubed/loose units) or

24 hours at  $125^{\circ}C \pm 5^{\circ}C$ , not suitable for reel or tubes.

### **Recommended Solder Profile**



Notice:

- 1. Reflow soldering should not be done more than two times.
- 2. When soldering, do not put stress on the devices during heating.
- 3. After soldering, do not warp the circuit board.
- 4. Reference: IPC/JEDEC J-STD-020D

# EVERLIGHT

### **Soldering Iron**

Each terminal is to go to the tip of soldering iron temperature less than 350°C for 3 seconds within once in less than the soldering iron capacity 25W. Leave two seconds and more intervals, and do soldering of each terminal. Be careful because the damage of the product is often started at the time of the hand solder.

### Repairing

Repair should not be done after the device have been soldered. When repairing is unavoidable, a double-head soldering iron should be used (as below figure). It should be confirmed beforehand whether the characteristics of the device will or will not be damaged by repairing.


0	X



### **Packing Quantity Specification**

2000 PCS/ 1 Reel

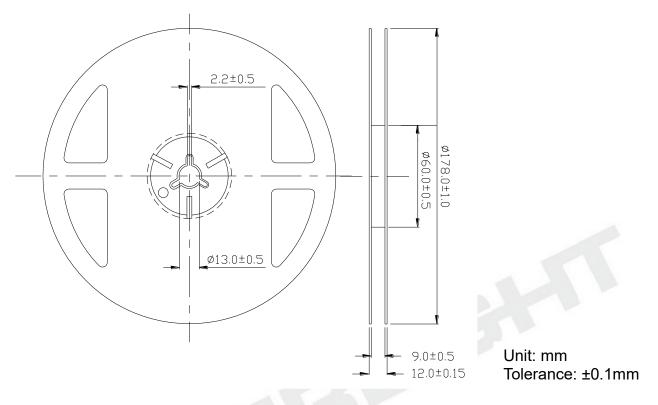
### Label Format



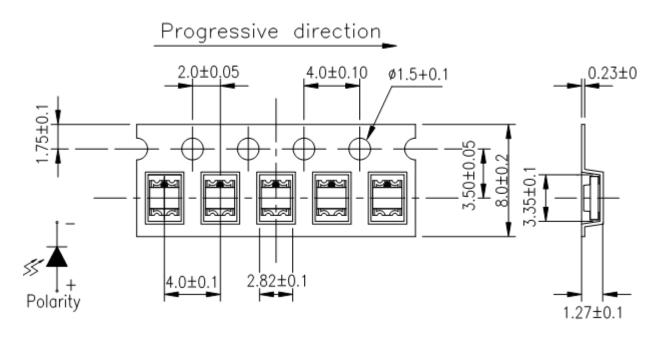
- **CPN: Customer's Production Number**
- **P/N : Production Number**
- **QTY: Packing Quantity**
- CAT: Ranks
- **HUE: Peak Wavelength**
- **REF: Reference**
- LOT No: Lot Number
- **MADE IN TAIWAN: Production Place**

EVERLIGHT

### **Reel Dimensions**

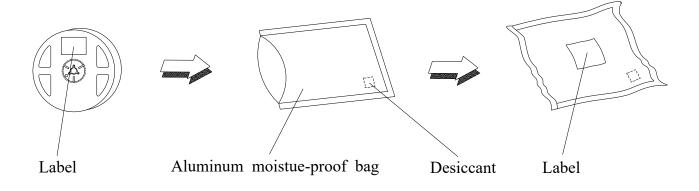


**Tape Dimensions** 



**Moisture Resistant Packaging** 

Unit: mm Tolerance: ±0.1mm



### DISCLAIMER

- 1. EVERLIGHT reserves the right(s) on the adjustment of product material mix for the specification.
- 2. The product meets EVERLIGHT published specification for a period of twelve (12) months from date of shipment.
- 3. The graphs shown in this datasheet are representing typical data only and do not show guaranteed values.
- 4. When using this product, please observe the absolute maximum ratings and the instructions for using outlined in these specification sheets. EVERLIGHT assumes no responsibility for any damage resulting from the use of the product which does not comply with the absolute maximum ratings and the instructions included in these specification sheets.
- 5. These specification sheets include materials protected under copyright of EVERLIGHT. Reproduction in any form is prohibited without obtaining EVERLIGHT's prior consent.
- 6. This product is not intended to be used for military, aircraft, automotive, medical, life sustaining or life saving applications or any other application which can result in human injury or death. Please contact authorized Everlight sales agent for special application request.