



Features

- 1.8mm Contact Gap Available
- · Wide Contact Terminals for Better Heat Transfer
- Made in Accordance to IEC 60335-1
- 1.8mm Contact Gap Model Meets IEC 62109-2
- Meets EN61095; AC7a at 85°C
- UL/cUL Recognized

Contact Data*

Contact Arrangement	1A = SPST		
Contact Rating	1.8mm Contact Gap: 35A @ 250/277VAC; Resistive, 50K cycles, 85°C		
	Standard Contact Gap: 50A @ 250/277VAC; General Purpose & Resistive, 20K cycles, 20°C		
Contact Resistance	< 30 milliohms initial		
Contact Material	AgSnO ₂		
Maximum Switching Power	13850VA		
Maximum Switching Voltage	277VAC		
Maximum Switching Current	50A		

Coil Data DC Parameters*

Coil Voltage VDC		Coil Resistance Ω +/- 10%	Pick Up Voltage VDC (max) 75% of rated	Release Voltage VDC (min) 10% of rated	Coil Power W	Operate Time ms	Release Time ms	
Rated	Max	2.25W	voltage	voltage				
12	15.6	64	9.0	1.2	2.25W	≤15	≤10	
24	31.2	256	18.0	2.4	2.2300			

General Data*

Electrical Life @ rated load	100K cycles, average		
Mechanical Life	500K cycles, average		
Insulation Resistance	1000M Ω min. @ 500VDC initial		
Dielectric Strength Coil to Contact	4000V rms min. @ sea level		
Contact to Contact	2500V rms min. @ sea level		
Shock Resistance	98m/s² for 11 ms		
Vibration Resistance	1.50mm double amplitude 10~55Hz		
Operating Temperature	-40°C to +125°C		
Storage Temperature	-40°C to +155°C		
Solderability	260°C for 5 s		
Weight	30g		

* Values can change due to the switching frequency, desired reliability levels, environmental conditions and in-rush load levels. It is recommended to test actual load conditions for the application. It is the user's responsibility to determine the performance suitability for their specific application. The use of any coil voltage less than the rated coil voltage may compromise the operation of the relay.



Relay & Switch





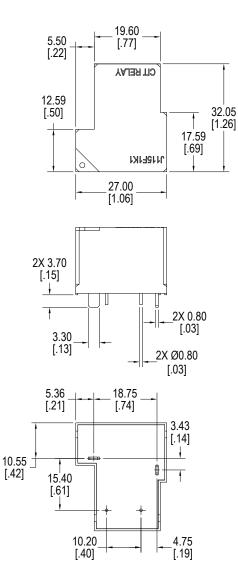
Ordering Information

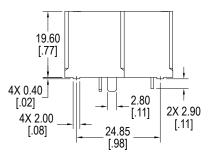
1. Series	J115F1K	1A	Н	12VDC	S	К	2.25
J115F1K							
2. Contact Arrangement 1A = SPST N.O.							
3. Contact Raging H = 50A with standard contact g	ap; 35A with 1.	8mm contact ga	ıp				
4. Coil Voltages 12VDC 24VDC							
5. Sealing Options S = Sealed, standard							
6. Contact Material Blank = AgSnO2							
7. Contact Gap Blank = Standard Contact Ga K = 1.8mm Contact Gap	p						
8. Coil Power 2.25 = 2.25W							



Dimensions

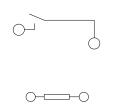
Units = mm

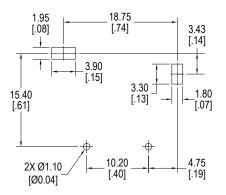




Schematics & PC Layouts

Bottom Views





Dimensions are shown for reference purposes only. Specifications and availability subject to change without notice. J115F1K Rev B 10/2022