

SPECIFICATION SHEET



Terabee 3Dcam VGA combines price, performance and versatility to come out a winner. Robust, IP65 and IP67-rated, this device is the smallest, lightest and most affordable industrial-grade Time-of-Flight 3D camera in its class. With the widest field of view (90°, 67.5°), VGA resolution (640 x 480 pixels) and IP65 and IP67 ratings, 3Dcam VGA is a key component in industrial automation and industry 4.0 solutions. Applications include logistics, mobile robotics, human-machine interaction, level monitoring, smart agriculture and people and movement detection. You are free to use existing code libraries and to run applications on the edge for even greater process efficiency.

Key features





SPECIFICATION SHEET

Applications



Logistics



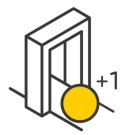
Human-machine interaction & mobile robotics



Level monitoring



Smart agriculture



People and movement detection





SPECIFICATION SHEET

Technical specifications

Product code	TB-3DCAM-VGAS-940 (base connectors) TB-3DCAM-VGAB-940 (back connectors)		
Performance			
Detection principle	Near infrared Time-of-Flight		
Resolution	640 pixels × 480 pixels (VGA)		
Output information	Depth, active (or passive) infrared, point cloud		
Range (a)(b)	0.35 m to 5 m		
Frame rate (c)	Up to 30 frames per second (FPS)		
Output distance resolution	1 mm		
Accuracy (a) (b)	~5 mm (below 1 m), 1-2% (above 1 m)		
Repeatability (a) (b)	< 1.5%		
Field of View (FOV)	90° × 67.5°		
Angle per pixel	0.14° × 0.14°		
Image area ^(d)	2.0 m × 1.33 m, at 1 m target distance 10.0 m × 6.7 m, at 5 m target distance		
Light source wavelength	940 nm - Laser Class 1 (e)		
On-board computing	Quad-core ARM Cortex A53 @ 1.2 GHz, 1GB SDRAM 32 GB SD Flash. Linux® (DietPi) operating system		
Electronics			
Supply voltage V _{IN} DC	10-30 V		
Max power consumption ^(f)	10 W		
Interfaces			
Data connectivity	Proprietary protocol over TCP/IP		
Digital output ®	1x Open Collector (source, <500 mA) on M12 5-pin Programmable via SW as static or pulse width modulation (PWM)		
Serial interface (console)	RS485 (half-duplex) on Connector 1 - Power (PWR)		
Data interface	Gigabit Ethernet on Connector 2 - Ethernet (ETH)		
Visual notification	LED (multicolor)		
Mechanics			
Dimensions ^(h) [mm] L × W × H	100 × 103 × 32 (TB-3DCAM-VGAS-940) 100 × 87 × 49.5 (TB-3DCAM-VGAB-940)		
Weight ^(h)	435 g (TB-3DCAM-VGAS-940) 477 g (TB-3DCAM-VGAB-940)		
Enclosure rating ^(e)	IP65 and IP67		
Housing material	Aluminum, acrylic glass		
Type of connection	Connector 1 - Power (PWR): M12 A-coded male connector, 5-pin Connector 2 - Ethernet (ETH): M12 X-coded female connector, 8-pin		
Ambient temperature operation (at V_{IN} = 24 V)	-10°C to +45°C		
Mounting	Sides, front, and back-side with threaded holes for M5 and $\mbox{\em 14}^{\prime\prime}\mbox{-20}$ tripod screws Alignment (4H7) pinholes on sides		
Software			
Client machine	x86_64 PC		
Operating system for companion software develop- ment kit (SDK) and graphical user interface (GUI)	Linux® (Ubuntu 18.04 and 20.04, 64-bit) ⁽ⁱ⁾ Microsoft Windows® 10, 64-bit		
SDK programming language(s)	C++ ^(j) , Python ^(k)		
Initialization time	10 s		
Third-party compatibility	OpenCV, ROS (Melodic, Noetic)		
Conformity			
Reference standard (e)	CE, RoHS, Laser Class 1, Vibration & Shock		

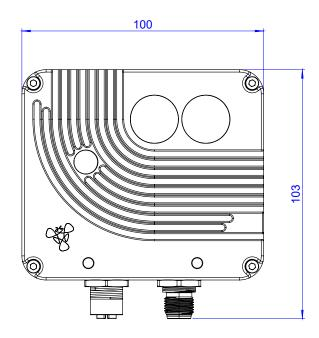


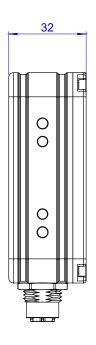
SPECIFICATION SHEET

- (a) Specifications are derived from tests in controlled conditions (target with 80% diffuse reflectivity, indoor fluorescent lighting, ambient temperature around 25°C, subject to change). Note that bright sunlight, target surface reflectivity, and other variables can affect camera performance.
- (b) Calculated around the center over ~20% of the total pixels. Repeatability is evaluated as one standard deviation over multiple measurements over time. Data subject to change.
- (c) Can vary depending on network conditions and programming/output choices.
- (d) Derived from Field of View (FOV). If frame distortion removal is applied, you need to consider a 5% reduction in each direction.
- (e) Refer to the conformity certificate in the User Manual for details
- (f) Without load
- (g) The digital output (static or PWM) pin has to be considered 'Auxiliary' as its activation and/or modulation (PWM logic is arbitrary, i.e., it requires the user to program the camera depending on the specific application.
- (h) Including M12 connectors
- (i) Debian-based distributions in general, but only Ubuntu 18.04 and 20.04, 64-bit, tested
- (j) C++ from version 17 Mingw64 and MSVC2019 environments (Microsoft Windows®)
- (k) Python version 3.6 (Linux® Ubuntu 18.04), version 3.8 (Linux® Ubuntu 20.04 and Microsoft Windows®)

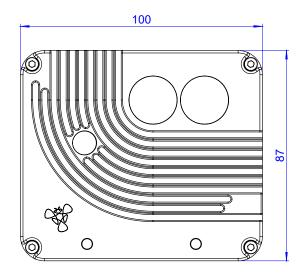
Dimensions including connectors (in mm)

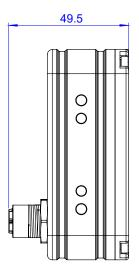
Base connectors (TB-3DCAM-VGAS-940)





Back connectors (TB-3DCAM-VGAB-940)







SPECIFICATION SHEET

Connector 1 - Power (PWR) - pinout

M12 A-coded (male)	Pin No.	Function	Description
2 1	1	V _{IN} DC	+10 to 30 V power supply
	2	GND	Ref. potential (power supply and data)
	3	Static - PWM	Digital output (static or PWM)
3 4	4	Tx/Rx+	RS485 differential line (debug console)
	5	Tx/Rx-	RS485 differential line (debug console)

Connector 2 - Ethernet (ETH) - pinout

M12 A-coded (male)	Pin No.	Function	Description
	1, 2	D1+,D1-	Gigabit Ethernet
3 6	3, 4	D2+,D2-	
0 0	5, 6	D3+,D3-	
	7, 8	D4+,D4-	

The name TERABEE® and the 🔻 ® are registered trademarks in the following countries: China, European Union, France, South Korea, Switzerland, Taiwan, United Kingdom and United States.

Terabee reserves the right to make changes, corrections, modifications or improvements to this document, and the products and services described herein at any time, without notice.