SIEMENS

Data sheet

3RT2036-3AC20



power contactor, AC-3 51 A, 22 kW / 400 V 1 NO + 1 NC, 24 V AC, 50 / 60 Hz, 3-pole, size S2, spring-loaded terminal

product brand name	SIRIUS	
product designation	Power contactor	
product type designation	3RT2	
General technical data		
size of contactor	S2	
product extension		
 function module for communication 	No	
auxiliary switch	Yes	
power loss [W] for rated value of the current		
 at AC in hot operating state 	12 W	
 at AC in hot operating state per pole 	4 W	
 without load current share typical 	17.2 W	
insulation voltage		
 of main circuit with degree of pollution 3 rated value 	690 V	
 of auxiliary circuit with degree of pollution 3 rated value 	690 V	
surge voltage resistance		
 of main circuit rated value 	6 kV	
 of auxiliary circuit rated value 	6 kV	
maximum permissible voltage for safe isolation between coil and main contacts according to EN 60947-1	400 V	
shock resistance at rectangular impulse		
• at AC	11.8g / 5 ms, 7.4g / 10 ms	
shock resistance with sine pulse		
• at AC	18.5g / 5 ms, 11.6g / 10 ms	
mechanical service life (switching cycles)		
 of contactor typical 	10 000 000	
 of the contactor with added electronically optimized auxiliary switch block typical 	5 000 000	
 of the contactor with added auxiliary switch block typical 	10 000 000	
reference code according to IEC 81346-2	Q	
Substance Prohibitance (Date)	10/01/2014	
Ambient conditions		
installation altitude at height above sea level maximum	2 000 m	
ambient temperature		
 during operation 	-25 +60 °C	
during storage	-55 +80 °C	
relative humidity minimum	10 %	
relative humidity at 55 °C according to IEC 60068-2-30 maximum	95 %	

Main circuit	
number of poles for main current circuit	3
number of NO contacts for main contacts	3
operating voltage	
 at AC-3 rated value maximum 	690 V
 at AC-3e rated value maximum 	690 V
operational current	
 at AC-1 at 400 V at ambient temperature 40 °C rated value 	70 A
• at AC-1	
 — up to 690 V at ambient temperature 40 °C rated value 	70 A
— up to 690 V at ambient temperature 60 °C rated value	60 A
• at AC-3	
— at 400 V rated value	51 A
— at 500 V rated value	51 A
— at 690 V rated value	24 A
• at AC-3e	
— at 400 V rated value	51 A
— at 500 V rated value	51 A
— at 690 V rated value	24 A
 at AC-4 at 400 V rated value 	41 A
 at AC-5a up to 690 V rated value 	61.6 A
• at AC-5b up to 400 V rated value	41.5 A
● at AC-6a	
— up to 230 V for current peak value n=20 rated value	43.2 A
 up to 400 V for current peak value n=20 rated value 	43.2 A
 — up to 500 V for current peak value n=20 rated value 	43.2 A
 — up to 690 V for current peak value n=20 rated value 	24 A
 at AC-6a up to 230 V for current peak value n=30 rated value 	28.8 A
 — up to 400 V for current peak value n=30 rated value 	28.8 A
 — up to 500 V for current peak value n=30 rated value 	28.8 A
— up to 690 V for current peak value n=30 rated value	24 A
minimum cross-section in main circuit at maximum AC-1 rated value operational current for approx. 200000 operating	25 mm ²
cycles at AC-4	
 at 400 V rated value 	24 A
• at 690 V rated value	20 A
operational current	
• at 1 current path at DC-1	
— at 24 V rated value	55 A
— at 110 V rated value	4.5 A
— at 220 V rated value	1A
— at 440 V rated value	0.4 A
— at 600 V rated value	0.25 A
 with 2 current paths in series at DC-1 	
— at 24 V rated value	55 A
— at 110 V rated value	45 A
— at 220 V rated value	5 A
— at 440 V rated value	1A
— at 600 V rated value	0.8 A
	0.07
 with 3 current paths in series at DC-1 	

— at 24 V rated value	55 A
— at 110 V rated value	55 A
— at 220 V rated value	45 A
— at 440 V rated value	2.9 A
— at 600 V rated value	1.4 A
 at 1 current path at DC-3 at DC-5 	
— at 24 V rated value	35 A
— at 110 V rated value	2.5 A
— at 220 V rated value	1 A
— at 440 V rated value	0.1 A
— at 600 V rated value	0.06 A
 with 2 current paths in series at DC-3 at DC-5 	
— at 24 V rated value	55 A
— at 110 V rated value	25 A
— at 220 V rated value	5 A
— at 440 V rated value	0.27 A
— at 600 V rated value	0.16 A
• with 3 current paths in series at DC-3 at DC-5	0.1074
- at 24 V rated value	55 A
— at 24 v rated value — at 110 V rated value	55 A
- at 220 V rated value	25 A
- at 440 V rated value	0.6 A
— at 600 V rated value	0.35 A
operating power	
• at AC-2 at 400 V rated value	22 kW
• at AC-3	
— at 230 V rated value	15 kW
— at 400 V rated value	22 kW
— at 500 V rated value	30 kW
— at 690 V rated value	22 kW
• at AC-3e	
— at 400 V rated value	22 kW
— at 500 V rated value	30 kW
— at 690 V rated value	22 kW
operating power for approx. 200000 operating cycles	
at 400 V rated value	12.6 kW
at 690 V rated value	18.2 kW
operating apparent power at AC-6a	
• up to 230 V for current peak value n=20 rated value	17.2 kVA
• up to 400 V for current peak value n=20 rated value	29.9 kVA
• up to 500 V for current peak value n=20 rated value	37.4 kVA
up to 690 V for current peak value n=20 rated value	28.6 kVA
operating apparent power at AC-6a	
• up to 230 V for current peak value n=30 rated value	11.4 kVA
 up to 400 V for current peak value n=30 rated value 	19.9 kVA
 up to 500 V for current peak value n=30 rated value 	24.9 kVA
up to 690 V for current peak value n=30 rated value	28.6 kVA
short-time withstand current in cold operating state up to 40 °C	
 limited to 1 s switching at zero current maximum 	937 A; Use minimum cross-section acc. to AC-1 rated value
 limited to 5 s switching at zero current maximum 	697 A; Use minimum cross-section acc. to AC-1 rated value
 limited to 10 s switching at zero current maximum 	468 A; Use minimum cross-section acc. to AC-1 rated value
 limited to 30 s switching at zero current maximum 	282 A; Use minimum cross-section acc. to AC-1 rated value
 limited to 60 s switching at zero current maximum 	229 A; Use minimum cross-section acc. to AC-1 rated value
no-load switching frequency	
• at AC	5 000 1/h
operating frequency	
• at AC-1 maximum	1 000 1/h
• at AC-2 maximum	600 1/h
• at AC-3 maximum	800 1/h

• at AC-3e maximum	800 1/h
• at AC-4 maximum	250 1/h
Control circuit/ Control	230 1/11
type of voltage of the control supply voltage	AC
control supply voltage at AC	AC
at 50 Hz rated value	24 V
	24 V 24 V
at 60 Hz rated value operating range factor control supply voltage rated	24 V
value of magnet coil at AC	
• at 50 Hz	0.8 1.1
• at 60 Hz	0.85 1.1
apparent pick-up power of magnet coil at AC	
• at 50 Hz	210 VA
• at 60 Hz	188 VA
inductive power factor with closing power of the coil	
• at 50 Hz	0.69
• at 60 Hz	0.65
apparent holding power of magnet coil at AC	
• at 50 Hz	17.2 VA
• at 60 Hz	16.5 VA
inductive power factor with the holding power of the	
coil	
• at 50 Hz	0.36
• at 60 Hz	0.39
closing delay	
• at AC	10 80 ms
opening delay	
• at AC	10 18 ms
arcing time	10 20 ms
control version of the switch operating mechanism	Standard A1 - A2
Auxiliary circuit	
number of NC contacts for auxiliary contacts	1
instantaneous contact	
	1 1
instantaneous contact number of NO contacts for auxiliary contacts	
instantaneous contact number of NO contacts for auxiliary contacts instantaneous contact	1
instantaneous contact number of NO contacts for auxiliary contacts instantaneous contact operational current at AC-12 maximum	1
instantaneous contact number of NO contacts for auxiliary contacts instantaneous contact operational current at AC-12 maximum operational current at AC-15	1 10 A
instantaneous contact number of NO contacts for auxiliary contacts instantaneous contact operational current at AC-12 maximum operational current at AC-15 • at 230 V rated value	1 10 A 10 A
instantaneous contact number of NO contacts for auxiliary contacts instantaneous contact operational current at AC-12 maximum operational current at AC-15 • at 230 V rated value • at 400 V rated value	1 10 A 10 A 3 A
instantaneous contact number of NO contacts for auxiliary contacts instantaneous contact operational current at AC-12 maximum operational current at AC-15 • at 230 V rated value • at 400 V rated value • at 500 V rated value	1 10 A 10 A 3 A 2 A
instantaneous contact number of NO contacts for auxiliary contacts instantaneous contact operational current at AC-12 maximum operational current at AC-15 • at 230 V rated value • at 400 V rated value • at 500 V rated value • at 690 V rated value	1 10 A 10 A 3 A 2 A
instantaneous contact number of NO contacts for auxiliary contacts instantaneous contact operational current at AC-12 maximum operational current at AC-15 • at 230 V rated value • at 400 V rated value • at 500 V rated value • at 690 V rated value operational current at DC-12	1 10 A 10 A 3 A 2 A 1 A
instantaneous contact number of NO contacts for auxiliary contacts instantaneous contact operational current at AC-12 maximum operational current at AC-15 • at 230 V rated value • at 400 V rated value • at 500 V rated value • at 690 V rated value • at 24 V rated value	1 10 A 10 A 3 A 2 A 1 A 10 A
instantaneous contact number of NO contacts for auxiliary contacts instantaneous contact operational current at AC-12 maximum operational current at AC-15 • at 230 V rated value • at 400 V rated value • at 500 V rated value • at 690 V rated value • at 24 V rated value • at 48 V rated value	1 10 A 10 A 3 A 2 A 1 A 10 A 6 A
instantaneous contact number of NO contacts for auxiliary contacts instantaneous contact operational current at AC-12 maximum operational current at AC-15 • at 230 V rated value • at 400 V rated value • at 500 V rated value • at 690 V rated value • at 24 V rated value • at 24 V rated value • at 48 V rated value • at 60 V rated value	1 10 A 10 A 3 A 2 A 1 A 10 A 6 A 6 A
instantaneous contact number of NO contacts for auxiliary contacts instantaneous contact operational current at AC-12 maximum operational current at AC-15 • at 230 V rated value • at 400 V rated value • at 500 V rated value • at 690 V rated value operational current at DC-12 • at 24 V rated value • at 48 V rated value • at 60 V rated value • at 60 V rated value • at 110 V rated value	1 10 A 10 A 3 A 2 A 1 A 10 A 6 A 6 A 3 A
instantaneous contact number of NO contacts for auxiliary contacts instantaneous contact operational current at AC-12 maximum operational current at AC-15 • at 230 V rated value • at 400 V rated value • at 500 V rated value • at 690 V rated value • at 690 V rated value • at 24 V rated value • at 24 V rated value • at 48 V rated value • at 400 V rated value • at 400 V rated value • at 20 V rated value • at 220 V rated value • at 600 V rated value • at 600 V rated value	1 10 A 10 A 3 A 2 A 1 A 10 A 6 A 6 A 6 A 3 A 2 A
instantaneous contact number of NO contacts for auxiliary contacts instantaneous contact operational current at AC-12 maximum operational current at AC-15 • at 230 V rated value • at 400 V rated value • at 500 V rated value • at 690 V rated value • at 690 V rated value • at 24 V rated value • at 48 V rated value • at 48 V rated value • at 60 V rated value • at 110 V rated value • at 125 V rated value • at 220 V rated value	1 10 A 10 A 3 A 2 A 1 A 10 A 6 A 6 A 3 A 2 A 1 A 1 A 0.15 A
instantaneous contact number of NO contacts for auxiliary contacts instantaneous contact operational current at AC-12 maximum operational current at AC-15 • at 230 V rated value • at 400 V rated value • at 500 V rated value • at 690 V rated value • at 690 V rated value • at 24 V rated value • at 24 V rated value • at 48 V rated value • at 400 V rated value • at 400 V rated value • at 20 V rated value • at 220 V rated value • at 600 V rated value • at 600 V rated value	1 10 A 10 A 3 A 2 A 1 A 10 A 6 A 6 A 6 A 3 A 2 A 1 A 10 A
instantaneous contact number of NO contacts for auxiliary contacts instantaneous contact operational current at AC-12 maximum operational current at AC-15 • at 230 V rated value • at 400 V rated value • at 500 V rated value • at 690 V rated value • at 690 V rated value • at 24 V rated value • at 48 V rated value • at 60 V rated value • at 110 V rated value • at 125 V rated value • at 220 V rated value • at 600 V rated value • at 220 V rated value • at 600 V rated value	1 10 A 10 A 3 A 2 A 1 A 10 A 6 A 6 A 3 A 2 A 1 A 10 A
instantaneous contact number of NO contacts for auxiliary contacts instantaneous contact operational current at AC-12 maximum operational current at AC-15 • at 230 V rated value • at 400 V rated value • at 500 V rated value • at 690 V rated value • at 690 V rated value • at 24 V rated value • at 48 V rated value • at 60 V rated value • at 110 V rated value • at 125 V rated value • at 220 V rated value • at 220 V rated value • at 220 V rated value • at 600 V rated value • at 600 V rated value • at 24 V rated value • at 600 V rated value • at 24 V rated value • at 24 V rated value • at 600 V rated value	1 10 A 10 A 3 A 2 A 1 A 10 A 6 A 6 A 3 A 2 A 1 A 10 A
instantaneous contact number of NO contacts for auxiliary contacts instantaneous contact operational current at AC-12 maximum operational current at AC-15 • at 230 V rated value • at 400 V rated value • at 500 V rated value • at 690 V rated value • at 690 V rated value • at 24 V rated value • at 48 V rated value • at 48 V rated value • at 110 V rated value • at 125 V rated value • at 220 V rated value • at 220 V rated value • at 600 V rated value • at 10 V rated value • at 10 V rated value • at 10 V rated value • at 48 V rated value • at 48 V rated value • at 48 V rated value • at 400 V rated value	1 10 A 10 A 3 A 2 A 1 A 10 A 6 A 6 A 3 A 2 A 1 A 10 A 6 A 3 A 2 A 1 A 10 A 6 A 3 A 2 A 1 A 10 A 6 A 6 A 3 A 2 A 1 A 1 A
instantaneous contact number of NO contacts for auxiliary contacts instantaneous contact operational current at AC-12 maximum operational current at AC-15 • at 230 V rated value • at 400 V rated value • at 500 V rated value • at 690 V rated value • at 690 V rated value • at 24 V rated value • at 24 V rated value • at 48 V rated value • at 60 V rated value • at 110 V rated value • at 220 V rated value • at 220 V rated value • at 600 V rated value • at 125 V rated value • at 220 V rated value • at 600 V rated value • at 220 V rated value • at 125 V rated value • at 220 V rated value • at 125 V rated value	1 10 A 10 A 3 A 2 A 1 A 10 A 6 A 6 A 6 A 3 A 2 A 1 A 10 A 10 A 6 A 10 A 1
instantaneous contact number of NO contacts for auxiliary contacts instantaneous contact operational current at AC-12 maximum operational current at AC-15 • at 230 V rated value • at 400 V rated value • at 500 V rated value • at 690 V rated value • at 690 V rated value • at 24 V rated value • at 24 V rated value • at 48 V rated value • at 60 V rated value • at 110 V rated value • at 220 V rated value • at 220 V rated value • at 600 V rated value • at 125 V rated value • at 220 V rated value • at 24 V rated value • at 24 V rated value • at 25 V rated value • at 200 V rated value	1 10 A 10 A 3 A 2 A 1 A 10 A 6 A 6 A 6 A 3 A 2 A 1 A 10 A 6 A 10 A 2 A 1 A 10 A 6 A 6 A 1 A 1 A 1 A 1 A 1 A 1 A 1 A 1
instantaneous contact number of NO contacts for auxiliary contacts instantaneous contact operational current at AC-12 maximum operational current at AC-15 • at 230 V rated value • at 400 V rated value • at 500 V rated value • at 690 V rated value • at 690 V rated value • at 24 V rated value • at 24 V rated value • at 48 V rated value • at 60 V rated value • at 110 V rated value • at 125 V rated value • at 220 V rated value • at 600 V rated value • at 600 V rated value • at 600 V rated value • at 125 V rated value • at 600 V rated value • at 220 V rated value • at 600 V rated value	1 10 A 10 A 3 A 2 A 1 A 10 A 6 A 6 A 6 A 6 A 3 A 2 A 1 A 10 A 2 A 1 A 10 A 0.15 A 10 A 0.15 A
instantaneous contact number of NO contacts for auxiliary contacts instantaneous contact operational current at AC-12 maximum operational current at AC-15 • at 230 V rated value • at 400 V rated value • at 500 V rated value • at 690 V rated value • at 690 V rated value • at 24 V rated value • at 48 V rated value • at 60 V rated value • at 110 V rated value • at 125 V rated value • at 600 V rated value • at 600 V rated value • at 220 V rated value • at 220 V rated value • at 220 V rated value • at 25 V rated value • at 20 V rated value • at 48 V rated value • at 20 V rated value • at 60 V rated value • at 60 V rated value • at 110 V rated value • at 125 V rated value • at 220 V rated value	1 10 A 10 A 3 A 2 A 1 A 10 A 6 A 6 A 6 A 3 A 2 A 1 A 10 A 6 A 10 A 2 A 1 A 10 A 6 A 6 A 1 A 1 A 1 A 1 A 1 A 1 A 1 A 1
instantaneous contact number of NO contacts for auxiliary contacts instantaneous contact operational current at AC-12 maximum operational current at AC-15 • at 230 V rated value • at 400 V rated value • at 400 V rated value • at 500 V rated value • at 690 V rated value • at 690 V rated value • at 24 V rated value • at 48 V rated value • at 10 V rated value • at 110 V rated value • at 220 V rated value • at 600 V rated value • at 24 V rated value • at 220 V rated value • at 220 V rated value • at 24 V rated value • at 25 V rated value • at 20 V rated value • at 600 V rated value • at 600 V rated value • at 110 V rated value • at 125 V rated value • at 125 V rated value • at 125 V rated value • at 100 V rated value • at 200 V rated value	1 10 A 10 A 3 A 2 A 1 A 10 A 6 A 6 A 6 A 6 A 3 A 2 A 1 A 10 A 2 A 1 A 10 A 0.15 A 10 A 0.15 A
instantaneous contact number of NO contacts for auxiliary contacts instantaneous contact operational current at AC-12 maximum operational current at AC-15 • at 230 V rated value • at 400 V rated value • at 400 V rated value • at 500 V rated value • at 690 V rated value • at 690 V rated value • at 24 V rated value • at 48 V rated value • at 48 V rated value • at 110 V rated value • at 125 V rated value • at 220 V rated value • at 600 V rated value • at 600 V rated value • at 220 V rated value • at 48 V rated value • at 48 V rated value • at 600 V rated value • at 110 V rated value • at 125 V rated value • at 600 V rated va	1 10 A 10 A 3 A 2 A 1 A 10 A 6 A 6 A 6 A 3 A 2 A 1 A 10 A 6 A 6 A 3 A 2 A 1 A 0.15 A 10 A 0.15 A 10 A 0.15 A 1 A 1 A 1 A 1 A 1 A 1 A 1 A 1
instantaneous contact number of NO contacts for auxiliary contacts instantaneous contact operational current at AC-12 maximum operational current at AC-15 • at 230 V rated value • at 400 V rated value • at 400 V rated value • at 500 V rated value • at 690 V rated value • at 690 V rated value • at 24 V rated value • at 48 V rated value • at 10 V rated value • at 110 V rated value • at 220 V rated value • at 600 V rated value • at 24 V rated value • at 220 V rated value • at 220 V rated value • at 24 V rated value • at 25 V rated value • at 20 V rated value • at 600 V rated value • at 600 V rated value • at 110 V rated value • at 125 V rated value • at 125 V rated value • at 125 V rated value • at 100 V rated value • at 200 V rated value	1 10 A 10 A 3 A 2 A 1 A 10 A 6 A 6 A 6 A 6 A 3 A 2 A 1 A 10 A 2 A 1 A 10 A 0.15 A 10 A 0.15 A

a at 600 V rated value	50 A	
at 600 V rated value	52 A	
yielded mechanical performance [hp]		
 for single-phase AC motor at 110/120 V reted value 	2 hr.	
— at 110/120 V rated value	3 hp	
— at 230 V rated value	10 hp	
for 3-phase AC motor		
— at 200/208 V rated value	15 hp	
— at 220/230 V rated value	15 hp	
— at 460/480 V rated value	40 hp	
— at 575/600 V rated value	50 hp	
contact rating of auxiliary contacts according to UL	A600 / P600	
Short-circuit protection		
design of the fuse link		
 for short-circuit protection of the main circuit 		
 — with type of coordination 1 required 	gG: 160 A (690 V, 100 kA), aM: 80 A (690 V, 100 kA), BS88: 125 A (415 V, 80 kA)	
 — with type of assignment 2 required 	gG: 80A (690V,100kA), aM: 50A (690V,100kA), BS88: 63A (415V,80kA)	
 for short-circuit protection of the auxiliary switch required 	gG: 10 A (500 V, 1 kA)	
Installation/ mounting/ dimensions		
mounting position	+/-180° rotation possible on vertical mounting surface; can be tilted	
	forward and backward by +/- 22.5° on vertical mounting surface	
fastening method	screw and snap-on mounting onto 35 mm standard mounting rail according to DIN EN 60715	
side-by-side mounting	Yes	
height	114 mm	
width	55 mm	
depth	130 mm	
required spacing		
 with side-by-side mounting 		
— forwards	10 mm	
— upwards	10 mm	
— downwards	10 mm	
— at the side	0 mm	
 for grounded parts 		
— forwards	10 mm	
— upwards	10 mm	
— at the side	6 mm	
— downwards	10 mm	
 for live parts 		
— forwards	10 mm	
— upwards	10 mm	
— downwards	10 mm	
— at the side	6 mm	
Connections/ Terminals		
type of electrical connection		
for main current circuit	screw-type terminals	
for auxiliary and control circuit	spring-loaded terminals	
at contactor for auxiliary contacts	Spring-type terminals	
of magnet coil	Spring-type terminals	
type of connectable conductor cross-sections	Shing (Jac touring)	
for main contacts		
- solid or stranded	2x (1 35 mm²), 1x (1 50 mm²)	
 — finely stranded with core end processing 	$2x (1 35 mm^2), 1x (1 35 mm^2)$ $2x (1 25 mm^2), 1x (1 35 mm^2)$	
at AWG cables for main contacts	2x (1 25 mm²), 1x (1 35 mm²) 2x (18 2), 1x (18 1)	
connectable conductor cross-section for main		
contacts		
 finely stranded with core end processing 	1 35 mm²	
connectable conductor cross-section for auxiliary contacts		
solid or stranded	0.5 2.5 mm ²	

e finally stranded	with core and processi		0.5 1.5 mm²		
-	with core end processing without core end proce	-	0.5 1.5 mm² 0.5 2.5 mm²		
	conductor cross-sec		0.0 2.0 mm		
 for auxiliary con 					
— solid or str			2x (0.5 2.5 mm²)		
— finely strar	nded with core end proc	cessing	2x (0.5 1.5 mm²)		
— finely strar	nded without core end p	processing	2x (0.5 2.5 mm²)		
 at AWG cables 	for auxiliary contacts		2x (20 14)		
AWG number as coc section	ded connectable conc	luctor cross			
 for main contact 	ts		18 1		
 for auxiliary con 	ntacts		20 14		
Safety related data					
product function					
 mirror contact a 	according to IEC 60947	-4-1	Yes		
 positively driver 5-1 	n operation according to	o IEC 60947-	No		
B10 value with high d	emand rate according	to SN 31920	1 000 000		
proportion of dange	rous failures				
 with low deman 	d rate according to SN	31920	40 %		
 with high deman 	nd rate according to SN	N 31920	73 %		
failure rate [FIT] with low demand rate according to SN 31920		100 FIT			
T1 value for proof test interval or service life according to IEC 61508		20 у			
protection class IP on the front according to IEC 60529		IP20			
touch protection on the front according to IEC 60529		finger-safe, for vertical co	ontact from the front		
suitability for use					
 safety-related s 	witching OFF		Yes		
Certificates/ approval	S				
General Product Ap	proval				
SP SM		<u>Confirmatio</u>		KC	EAC
EMC	Functional Safety/Safety of Machinery	Declaration o	f Conformity	Test Certificates	
RCM	<u>Type Examination</u> <u>Certificate</u>	CE EG-Konf.	UK CA	<u>Type Test Certific-</u> ates/Test Report	<u>Special Test Certific-</u> ate
Marine / Shipping					
ALL AND A	Start B	۴Å	Lloyds	6	
ABS	BUREAU VERITAS	DNV	us	PRS	RINA



Confirmation

Confirmation

Transport Information

Further information

Information- and Downloadcenter (Catalogs, Brochures,...)

https://www.siemens.com/ic10

Industry Mall (Online ordering system)

https://mall.industry.siemens.com/mall/en/en/Catalog/product?mlfb=3RT2036-3AC20

Cax online generator

http://support.automation.siemens.com/WW/CAXorder/default.aspx?lang=en&mlfb=3RT2036-3AC20

Service&Support (Manuals, Certificates, Characteristics, FAQs,...)

https://support.industry.siemens.com/cs/ww/en/ps/3RT2036-3AC20

Image database (product images, 2D dimension drawings, 3D models, device circuit diagrams, EPLAN macros, ...)

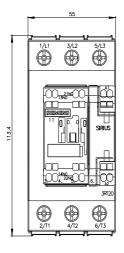
http://www.automation.siemens.com/bilddb/cax_de.aspx?mlfb=3RT2036-3AC20&lang=en

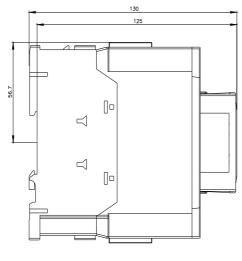
Characteristic: Tripping characteristics, I²t, Let-through current

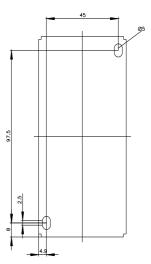
https://support.industry.siemens.com/cs/ww/en/ps/3RT2036-3AC20/char

Further characteristics (e.g. electrical endurance, switching frequency)

http://www.automation.siemens.com/bilddb/index.aspx?view=Search&mlfb=3RT2036-3AC20&objecttype=14&gridview=view1







last modified:

2/15/2022 🖸