

**Operating Specifications<sup>1</sup>** 

Communications

Supply Voltage

**Supply Current** 

**Operating range** 

Accuracy at 23 °C

Axes of Measurement

Long Term Stability/Drift

**Null Temperature Offset** 

Operating Temperature Storage Temperature

**Physical Characteristics** 

**Electrical Connections** 

**Range Temperature Offset** 

Linear Range

Repeatability

**Time Constant** 

Housing

Weight

Length

Width

Height

Pin 1

Pin 2

**Hole Center** 

Resolution

Null Offset

# ±10° Dual Axis RS-485 Inclinometer Part Number: 0729-1760-04

RS-485 half duplex

5 V DC regulated

9 mA @ 5 V DC

±10°

±10°

±0.1° ±0.1°

0.01°

≤0.1°

≤0.006° per °C

-40° to +70° C

-40° to +70° C

ABS Plastic<sup>2</sup>

52.5 mm (2.065")

39.5 mm (1.555")

Supply voltage (+)

RS-485 (A)

RS-485 (B)

Common

25.4 mm (1.00")

30 grams

N/A

Modular Jack 6P4C (RJ14)

≤100 ms

0.1% per °C

≤5°

2



# Description

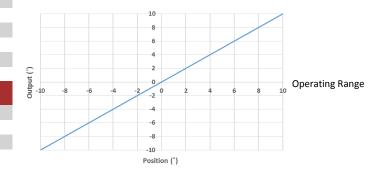
The 0729-1760-04 RS-485 inclinometer utilizes a Fredericks TrueTilt<sup>™</sup> wide range electrolytic tilt sensor and RS-485 signal conditioner. This inclinometer has superior tolerances and unit to unit performance. Its low profile housing and economic design make it an ideal solution for a versatile range of applications in all sectors.

# Applications

- Aerial lift platform leveling monitor or control
- Robotic controls
- Satellite dish alignment
- Semiconductor manufacturing
- Wheel alignment systems

View a full list of applications on The Fredericks Company website www.frederickscompany.com.

## **Operating and Linear Range Output Behavior**

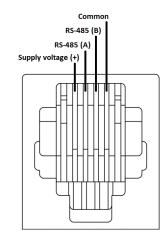


## Benefits

- Very low power consumption
- Extremely long life
- Minimal drift over lifetime compared to MEMS devices
- Excellent accuracy, resolution, and repeatability
- Small size
- Easy to use connector
- Excellent customer support
- Manufactured in the United States of America

# Pin 3 Pin 4

**Electrical Connections** 



## **Certifications and Ratings**

• IP40



page 1/2

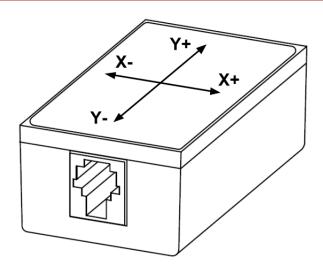
<sup>&</sup>lt;sup>1</sup> See www.frederickscompany.com for a list of term definitions.

<sup>&</sup>lt;sup>2</sup> Metal housing available upon request.



# ±10° Dual Axis RS-485 Inclinometer Part Number: 0729-1760-04

# **Direction of Measurement**



# **Dimensional Drawings** 1.555 2.065

2.005

# **Mounting Notes**

3

4

5

6

The 0729-1760-04 and all inclinometers in this series must be mounted horizontally (parallel to the surface of the earth and perpendicular to the force of gravity) and will not function properly if inverted. For best performance, isolate the unit from vibrations when mounting it.

RS-485 Commands (assume address 01)	
:01RA#	X and Y axis angle data
:0111#	X axis raw data (unsigned 16 bits)
:0121#	Y axis raw data (unsigned 16 bits)
:0141#	Temperature raw data (unsigned 10 bits)
:0180#	Product information
:0181Axx#	Change address to xx
:0182Sxxxxxxxxxxx#	Enter user information
:0182D#	Read user information
:0184Z#	Save current position as zero
:0184R#	Reset zero (clear offset value)
:0188Rx#	Change baud rate (baud rate code x)
:0189B#	Reset to factory defaults
Baud Rate Codes	
1	1200
2	2400

# **Related Products**

1.00

0729 series inclinometers - These inclinometers utilize Fredericks TrueTilt<sup>™</sup> wide range electrolytic tilt sensors. They have a variety of outputs including analog, PWM, and RS-232. These inclinometers have a low profile and a robust plastic housing and can include epoxy potting to provide excellent durability and environmental protection.

1.505

6200 series signal conditioners - These signal conditioners can be configured with any Fredericks electrolytic tilt sensor. They have a variety of outputs including analog, PWM, RS-232, RS-485, and SPI. The electrolytic tilt sensor and signal conditioner are provided separately or as an assembly with the sensor already installed at the customer's request.

View a full list of products on The Fredericks Company website at www.frederickscompany.com.

#### **Contact Us**

© 2013 The Fredericks Company

The Fredericks Company 2400 Philmont Avenue Huntingdon Valley, PA 19006

tel: 215-947-2500 fax: 215-947-7464 email: sales@frederickscompany.com web: www.frederickscompany.com

responsibility for inaccuracies in product specifications or any liability arising from product use

:01RA response is :01RA+/-XXXX+/-YYYY# where XXXX is the current x axis tilt position in degrees (multiplied by 100), and YYYY is the current Disclaimer: Specifications subject to change without notice. The Fredericks Company assumes no y axis tilt position in degrees (multiplied by 100).

9600 (standard)

Temperature in °C = (((output/1023)\*supply voltage)-0.5)/0.010

4800

19200

38400

Ensure all units connected to the same bus have different addresses.



page 2/2