


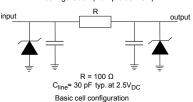
## 8-line low capacitance EMI filter and ESD protection



WLCSP package - 20 bumps



Pin configuration (Bump side view)



#### **Features**

- High efficiency in EMI filtering in wide filter bandwidth: better than -25 dB from 700 MHz to 3.0 GHz
- Very thin package: 0.6 mm max.
- High efficiency in ESD suppression on all input and output pins (exceeds IEC61000-4-2 level 4: ±20 kV contact discharge)
- High reliability offered by monolithic integration
- High reduction of parasitic elements through integration and wafer level packaging

### **Applications**

- LCD and camera for mobile phones
- Computers and printers
- · Communication systems
- MCU boards

### **Description**

This is a highly integrated 8-line device designed to suppress EMI/RFI noise in all systems exposed to electromagnetic interference.

This filter includes ESD protection circuitry, which prevents the application from damages when subjected to ESD surges up to 20 kV.

#### **Product status link**

EMIF08-VID1F3



# EMIF08-VID1F3\_Characteristics

Table 1. Absolute maximum ratings ( T<sub>amb</sub> = 25 °C)

Symbol	bol Parameter			Unit
$V_{pp}$	Peak pulse voltage	IESD IEC 61000-4-2 Contact discharge Air discharge	±20 ±30	kV
T <sub>j</sub>	T <sub>j</sub> Operating junction temperature  T <sub>stg</sub> Storage temperature range			°C
T <sub>stg</sub>				°C
T <sub>op</sub> Operating temperature range			-65 to +150	°C

Figure 1. Electrical characteristics (definitions)

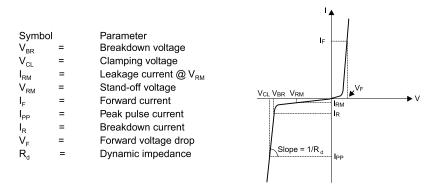


Table 2. Electrical characteristics (T<sub>amb</sub> = 25 °C)

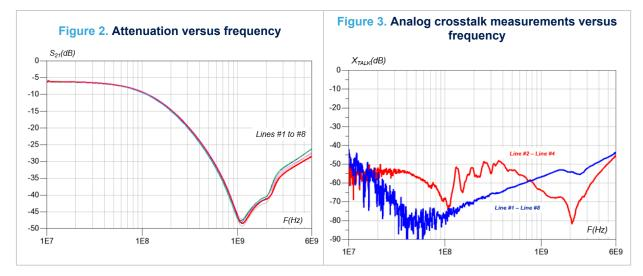
Symbol	Test conditions	Min.	Тур.	Max.	Unit
$V_{BR}$	I <sub>R</sub> = 1 mA	5.8		9	V
V <sub>F</sub>	V <sub>F</sub> I <sub>F</sub> = 1 mA				\ \ \
I <sub>RM</sub>	I <sub>RM</sub> V <sub>RM</sub> = 3.5 V per line				nA
R	Serial resistance	80	100	120	Ω
C <sub>line</sub>	$V_{BIAS}$ = 2.5 $V_{DC}$ reverse Bias, F = 1 MHz, $V_{OSC}$ = 30 mV		30		pF
F <sub>C</sub>	Cut off frequency				MHz
S <sub>21</sub>	Attenuation from 700 MHz to 3 GHz	-25	-30		dB
921	F = 1.7 GHz		-45		QD

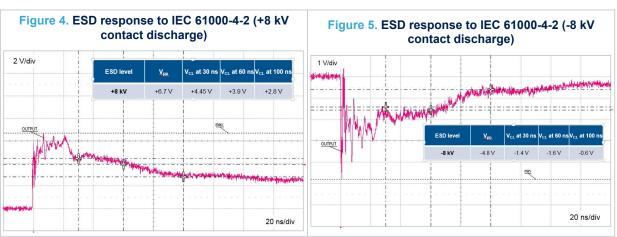
DS12068 - Rev 2 page 2/8





## 1.1 Characteristics (curves)





DS12068 - Rev 2 page 3/8

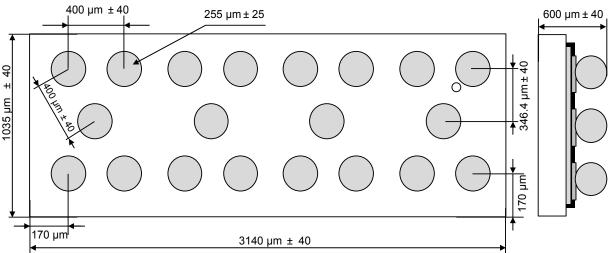


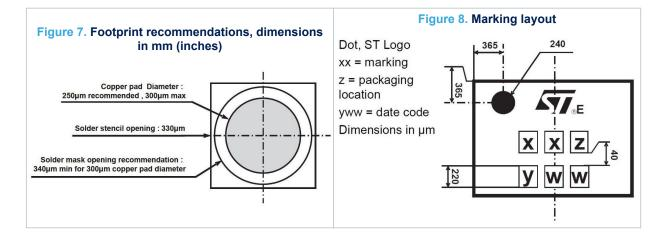
## Package information

In order to meet environmental requirements, ST offers these devices in different grades of ECOPACK packages, depending on their level of environmental compliance. ECOPACK specifications, grade definitions and product status are available at: www.st.com. ECOPACK is an ST trademark.

### 2.1 WLCSP 20 bumps package information

Figure 6. WLCSP 20 bumps package outline

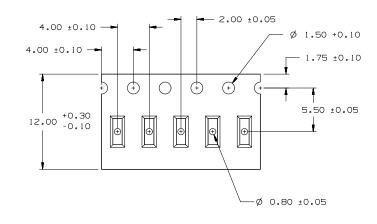


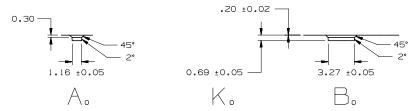


DS12068 - Rev 2 page 4/8



Figure 9. Tape dimension definitions



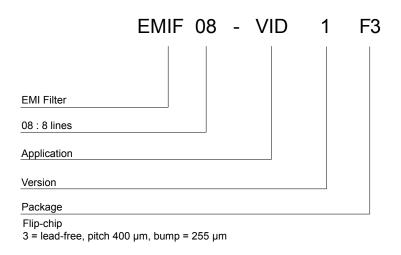


DS12068 - Rev 2 page 5/8



# 3 EMIF08-VID1F3\_Ordering information

Figure 10. Ordering information scheme



**Table 3. Ordering information** 

Order code	Marking	Package	Weight	Base qty.	Delivery mode
EMIF08-VID1F3	LN	WLCSP 20 bumps	7.2 mg	5000	Tape and reel

DS12068 - Rev 2 page 6/8



## **Revision history**

Table 4. Document revision history

Date	Revis ion	Changes
19-May-2017	1	Initial release.
03-Apr-2023	2	Updated pin configuration (bump side view) figure on coverpage, and Figure 6. WLCSP 20 bumps package outline. Minor text changes.

DS12068 - Rev 2 page 7/8



#### **IMPORTANT NOTICE - READ CAREFULLY**

STMicroelectronics NV and its subsidiaries ("ST") reserve the right to make changes, corrections, enhancements, modifications, and improvements to ST products and/or to this document at any time without notice. Purchasers should obtain the latest relevant information on ST products before placing orders. ST products are sold pursuant to ST's terms and conditions of sale in place at the time of order acknowledgment.

Purchasers are solely responsible for the choice, selection, and use of ST products and ST assumes no liability for application assistance or the design of purchasers' products.

No license, express or implied, to any intellectual property right is granted by ST herein.

Resale of ST products with provisions different from the information set forth herein shall void any warranty granted by ST for such product.

ST and the ST logo are trademarks of ST. For additional information about ST trademarks, refer to www.st.com/trademarks. All other product or service names are the property of their respective owners.

Information in this document supersedes and replaces information previously supplied in any prior versions of this document.

© 2023 STMicroelectronics – All rights reserved

DS12068 - Rev 2 page 8/8