

# Harvatek 3.0mm Round LED LAMP with Holder HV-32H307B/260/SYGUYO-U1930

Official Product	HV-32H307B/260/SYGUYO-U1930	Customer Part No.		Data Sheet No.
	********	******		HV-32H307B/260/SYGUYO-U1930
	Specifications are subject to change without notice. Data and drawings herein are copyrighted.		Version of 1.0	Page 1/14



### **DISCLAIMER**

HARVATEK reserves the right to make changes without further notice to any products herein to improve reliability, function or design. HARVATEK does not assume any liability arising out of the application or use of any product or circuit described herein; neither does it convey any license under its patent rights, nor the rights of others.

## LIFE SUPPORT POLICY

HARVATEK's products are not authorized for use as critical components in life support devices or systems without the express written approval of the President of HARVATEK or HARVATEK INTERNATIONAL. As used herein:

- 1. Life support devices or systems are devices or systems which, (a) are intended for surgical implant into the body, or (b) support or sustain life, and (c) whose failure to perform when properly used in accordance with instructions for use provided in the labeling, can be reasonably expected to result in a significant injury of the user.
- 2. A critical component in any component of a life support device or system whose failure to perform can be reasonably expected to cause the failure of the life support device or system, or to affect its safety or effectiveness.

Official Product	HV-32H307B/260/SYGUYO-U1930	Customer Part No.		Data Sheet No.
	********	*********		HV-32H307B/260/SYGUYO-U1930
Specifications are subject to change without notice. Data and drawings herein are copyrighted.		Aug.23. 2021	Version of 1.0	Page 2/14



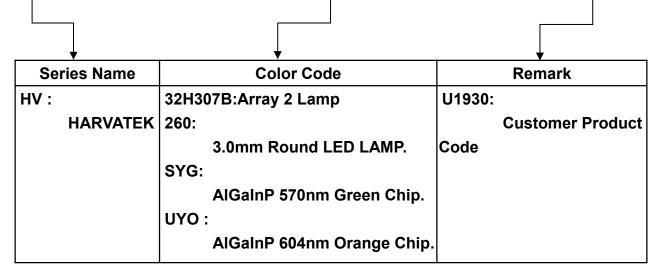
## **Compliance and Certification**

ISO9002, QS9000 and ISO14001 Certified RoHS Compliant



## **Orderable Information**





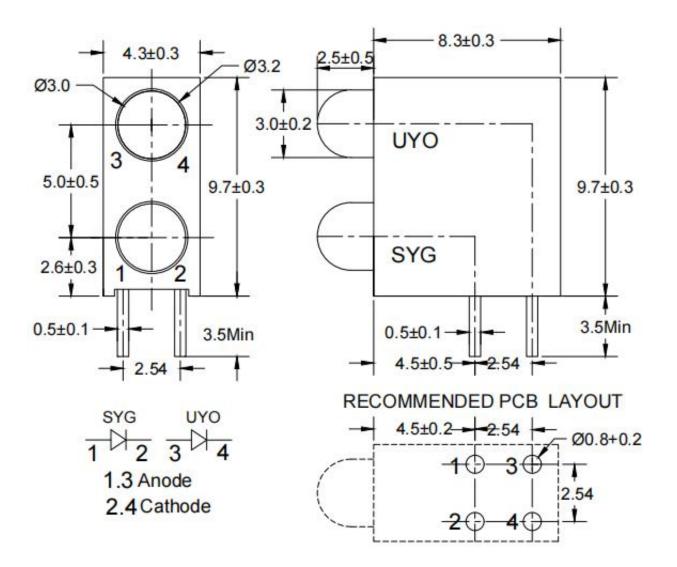
## Features:

- Stable Color
- Popular 3.0mm through hole package.
- Green diffused lens and Orange diffused lens.

Official Product	HV-32H307B/260/SYGUYO-U1930	Customer Part No.		Data Sheet No.
	********	******		HV-32H307B/260/SYGUYO-U1930
Specifications are drawings herein a	subject to change without notice. Data and re copyrighted.	Aug.23. 2021	Version of 1.0	Page 3/14



## **Package Dimensions:**



#### Notes:

- 1.All dimensions are millimeters.
- 2. Tolerance is +/-0.25mm unless otherwise noted.
- 3. Specifications are subject to change without notice.

Official Product	HV-32H307B/260/SYGUYO-U1930	Customer Part No.		Data Sheet No.
	********	******		HV-32H307B/260/SYGUYO-U1930
	Specifications are subject to change without notice. Data and drawings herein are copyrighted.		Version of 1.0	Page 4/14



# **Absolute Maximum Ratings at Ta=25℃**

Parameter	Symbol	Rating	Unit
Forward Current	IF	30	mA
Operating Temperature	Topr	-40to+85	$^{\circ}$
Storage Temperature	Tstg	-40to+85	$^{\circ}$
Soldering Temperature*1	Tsol	260±5	$^{\circ}$
Power Dissipation	Pd	75	mW
Reverse Voltage	VR	5	V
Peak Forward Current*2	IFP	75	А

<sup>\*1:</sup>Soldering time  $\leq$  5 seconds. \*2 tw=100u second T=10m second.

Official Product	HV-32H307B/260/SYGUYO-U1930	Customer Part No.		Data Sheet No.
	********	*******		HV-32H307B/260/SYGUYO-U1930
Specifications are subject to change without notice. Data and drawings herein are copyrighted.		Aug.23. 2021	Version of 1.0	Page 5/14



# **Electrical and Optical Characteristic**

Parameter	S	Symbol	Min.	Тур.	Max.	Unit	Test Condition
Luminous	lv	SYG	10	20		mcd	lf=10mA
Intensity	IV	UYO	10	20		IIICa	II=TUMA
Viewing Angle	2θ ½	SYG		60		Deg	lf=10mA
Viewing Angle	20 /2	UYO		00		Deg	II-TOIIIA
Forward	Vf	SYG	1.6	2.0	2.4	V	If=10mA
Voltage	VI	UYO	1.0	2.0	2.4	V	
Peak Emission	λP	SYG	1	575		nm	If=10mA
Wavelength	Ai	UYO		610		11111	II-TOIIIA
Dominant	λd	SYG	-	570		nm	lf=10mA
Wavelength	χ	UYO	I	604		nm	II-TUIIIA
Spectral Line	۸.)	SYG		20		nm	If=10m Λ
Half-Width	Δλ	UYO		25		nm	If=10mA
Reverse	IR	SYG			10		VR=5V
Current	IIX	UYO			10	μA	VN-3V

#### Notes:

- 1.01/2 is the angle from optical centerline where the luminous intensity is 1/2 the optical centerline value.
- 2.Luminous intensity:+/-15%.
- 3.Wavelength: +/-1nm.

Official Product	HV-32H307B/260/SYGUYO-U1930	Customer Part No.		Data Sheet No.
	********	*******		HV-32H307B/260/SYGUYO-U1930
Specifications are subject to change without notice. Data and drawings herein are copyrighted.		Aug.23. 2021	Version of 1.0	Page 6/14



# **Specifications for Bin Grading:(SYG)**

Iv (mcd) If=10mA				
Grade	Min.	Max.		
L	10	20		
М	16	32		
N	25	50		
Р	40	80		

λd (nm)				
Grade	Min.	Max.		
5	566	569		
6	568	571		
7	570	573		
8	572	575		
9	574	577		

#### Notes:

1.Luminous intensity:+/-15%.

2.Wavelength: +/-1nm.

Official Product	HV-32H307B/260/SYGUYO-U1930	Customer Part No.		Data Sheet No.
	********	*******		HV-32H307B/260/SYGUYO-U1930
Specifications are subject to change without notice. Data and drawings herein are copyrighted.		Aug.23. 2021	Version of 1.0	Page 7/14



# **Specifications for Bin Grading:(UYO)**

lv (mcd)				
Grade	Min.	Max.		
L	10	20		
М	16	32		
N	25	50		
Р	40	80		

λd (nm)					
Grade	Min.	Max.			
1	598	601			
2	600	603			
3	602	605			
4	604	607			
5	606	609			
6	608	611			

#### Notes:

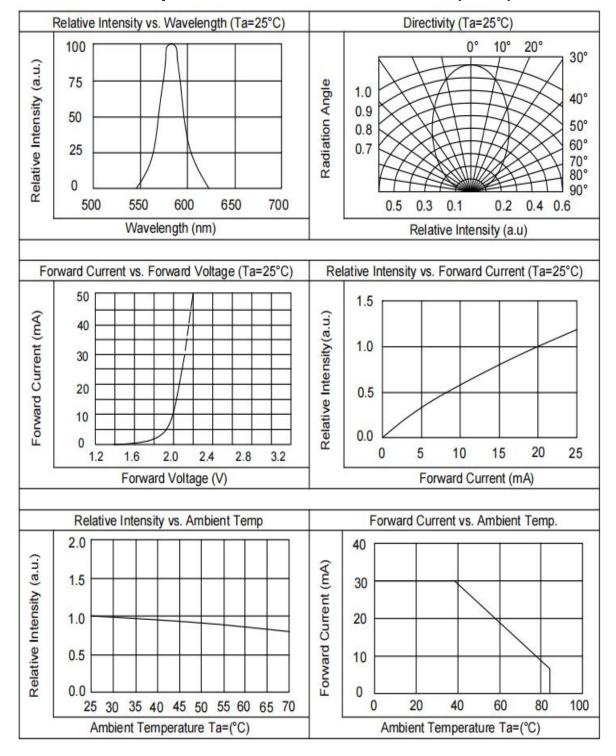
1.Luminous intensity:+/-15%.

2.Wavelength: +/-1nm.

Official Product	HV-32H307B/260/SYGUYO-U1930	Customer Part No.		Data Sheet No.
	********	********		HV-32H307B/260/SYGUYO-U1930
Specifications are drawings herein ar	subject to change without notice. Data and re copyrighted.	Aug.23. 2021	Version of 1.0	Page 8/14



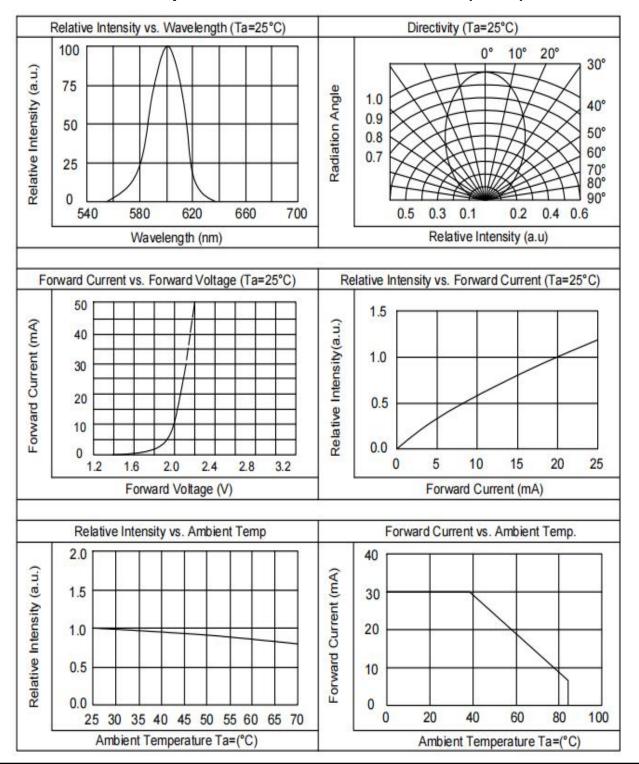
## Typical Electrical / Optical Characteristics Curves(SYG)



Official Product	HV-32H307B/260/SYGUYO-U1930	Customer Part No.		Data Sheet No.
	********	*******		HV-32H307B/260/SYGUYO-U1930
Specifications are drawings herein ar	subject to change without notice. Data and re copyrighted.	Aug.23. 2021	Version of 1.0	Page 9/14



## Typical Electrical / Optical Characteristics Curves(UYO)



Official Product	HV-32H307B/260/SYGUYO-U1930	Customer Part No.		Customer Part No.		Data Sheet No.
	********	*********		HV-32H307B/260/SYGUYO-U1930		
Specifications are drawings herein ar	subject to change without notice. Data and re copyrighted.	Aug.23. 2021	Version of 1.0	Page 10/14		

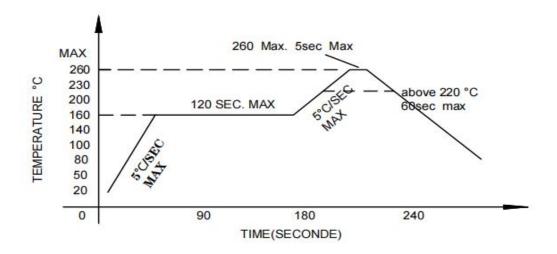


## **Soldering condition**

- 1. Careful attention should be paid during soldering. When soldering, leave more then 2mm from solder joint to Led, and soldering beyond the base of the tie bar is recommended.
- 2. Avoiding applying any stress to the lead frame while the LED are at high temperature particularly when soldering.
- 3. Dip and hand soldering should not be done more than one time.
- 4. After soldering the LED, the epoxy bulb should be protected from mechanical shock or vibration until the LED return to room temperature.
- 5. A rapid-rate process is not recommended for cooling the LED down from the peak temperature.
- 6. Although the recommended soldering conditions are specified in the above table, dip or hand soldering at the lowest possible temperature is desirable for the LED.
- 7. Wave soldering parameter must be set and maintain according to recommended temperature and dwell time in the solder wave.

#### Recommended soldering conditions

Hand Soldering		Wave Soldering		
Temp. at tip of iron	300℃ Max. (30W Max.)	Preheat temp.	160℃ Max. (120 sec Max.)	
Soldering time	3 sec Max.	Bath temp. & time	260 Max., 5 sec Max	
Diotonos	2mm Min.(From solder joint to	Distance	2mm Min. (From solder joint	
Distance	Led)	Distance	to Led)	



Official Product	HV-32H307B/260/SYGUYO-U1930	Customer Part No.		Data Sheet No.
	********	*********		HV-32H307B/260/SYGUYO-U1930
Specifications are drawings herein ar	subject to change without notice. Data and re copyrighted.	Aug.23. 2021	Version of 1.0	Page 11/14



## Reliability test items and conditions:

The reliability of products shall be satisfied with items listed below.

Confidence level: 97%

LTPD:3%

No	Item	Test Conditions	Test Hours/Cycle	Sample Size	Failure Judgment Criteria	Ac/Er
1	Solder Heat	TEMP:260℃±5℃	10 SEC	76 PCS		0/1
2	Temperature Cycle	H:+100°C 15min ∫ 5min L:-40°C 15min	300 CYCLES	76 PCS		0/1
3	Thermal Shock	H:+100°C 5min ∫ 10sec L:-10°C 5min	300 CYCLES	76 PCS	lv≦lvt*0.5 or	0/1
4	High Temperature Storage	TEMP:100℃	1000 HRS	76 PCS	Vf≧U or	0/1
5	Low Temperature Storage	TEMP:-40℃	1000 HRS	76 PCS	Vf≦L	0/1
6	DC Operating Life	TEMP:25℃ IF=20mA	1000 HRS	76 PCS		0/1
7	High Temperature / High Humidity	85℃/85%RH	1000 HRS	76 PCS		0/1

Note: Ivt: To test Iv value of the chip before the reliability test.

Iv: The test value of the chip that has completed the reliability test

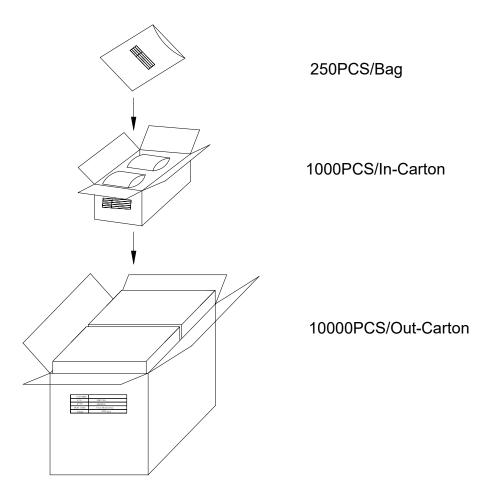
U: Upper Specification Limit

L: Lower Specification Limit

Official Product	HV-32H307B/260/SYGUYO-U1930	Customer Part No.		Customer Part No.		Data Sheet No.
	********	*********		HV-32H307B/260/SYGUYO-U1930		
Specifications are drawings herein ar	subject to change without notice. Data and re copyrighted.	Aug.23. 2021	Version of 1.0	Page 12/14		



# **Packing Specification:**



<b>®</b>	HARVATEK (
CPN:	RoHs
P/N:	(10.10)
HV-32H	307B/260/SYGUYO-U1930
QTY:	CAT:
	HUE:
LOT NO:	REF:

Official Product	HV-32H307B/260/SYGUYO-U1930	Customer Part No.		Data Sheet No.
	********	*******		HV-32H307B/260/SYGUYO-U1930
Specifications are drawings herein ar	subject to change without notice. Data and e copyrighted.	Aug.23. 2021	Version of 1.0	Page 13/14



# **Revision History**

Page	Version No.	Revision Date
	1.0	08-23-2021
	Page	-

Official Product	HV-32H307B/260/SYGUYO-U1930	Customer Part No.		Data Sheet No.
	********	********		HV-32H307B/260/SYGUYO-U1930
Specifications are drawings herein a	subject to change without notice. Data and re copyrighted.	Aug.23. 2021	Version of 1.0	Page 14/14