SIEMENS

Data sheet

3SU1200-2PQ10-1AA0-Z X90



Potentiometer, compact, 22 mm, round, plastic, black, 1k ohm, with holder, screw terminal, Z=50-unit packaging

product brand name	SIRIUS ACT	
product designation	Potentiometers	
design of the product	Compact unit	
product type designation	3SU1	
product line	Plastic, black, 22 mm	
manufacturer's article number of the supplied holder	<u>3SU1550-0AA10-0AA0</u>	
Enclosure		
number of command points	1	
Actuator		
design of the actuating element	Rotary knob	
principle of operation of the actuating element	Infinitely variable adjustment, angle of rotation 280°	
color of the actuating element	black	
material of the actuating element	plastic	
shape of the actuating element	round	
outer diameter of the actuating element	30 mm	
Maximum deflection angle [°]	280°	
Front ring		
product component front ring	No	
Holder		
material of the holder	Plastic	
material of the holder General technical data	Plastic	
	Plastic 500 V	
General technical data		
General technical data insulation voltage rated value	500 V	
General technical data insulation voltage rated value degree of pollution	500 V 3	
General technical data insulation voltage rated value degree of pollution protection class IP	500 V 3 IP66, IP67, IP69(IP69K)	
General technical data insulation voltage rated value degree of pollution protection class IP • of the terminal	500 V 3 IP66, IP67, IP69(IP69K) IP20, clamping screw tightened	
General technical data insulation voltage rated value degree of pollution protection class IP • of the terminal degree of protection NEMA rating	500 V 3 IP66, IP67, IP69(IP69K) IP20, clamping screw tightened	
General technical data insulation voltage rated value degree of pollution protection class IP • of the terminal degree of protection NEMA rating shock resistance	500 V 3 IP66, IP67, IP69(IP69K) IP20, clamping screw tightened 1, 2, 3, 3R, 4, 4X, 12, 13	
General technical data insulation voltage rated value degree of pollution protection class IP • of the terminal degree of protection NEMA rating shock resistance • according to IEC 60068-2-27	500 V 3 IP66, IP67, IP69(IP69K) IP20, clamping screw tightened 1, 2, 3, 3R, 4, 4X, 12, 13 sinusoidal half-wave 15g / 11 ms	
General technical data insulation voltage rated value degree of pollution protection class IP • of the terminal degree of protection NEMA rating shock resistance • according to IEC 60068-2-27 • for railway applications according to EN 61373	500 V 3 IP66, IP67, IP69(IP69K) IP20, clamping screw tightened 1, 2, 3, 3R, 4, 4X, 12, 13 sinusoidal half-wave 15g / 11 ms	
General technical data insulation voltage rated value degree of pollution protection class IP • of the terminal degree of protection NEMA rating shock resistance • according to IEC 60068-2-27 • for railway applications according to EN 61373 vibration resistance • according to IEC 60068-2-6 • for railway applications according to EN 61373	500 V 3 IP66, IP67, IP69(IP69K) IP20, clamping screw tightened 1, 2, 3, 3R, 4, 4X, 12, 13 sinusoidal half-wave 15g / 11 ms Category 1, Class B 10 500 Hz: 5g Category 1, Class B	
General technical data insulation voltage rated value degree of pollution protection class IP • of the terminal degree of protection NEMA rating shock resistance • according to IEC 60068-2-27 • for railway applications according to EN 61373 vibration resistance • according to IEC 60068-2-6 • for railway applications according to EN 61373 mechanical service life (switching cycles) typical	500 V 3 IP66, IP67, IP69(IP69K) IP20, clamping screw tightened 1, 2, 3, 3R, 4, 4X, 12, 13 sinusoidal half-wave 15g / 11 ms Category 1, Class B 10 500 Hz: 5g Category 1, Class B 25 000	
General technical data insulation voltage rated value degree of pollution protection class IP • of the terminal degree of protection NEMA rating shock resistance • according to IEC 60068-2-27 • for railway applications according to EN 61373 vibration resistance • according to IEC 60068-2-6 • for railway applications according to EN 61373 mechanical service life (switching cycles) typical reference code according to IEC 81346-2	500 V 3 IP66, IP67, IP69(IP69K) IP20, clamping screw tightened 1, 2, 3, 3R, 4, 4X, 12, 13 sinusoidal half-wave 15g / 11 ms Category 1, Class B 10 500 Hz: 5g Category 1, Class B 25 000 S	
General technical data insulation voltage rated value degree of pollution protection class IP • of the terminal degree of protection NEMA rating shock resistance • according to IEC 60068-2-27 • for railway applications according to EN 61373 vibration resistance • according to IEC 60068-2-6 • for railway applications according to EN 61373 mechanical service life (switching cycles) typical reference code according to IEC 81346-2 Substance Prohibitance (Date)	500 V 3 IP66, IP67, IP69(IP69K) IP20, clamping screw tightened 1, 2, 3, 3R, 4, 4X, 12, 13 sinusoidal half-wave 15g / 11 ms Category 1, Class B 10 500 Hz: 5g Category 1, Class B 25 000	
General technical data insulation voltage rated value degree of pollution protection class IP • of the terminal degree of protection NEMA rating shock resistance • according to IEC 60068-2-27 • for railway applications according to EN 61373 vibration resistance • according to IEC 60068-2-6 • for railway applications according to EN 61373 mechanical service life (switching cycles) typical reference code according to IEC 81346-2	500 V 3 IP66, IP67, IP69(IP69K) IP20, clamping screw tightened 1, 2, 3, 3R, 4, 4X, 12, 13 sinusoidal half-wave 15g / 11 ms Category 1, Class B 10 500 Hz: 5g Category 1, Class B 25 000 S	
General technical data insulation voltage rated value degree of pollution protection class IP • of the terminal degree of protection NEMA rating shock resistance • according to IEC 60068-2-27 • for railway applications according to EN 61373 vibration resistance • according to IEC 60068-2-6 • for railway applications according to EN 61373 mechanical service life (switching cycles) typical reference code according to IEC 81346-2 Substance Prohibitance (Date) Connections/ Terminals type of electrical connection	500 V 3 IP66, IP67, IP69(IP69K) IP20, clamping screw tightened 1, 2, 3, 3R, 4, 4X, 12, 13 sinusoidal half-wave 15g / 11 ms Category 1, Class B 10 500 Hz: 5g Category 1, Class B 25 000 S	
General technical data insulation voltage rated value degree of pollution protection class IP • of the terminal degree of protection NEMA rating shock resistance • according to IEC 60068-2-27 • for railway applications according to EN 61373 vibration resistance • according to IEC 60068-2-6 • for railway applications according to EN 61373 mechanical service life (switching cycles) typical reference code according to IEC 81346-2 Substance Prohibitance (Date) Connections/ Terminals	500 V 3 IP66, IP67, IP69(IP69K) IP20, clamping screw tightened 1, 2, 3, 3R, 4, 4X, 12, 13 sinusoidal half-wave 15g / 11 ms Category 1, Class B 10 500 Hz: 5g Category 1, Class B 25 000 S 10/01/2014	

 solid without core end processing 	2x (1.0 1.5 mm²)
 finely stranded with core end processing 	2x (0.5 1.5 mm²)
 finely stranded without core end processing 	2x (1,0 1,5 mm²)
at AWG cables	2x (18 14)
tightening torque of the screws in the bracket	1 1.2 N·m
tightening torque with screw-type terminals	0.8 1 N·m
Ambient conditions	
ambient temperature	
 during operation 	-25 +70 °C
during storage	-40 +80 °C
environmental category during operation according to IEC 60721	3M6, 3S2, 3B2, 3C3, 3K6 (with relative air humidity of 10 95%, no condensation in operation permitted for all devices behind front panel)
Installation/ mounting/ dimensions	
height	40 mm
width	30 mm
shape of the installation opening	round
mounting diameter	22.3 mm
positive tolerance of installation diameter	0.4 mm
mounting height	19.4 mm
installation width	30 mm
installation depth	46 mm
Certificates/ approvals	
Further information	
Information- and Downloadcenter (Catalogs, Brochures,)	

https://www.siemens.com/ic10

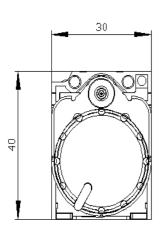
Industry Mall (Online ordering system)

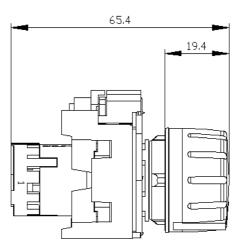
https://mall.industry.siemens.com/mall/en/en/Catalog/product?mlfb=3SU1200-2PQ10-1AA0-Z X90

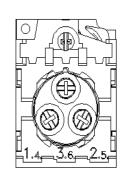
Cax online generator

http://support.automation.siemens.com/WW/CAXorder/default.aspx?lang=en&mlfb=3SU1200-2PQ10-1AA0-Z X90 Service&Support (Manuals, Certificates, Characteristics, FAQs,...) https://support.industry.siemens.com/cs/ww/en/ps/3SU1200-2PQ10-1AA0-Z X90

Image database (product images, 2D dimension drawings, 3D models, device circuit diagrams, EPLAN macros, ...) http://www.automation.siemens.com/bilddb/cax_de.aspx?mlfb=3SU1200-2PQ10-1AA0-Z X90&lang=en







last modified:

1/27/2022 🖸

7/8/2022