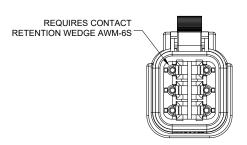
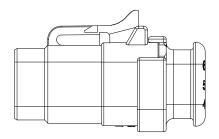
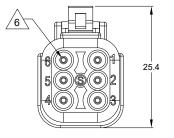
39.7	-

	REVISIONS							
REV	ECO	DESCRIPTION	DATE	BY	APPR			
A1		PERLIMINARY DESIGN	25/OCT/14	ORION	TOMMY			
A2		ADD COLOR	06/DEC/16	JONY	TOMMY			

PLUG, 6 SOCKET, STRAIN RELIEF, ATM SERIES







STANDARD MOLDED COLOR IS GREY. ADDITIONAL COLORS SHOWN IN PART NUMBER CHART ARE AVAILABLE VIA SPECIAL ORDER.

NOTES: UNLESS OTHERWISE SPECIFIED 1. MATERIAL:

HOUSING: THERMOPLASTIC SEAL: SILICONE RUBBER

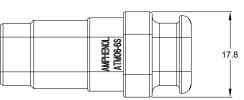
- 2. MODIFICATIONS: STRAIN RELIEF END CAP
- 3. SPECIFICATIONS:
 - 3.1 CURRENT RATING: 7.5 AMPS

 - 3.2 OPERATING TEMPERATURE: -55°C TO +125°C 3.3 DIELECTRIC WITHSTANDING VOLTAGE: LESS THAN 2 MILIAMPS CURRENT LEAKAGE @ 1500 VOLTS AC. 3.4 INSULATION RESISTANCE: 1000 MEGOHMS MIN @ 25°C.

 - 3.5 MOISTURE RESISTANCE: IP67 (MATED CONDITION)
 - 3.6 MATING CYCLE DURABILITY: 100 CYCLES
 - 3.7 RoHS COMPLIANT
- 4. MATING PART: ATM04-6P* RECEPTACLE. (* = MODIFICATIONS AND/OR COLORS)
- 5. ALL DIMENSIONS ARE FOR REFERENCE USE ONLY.

<u>/6\</u>	CONTACT	SIZE AND REA	R SEAL WIRE	RANGE:
	CONTACT	MIN. INSUL	MAX. INSUL	TYPIC

CONTACT	MIN. INSUL	MAX. INSUL	TYPICAL
SIZE	O.D.	O.D.	WIRE RANGE
20	1.35 mm (.053 in)	3.05 mm (.120 in)	16 - 22 AWG



PART NUMBER CHART				
COLOR	PART NUMBER			
GREY	ATM06-6S-SR01GY			
BLACK	ATM06-6S-SR01BK			
BLUE	ATM06-6S-SR01BL			
BROWN	ATM06-6S-SR01BN			
GREEN	ATM06-6S-SR01GN			
RED	ATM06-6S-SR01RD			
WHITE	ATM06-6S-SR01WT			
YELLOW	ATM06-6S-SR01YL			
ORANGE	ATM06-6S-SR01OR			

17.	CHART ARE AVAILABLE VIA SPECIAL ORDER. 7.8								REV: A2
ſ		SEE PART NU	JMBER CHART						O.F.
Ī		PART N	IUMBER	DESCRIPTION			ITEM	_	
	QUANTITY		MA	TERI	ALS LIS	ST			
	UNLESS OTHERV 1) All dimensions a 2) Tolerances are a	re in metric(mm). s follows:	SIGNATURE DRAWN: JONY	06-DEC-16	Α	mphe	no	1	
	1 PL DEC ±0.30 2 PL DEC ±0.15 3 PL DEC ±0.08 3) Note reference =	Fractions ±1/64 Angles ±1°	CHECKED: Orion ENGINEER:	06-DEC-16	1 .	Systems - www.ampheno 44724 Morley Drive			
ŀ	MATERIAL SPECIFICAT	FIONS:	APPROVAL: Tommy CUSTOMER:	06-DEC-16		Clinton Township, MI 4803 , 6 SOCKET, STRA	IN RELIE	F,	
	PROCESS SPECIFICAT	TIONS:	THIS DRAWING IS SUPPLI INFORMATION ONLY. DES SPECIFICATIONS AND PEI SHOWN HEREON ARE THI THE AMPHENOL CORPOR OF REPRODUCTION ARE DIMENSIONS ARE SUBJEC MANUFACTURING VARIAT	IGN FEATURES, RFORMANCE DATA E PROPERTY OF MATION. NO RIGHTS IMPLIED. ALL CT TO NORMAL	SIZE TYPE C-	ATM SERIES OWG NO: ATM06-6S-SI		A2	

ATM Series $^{\text{TM}}$ - Contact Size 20 Options

Machined Contacts, Sockets & Pins						
Part Number	r Description Size AWG Ty					
AT60-010-2031	Male Contact - Pin, Gold-plated	20	16-18	Machined		
AT62-005-20141	Female Contact - Socket, Gold-plated	20	16-18	Machined		
AT60-010-20141	Male Contact - Pin, Nickel-plated		16-18	Machined		
AT62-005-2031	Female Contact - Socket, Nickel-plated	20	16-18	Machined		
AT60-202-2031	Male Contact - Pin, Gold-plated	20	20-22	Machined		
AT62-201-2031	Female Contact - Socket, Gold-plated	20	20-22	Machined		
AT60-202-20141	Male Contact - Pin, Nickel-plated	20	20-22	Machined		
AT62-201-20141	Female Contact - Socket, Nickel-plated	20	20-22	Machined		

	Tooling - Machined Contacts				
Part	Part Number	Description			
	CA-5D12	Universal Hand Crimp Tool, Size 12/16/20 (Machined contacts only)			
3	CA-5E12	Pneumatic Crimp Tool, Size 12/16/20 (Machined contacts only)			

Contact Removal Tools					
Part	Part Number	Description			
	ATRT-100	Used for removal of contacts for A Series™ products			
	AT11-240-2005	Contact Removal Tool, Plastic, Size 20			

Sealing Plugs						
Part	Part Part Number Description					
	AT13-204-2005	Sealing Plug, Size 20, White				
	AT13-204-2005-SR	Sealing Plug, Size 20, SR01 Series, Black				
/	ATM13-217-2005	Locking Sealing Plug, Size 20, Grey				
/	ATM13-217-2005-SR	Locking Sealing Plug, Size 20, SR01 Series, Blue				

Stamped & Formed Contacts, Sockets & Pins					
Part Number	Description	Size	AWG	Туре	
AT60-20-0144	Male Contact - Pin, Gold-plated	20	16-22	Stamped & Formed	
AT62-20-0144	Female Contact - Socket, Gold-plated	20	16-22	Stamped & Formed	
AT60-20-0244	Male Contact - Socket, Gold-plated	20	16-22	Stamped & Formed	
AT62-20-0244	Female Contact - Socket, Gold-plated	20	16-22	Stamped & Formed	
AT60-20-0122	Male Contact - Pin, Nickel-plated	20	16-22	Stamped & Formed	
AT62-20-0122	Female Contact - Socket, Nickel-plated	20	16-22	Stamped & Formed	
AT60-20-0222	Male Contact - Socket, Nickel-plated	20	16-22	Stamped & Formed	
AT62-20-0222	Female Contact - Socket, Nickel-plated	20	16-22	Stamped & Formed	
AT60-20-0277	Male Contact - Socket, Tin-plated	20	16-22	Stamped & Formed	
AT62-20-0277	Female Contact - Socket, Tin-plated	20	16-22	Stamped & Formed	
AT60-20-0422	Male Contact - Socket, Nickel-plated	20	20-22	Stamped & Formed	
AT62-20-0444	Female Contact - Socket, Gold-plated	20	20-22	Stamped & Formed	

	Tooling - Stamped & Formed Contacts				
Part	Part Number Description				
	MFX-3974	Crimp Die - Size 20 (S&F contacts only)			
	MFX-3976	Crimp Die - Size 20 (S&F contacts only) 20-22AWG -04XX Series			
	MFX-3978	Crimp Die - Size 20 (S&F contacts only) 20-22AWG -02XX Series			
	АП-20-00	Hand Crimp Tool - Size 20, 20AWG (S&F contacts only)			