SIEMENS

Data sheet 3RT2526-1BF40



Power contactor, AC-3 25 A, 11 kW / 400 V 2 NO + 2 NC 110 V DC, 50 Hz 4-pole size S0 screw terminals 1 NO + 1 NC integrated

product brand name	SIRIUS
product designation	contactor
product type designation	3RT25
General technical data	
size of contactor	S0
product extension	
 function module for communication 	No
auxiliary switch	Yes
insulation voltage	
 of main circuit with degree of pollution 3 rated value 	690 V
 of auxiliary circuit with degree of pollution 3 rated value 	690 V
surge voltage resistance	
 of main circuit rated value 	6 kV
 of auxiliary circuit rated value 	6 kV
maximum permissible voltage for safe isolation between coil and main contacts according to EN 60947-1	400 V
shock resistance at rectangular impulse	
• at DC	10g / 5 ms, 7,5g / 10 ms
shock resistance with sine pulse	
• at DC	15g / 5 ms, 10g / 10 ms
mechanical service life (switching cycles)	
 of contactor typical 	10 000 000
 of the contactor with added electronically optimized auxiliary switch block typical 	5 000 000
 of the contactor with added auxiliary switch block typical 	10 000 000
reference code according to IEC 81346-2	Q
Substance Prohibitance (Date)	10/01/2009
Ambient conditions	
installation altitude at height above sea level maximum	2 000 m
ambient temperature	
 during operation 	-25 +60 °C
during storage	-55 +80 °C
relative humidity minimum	10 %
relative humidity at 55 °C according to IEC 60068-2-30 maximum	95 %
Main circuit	
number of poles for main current circuit	4
number of NO contacts for main contacts	2

operational current ■ it AC-1 up to 980 V — at a mibbent temperature 40 °C rated value — at AC-2 at AC-3 at 40.0 V — per NO contact rated value — at 24 V rated value — at 10 V rated value — at 10 V rated value — at 120 V rated value — at 40 V per NO contact rated value — at 40 V per NO contact rated value — at 10 V per NO contact rated value — at 10 V per NO contact rated value — at 440 V per NO contact rated value — at 440 V per NO contact rated value — at 440 V per NO contact rated value — at 440 V per NO contact rated value — at 440 V per NO contact rated value — at 440 V per NO contact rated value — at 440 V per NO contact rated value — at 440 V per NO contact rated value — at 440 V per NO contact rated value — at 440 V per NO contact rated value — at 440 V per NO contact rated value — at 440 V per NO contact rated value — at 440 V per NO contact rated value — at 220 V per NO contact rated value — at 440 V per NO con	number of NC contacts for main contacts	2
at AC-1 up to 690 V — all ambient temperature 60 °C rated value — at ambient temperature 60 °C rated value 9 per NC contact rated value 25 A 29 A minimum cross-section in main circuit at maximum AC-1 rated value — per NC contact rated value — at 1 current path at DC-1 — at 24 V rated value — at 140 V rated value — at 140 V rated value — at 440 V rated value — at 440 V rated value — at 24 V valued value — at 110 V rated value — at 24 V valued value — at 24 V valued value — at 24 V rated value — at 24 V rated value — at 24 V per NC contact rated value — at 24 V per NC contact rated value — at 25 A 20 A 35 A 35 A 35 A 35 A 36 A 36 A 36 A 37 A 38		
at ambient temperature 40 °C rated value at a AC-2 at AC-3 at 400 V per NC contact rated value at 24 V rated value		
at ambient temperature 60 °C rated value at AC-2 at AC-2 at AC-3 at 400 V per NC contact rated value at 1 current path at DC-1 at 24 V rated value at 24 V rated value at 440 V rated value	•	40 Δ
## AC-2 at AC-3 at AC-		
- per NC contact rated value - per NC contact rated value minimum cross-section in main circuit at maximum AC-1 rated value at 1 current path at DC-1 - at 24 V rated value - at 110 V rated value - at 220 V rated value - at 220 V rated value - at 220 V rated value - at 440 V rated value - at 220 V rated value - at 224 V per NC contact rated value - at 100 V per NC contact rated value - at 100 V per NC contact rated value - at 110 V per NC contact rated value - at 120 V per NC contact rated value - at 220 V per NC contact rated value - at 220 V per NC contact rated value - at 220 V per NC contact rated value - at 220 V per NC contact rated value - at 220 V per NC contact rated value - at 220 V per NC contact rated value - at 220 V per NC contact rated value - at 220 V per NC contact rated value - at 440 V per NC contact rated value - at 440 V per NC contact rated value - at 110 V per NC contact rated value - at 120 V per NC contact rated value - at 110 V per NC contact rated value - at 110 V per NC contact rated value - at 120 V per NC contact rated value - at 120 V per NC contact rated value - at 120 V per NC contact rated value - at 220 V per NC contact rated value - at 120 V per NC contact rated value - at 220 V per NC contact rated value - at 440 V per NC contact rated value - at 440 V per NC contact rated value - at 440 V per NC contact rated value - at 440 V per NC contact rated value - at 440 V per NC contact rated value - at 440 V per NC contact rated value - at 440 V per NC contact rated value - at 440 V per NC contact rated value - at 220 V per NC contact rated value - at 440 V per NC contact rated value - at 220 V per NC contact rated value - at 220 V per NC contact rated value - at 220 V per NC contact rated value - at 220 V per NC contact rated value - at 440 V per NC contact rated value - at 440 V per NC contact rate	•	33 A
per NC contact rated value rated value operational current at 24 V rated value at 24 V rated value at 220 V rated value at 24 V rated value		25 Δ
reinfried value operational current • at 1 current path at DC-1 — at 24 V rated value — at 24 V rated value — at 24 V rated value — at 440 V rated value — at 440 V rated value — at 440 V rated value — at 110 V rated value — at 110 V rated value — at 120 V rated value — at 110 V rated value — at 120 V per NC contact rated value — at 120 V per NC contact rated value — at 120 V per NC contact rated value — at 110 V per NC contact rated value — at 120 V per NC contact rated value — at 120 V per NC contact rated value — at 120 V per NC contact rated value — at 120 V per NC contact rated value — at 220 V per NC contact rated value — at 220 V per NC contact rated value — at 220 V per NC contact rated value — at 220 V per NC contact rated value — at 220 V per NC contact rated value — at 220 V per NC contact rated value — at 220 V per NC contact rated value — at 220 V per NC contact rated value — at 220 V per NC contact rated value — at 110 V per NC contact rated value — at 110 V per NC contact rated value — at 110 V per NC contact rated value — at 110 V per NC contact rated value — at 110 V per NC contact rated value — at 120 V per NC contact rated value — at 120 V per NC contact rated value — at 120 V per NC contact rated value — at 120 V per NC contact rated value — at 120 V per NC contact rated value — at 220 V per NC contact rated value — at 220 V per NC contact rated value — at 220 V per NC contact rated value — at 220 V per NC contact rated value — at 220 V per NC contact rated value — at 220 V per NC contact rated value — at 220 V per NC contact rated value — at 220 V per NC contact rated value — at 220 V per NC contact rated value — at 220 V per NC contact rated value — at 220 V per NC contact rated value — at 220 V per NC contact rated value — at 220 V per NC contact rated value — at 220 V per NC contact rated value — at 220 V	•	
rated value • at 1 current path at DC-1 — at 24V rated value — at 24D v rated value — at 44D v rated value • at 10 v rated value — at 44D v rated value — at 11D v per NC contact rated value — at 24V per NC contact rated value — at 24V per NC contact rated value — at 11D v per NC contact rated value — at 11D v per NC contact rated value — at 11D v per NC contact rated value — at 11D v per NC contact rated value — at 14D v per NC contact rated value — at 24V per NC contact rated value — at 24V per NC contact rated value — at 24V per NC contact rated value — at 22D v per NC contact rated value — at 22D v per NC contact rated value — at 22D v per NC contact rated value — at 44D v per NC contact rated value — at 44D v per NC contact rated value — at 44D v per NC contact rated value — at 24V per NC contact rated value — at 25A — at 11D v per NC contact rated value — at 25A — at 25D v per NC contact rated value — at 25A — at 25D v per NC contact rated value — at 25A — at 25D v per NC contact rated value — at 25A — at 25D v per NC contact rated value — at 25D v per NC contact rated value — at 25D v per NC contact rated value — at 25D v per NC contact rated value — at 25D v per NC contact rated value — at 25D v per NC contact rated value — at 25D v per NC contact rated value — at 25D v per NC contact rated value — at 25D v per NC contact rated value — at 25D v per NC contact rated value — at 25D v per NC contact rated value — at 25D v per NC contact rated value — at 25D v per NC contact rated value — at 25D v per NC contact rated value — at 25D v per NC contact rated value — at 25D v per NC contact rated value — at 25D v per NC contact rated value — at 25D v per NC contact rated valu	·	
• at 1 current path at DC-1 — at 24 V rated value — at 440 V rated value — at 440 V rated value • with 2 current path in series at DC-1 — at 24 V rated value — at 440 V rated value — at 1 current path at DC-3 at DC-5 — at 24 V per NC contact rated value — at 1 current path at DC-3 at DC-5 — at 24 V per NC contact rated value — at 110 V per NC contact rated value — at 110 V per NC contact rated value — at 110 V per NC contact rated value — at 120 V per NC contact rated value — at 440 V per NC contact rated value — at 440 V per NC contact rated value — at 440 V per NC contact rated value — at 24 V per NC contact rated value — at 440 V per NC contact rated value — at 24 V per NC contact rated value — at 440 V per NC contact rated value — at 24 V per NC contact rated value — at 24 V per NC contact rated value — at 24 V per NC contact rated value — at 24 V per NC contact rated value — at 24 V per NC contact rated value — at 220 V per NC contact rated value — at 220 V per NC contact rated value — at 220 V per NC contact rated value — at 220 V per NC contact rated value — at 220 V per NC contact rated value — at 220 V per NC contact rated value — at 220 V per NC contact rated value — at 220 V per NC contact rated value — at 220 V per NC contact rated value — at 220 V per NC contact rated value — at 220 V per NC contact rated value — at 220 V per NC contact rated value — at 420 V per NC contact rated value — at 420 V per NC contact rated value — at 420 V per NC contact rated value — at 420 V per NC contact rated value — at 420 V per NC contact rated value — at 420 V per NC contact rated value — at 420 V per NC contact rated value — at 420 V per NC contact rated value — at 420 V per NC contact rated value — at 420 V per NC contact rated value — at 420 V per NC contact rated value — at 420 V per NC contact rated value — at 420 V per NC contact rated value — at 420 V per NC contact rated value — at 420 V per NC contact rated valu		10 min
	operational current	
- at 110 V rated value - at 220 V rated value • with 2 current paths in series at DC-1 - at 24 V rated value - at 110 V rated value - at 120 V rated value - at 220 V rated value - at 220 V rated value - at 220 V rated value - at 24 V rend value - at 24 V per NC contact rated value - at 24 V per NC contact rated value - at 24 V per NC contact rated value - at 110 V per NC contact rated value - at 110 V per NC contact rated value - at 110 V per NC contact rated value - at 120 V per NC contact rated value - at 120 V per NC contact rated value - at 220 V per NC contact rated value - at 42 V per NC contact rated value - at 42 V per NC contact rated value - at 42 V per NC contact rated value - at 42 V per NC contact rated value - at 42 V per NC contact rated value - at 440 V per NC contact rated value - at 440 V per NC contact rated value - at 42 V per NC contact rated value - at 24 V per NC contact rated value - at 24 V per NC contact rated value - at 24 V per NC contact rated value - at 110 V per NC contact rated value - at 110 V per NC contact rated value - at 110 V per NC contact rated value - at 220 V per NC contact rated value - at 220 V per NC contact rated value - at 220 V per NC contact rated value - at 220 V per NC contact rated value - at 220 V per NC contact rated value - at 220 V per NC contact rated value - at 440 V per NC contact rated value - at 440 V per NC contact rated value - at 440 V per NC contact rated value - at 440 V per NC contact rated value - at 440 V per NC contact rated value - at 440 V per NC contact rated value - at 440 V per NC contact rated value - at 440 V per NC contact rated value - at 440 V per NC contact rated value - at 440 V per NC contact rated value - at 440 V per NC contact rated value - at 440 V per NC contact rated value - at 440 V per NC contact rated value - at 440 V per NC contact rated value - at 440 V per NC contact rated value - at 440 V per NC contact rated value - at 440 V per NC contact rated value - at 440 V per NC contact rated value - at 440 V per NC contact	• at 1 current path at DC-1	
	— at 24 V rated value	35 A
■ with 2 current paths in series at DC-1 35 A — at 110 V rated value 35 A — at 220 V rated value 5 A — at 440 V rated value 1 A — at 440 V per NC orbact rated value 20 A — at 24 V per NC contact rated value 20 A — at 110 V per NC contact rated value 2.5 A — at 110 V per NC contact rated value 2.5 A — at 110 V per NC contact rated value 2.5 A — at 220 V per NC contact rated value 0.5 A — at 220 V per NC contact rated value 0.5 A — at 244 V per NC contact rated value 0.045 A — at 440 V per NC contact rated value 0.09 A — at 440 V per NC contact rated value 35 A — at 24 V per NO contact rated value 35 A — at 24 V per NC contact rated value 35 A — at 110 V per NC contact rated value 15 A — at 220 V per NC contact rated value 15 A — at 220 V per NC contact rated value 15 A — at 220 V per NC contact rated value 15 A — at 220 V per NC contact rated value 15 A — at 220 V per NC contact rated value	— at 110 V rated value	4.5 A
• with 2 current paths in series at DC-1 — at 24 V rated value — at 110 V rated value — at 220 V rated value — at 24 V per NC contact rated value — at 24 V per NC contact rated value — at 110 V per NC contact rated value — at 110 V per NC contact rated value — at 110 V per NC contact rated value — at 110 V per NC contact rated value — at 220 V per NC contact rated value — at 220 V per NC contact rated value — at 220 V per NC contact rated value — at 220 V per NC contact rated value — at 220 V per NC contact rated value — at 440 V per NC contact rated value — at 440 V per NC contact rated value • with 2 current paths in series at DC-3 at DC-5 — at 24 V per NC contact rated value — at 110 V per NC contact rated value — at 110 V per NC contact rated value — at 120 V per NC contact rated value — at 110 V per NC contact rated value — at 120 V per NC contact rated value — at 120 V per NC contact rated value — at 120 V per NC contact rated value — at 120 V per NC contact rated value — at 120 V per NC contact rated value — at 220 V per NC contact rated value — at 220 V per NC contact rated value — at 220 V per NC contact rated value — at 220 V per NC contact rated value — at 230 V per NC contact rated value — at 230 V per NC contact rated value • at 230 V per NC contact rat	— at 220 V rated value	1 A
	— at 440 V rated value	0.4 A
- at 110 V rated value - at 220 V rated value • at 140 V rated value • at 140 V rated value • at 140 V rated value • at 110 V per NC contact rated value - at 24 V per NC contact rated value - at 24 V per NC contact rated value - at 110 V per NC contact rated value - at 110 V per NC contact rated value - at 1220 V per NC contact rated value - at 220 V per NC contact rated value - at 220 V per NC contact rated value - at 220 V per NC contact rated value - at 440 V per NC contact rated value - at 440 V per NC contact rated value - at 440 V per NC contact rated value - at 140 V per NC contact rated value - at 110 V per NC contact rated value - at 110 V per NC contact rated value - at 110 V per NC contact rated value - at 110 V per NC contact rated value - at 110 V per NC contact rated value - at 110 V per NC contact rated value - at 110 V per NC contact rated value - at 1220 V per NC contact rated value - at 1220 V per NC contact rated value - at 1220 V per NC contact rated value - at 1220 V per NC contact rated value - at 220 V per NC contac	with 2 current paths in series at DC-1	
- at 220 V rated value - at 440 V rated value - at 440 V rated value - at 24 V per NC contact rated value - at 110 V per NC contact rated value - at 110 V per NC contact rated value - at 220 V per NC contact rated value - at 220 V per NC contact rated value - at 220 V per NC contact rated value - at 220 V per NC contact rated value - at 440 V per NC contact rated value - at 440 V per NC contact rated value - at 440 V per NC contact rated value - at 440 V per NC contact rated value - at 440 V per NC contact rated value - at 24 V per NC contact rated value - at 110 V per NC contact rated value - at 110 V per NC contact rated value - at 110 V per NC contact rated value - at 110 V per NC contact rated value - at 120 V per NC contact rated value - at 220 V per NC contact rated value - at 220 V per NC contact rated value - at 220 V per NC contact rated value - at 220 V per NC contact rated value - at 440 V per NC contact rated value - at 440 V per NC contact rated value - at 420 V per NC contact rated value - at 440 V per NC contact rated value - at 440 V per NC contact rated value - at 4300 V per NC contact rated value - at 400 V per NC contact rated value -	— at 24 V rated value	35 A
at 1 current path at DC-3 at DC-5 at 24 V per NC contact rated value at 110 V per NC contact rated value at 110 V per NC contact rated value at 120 V per NC contact rated value at 220 V per NC contact rated value at 220 V per NC contact rated value at 220 V per NC contact rated value at 440 V per NC contact rated value at 440 V per NC contact rated value at 110 V per NC contact rated value at 140 V per NC contact rated value at 140 V per NC contact rated value at 124 V per NC contact rated value at 129 V per NC contact rated value at 120 V per NC contact rated value at 220 V per NC contact rated value at 220 V per NC contact rated value at 440 V per NC contact rated value at 400 V per	— at 110 V rated value	35 A
• at 1 current path at DC-3 at DC-5 — at 24 V per NC contact rated value — at 110 V per NC contact rated value — at 110 V per NC contact rated value — at 110 V per NC contact rated value — at 110 V per NC contact rated value — at 220 V per NC contact rated value — at 220 V per NC contact rated value — at 440 V per NC contact rated value — at 440 V per NC contact rated value — at 440 V per NC contact rated value • with 2 current paths in series at DC-3 at DC-5 — at 24 V per NC contact rated value • with 2 current paths in series at DC-3 at DC-5 — at 24 V per NC contact rated value • at 110 V per NC contact rated value — at 110 V per NC contact rated value — at 110 V per NC contact rated value — at 220 V per NC contact rated value — at 220 V per NC contact rated value — at 220 V per NC contact rated value — at 240 V per NC contact rated value — at 240 V per NC contact rated value — at 230 V per NC contact rated value — at 440 V per NC contact rated value — at 440 V per NC contact rated value 0-27 A operating power at AC-2 at AC-3 • at 230 V per NC contact rated value • at 400 V per NC contact rated value • at 4	— at 220 V rated value	5 A
- at 24 V per NC contact rated value - at 110 V per NC contact rated value - at 110 V per NC contact rated value - at 220 V per NC contact rated value - at 220 V per NC contact rated value - at 220 V per NC contact rated value - at 220 V per NC contact rated value - at 240 V per NC contact rated value - at 440 V per NC contact rated value - at 440 V per NC contact rated value - at 440 V per NC contact rated value - at 24 V per NC contact rated value - at 24 V per NC contact rated value - at 24 V per NC contact rated value - at 24 V per NC contact rated value - at 22 V per NC contact rated value - at 210 V per NC contact rated value - at 110 V per NC contact rated value - at 110 V per NC contact rated value - at 220 V per NC contact rated value - at 220 V per NC contact rated value - at 220 V per NC contact rated value - at 240 V per NC contact rated value - at 240 V per NC contact rated value - at 220 V per NC contact rated value - at 230 V per NC contact rated value - at 440 V per NC contact rated value - at 440 V per NC contact rated value - at 230 V per NC contact rated value - at 230 V per NC contact rated value - at 230 V per NC contact rated value - at 230 V per NC contact rated value - at 230 V per NC contact rated value - at 230 V per NC contact rated value - at 400 V per NC contact rated value	— at 440 V rated value	1 A
- at 24 V per NO contact rated value - at 110 V per NC contact rated value - at 110 V per NC contact rated value - at 220 V per NC contact rated value - at 220 V per NC contact rated value - at 240 V per NC contact rated value - at 440 V per NC contact rated value - at 440 V per NC contact rated value - at 440 V per NC contact rated value • with 2 current paths in series at DC-3 at DC-5 - at 24 V per NC contact rated value - at 240 V per NC contact rated value - at 240 V per NC contact rated value - at 240 V per NC contact rated value - at 110 V per NC contact rated value - at 110 V per NC contact rated value - at 220 V per NC contact rated value - at 220 V per NC contact rated value - at 220 V per NC contact rated value - at 220 V per NC contact rated value - at 220 V per NC contact rated value - at 440 V per NC contact rated value - at 440 V per NC contact rated value - at 420 V per NC contact rated value - at 420 V per NC contact rated value - at 400 V per NC cont	 at 1 current path at DC-3 at DC-5 	
- at 110 V per NC contact rated value - at 110 V per NC contact rated value - at 220 V per NC contact rated value - at 220 V per NC contact rated value - at 440 V per NC contact rated value - at 440 V per NC contact rated value - at 440 V per NC contact rated value - at 440 V per NC contact rated value • with 2 current paths in series at DC-3 at DC-5 - at 24 V per NC contact rated value - at 24 V per NC contact rated value - at 110 V per NC contact rated value - at 110 V per NC contact rated value - at 110 V per NC contact rated value - at 220 V per NC contact rated value - at 220 V per NC contact rated value - at 220 V per NC contact rated value - at 220 V per NC contact rated value - at 220 V per NC contact rated value - at 230 V per NC contact rated value - at 440 V per NC contact rated value - at 440 V per NC contact rated value - at 230 V per NC contact rated value - at 230 V per NC contact rated value - at 230 V per NC contact rated value - at 400 V per NC cont	 — at 24 V per NC contact rated value 	20 A
- at 110 V per NO contact rated value - at 220 V per NC contact rated value - at 220 V per NO contact rated value - at 440 V per NO contact rated value - at 440 V per NO contact rated value - at 440 V per NO contact rated value - at 24 V per NC contact rated value - at 24 V per NC contact rated value - at 24 V per NC contact rated value - at 24 V per NC contact rated value - at 110 V per NO contact rated value - at 110 V per NO contact rated value - at 110 V per NO contact rated value - at 220 V per NO contact rated value - at 220 V per NO contact rated value - at 440 V per NO contact rated value - at 440 V per NO contact rated value - at 220 V per NO contact rated value - at 220 V per NO contact rated value - at 440 V per NO contact rated value - at 440 V per NO contact rated value - at 430 V per NO contact rated value - at 440 V per NO contact rated value - at 440 V per NO contact rated value - at 440 V per NO contact rated value - at 440 V per NO contact rated value - at 400 V per NO contact rated valu	 — at 24 V per NO contact rated value 	20 A
- at 220 V per NC contact rated value - at 220 V per NC contact rated value - at 440 V per NC contact rated value - at 440 V per NC contact rated value - at 24 V per NC contact rated value - at 24 V per NC contact rated value - at 24 V per NC contact rated value - at 24 V per NC contact rated value - at 210 V per NC contact rated value - at 110 V per NC contact rated value - at 220 V per NC contact rated value - at 220 V per NC contact rated value - at 220 V per NC contact rated value - at 220 V per NC contact rated value - at 220 V per NC contact rated value - at 240 V per NC contact rated value - at 240 V per NC contact rated value - at 240 V per NC contact rated value - at 240 V per NC contact rated value - at 440 V per NC contact rated value - at 440 V per NC contact rated value - at 440 V per NC contact rated value - at 440 V per NC contact rated value - at 440 V per NC contact rated value - at 440 V per NC contact rated value - at 400 V per NC contact rated valu	 — at 110 V per NC contact rated value 	1.25 A
- at 220 V per NO contact rated value - at 440 V per NC contact rated value 0.045 A 0.09 A • with 2 current paths in series at DC-3 at DC-5 - at 24 V per NC contact rated value 35 A - at 24 V per NC contact rated value 35 A - at 110 V per NC contact rated value 35 A - at 110 V per NC contact rated value 35 A - at 110 V per NC contact rated value 35 A - at 110 V per NC contact rated value 35 A - at 220 V per NC contact rated value 36 A - at 220 V per NC contact rated value 37 A - at 220 V per NC contact rated value 38 A - at 220 V per NC contact rated value 39 A - at 230 V per NC contact rated value 30 A - at 230 V per NC contact rated value 30 A 31 A 32	 — at 110 V per NO contact rated value 	2.5 A
- at 440 V per NC contact rated value - at 440 V per NC contact rated value • with 2 current paths in series at DC-3 at DC-5 - at 24 V per NC contact rated value - at 24 V per NC contact rated value - at 24 V per NC contact rated value - at 110 V per NC contact rated value - at 110 V per NC contact rated value - at 220 V per NC contact rated value - at 220 V per NC contact rated value - at 220 V per NC contact rated value - at 440 V per NC contact rated value - at 440 V per NC contact rated value - at 440 V per NC contact rated value - at 440 V per NC contact rated value - at 430 V per NC contact rated value • at 230 V per NC contact rated value • at 400 V per NC cont	 — at 220 V per NC contact rated value 	0.5 A
with 2 current paths in series at DC-3 at DC-5	 — at 220 V per NO contact rated value 	1 A
with 2 current paths in series at DC-3 at DC-5 — at 24 V per NC contact rated value — at 24 V per NC contact rated value — at 110 V per NC contact rated value — at 1110 V per NC contact rated value — at 1110 V per NC contact rated value — at 220 V per NC contact rated value — at 220 V per NC contact rated value — at 220 V per NC contact rated value — at 440 V per NC contact rated value — at 440 V per NC contact rated value — at 230 V per NC contact rated value — at 230 V per NC contact rated value • at 230 V per NC contact rated value • at 230 V per NC contact rated value • at 400 V per NC contact rated value • at 400 V per NC contact rated value • at 400 V per NO contact rated value • at 400 V per NO contact rated value • at 400 V per NO contact rated value • limited to 1 s switching at zero current maximum • limited to 5 s switching at zero current maximum • limited to 60 s	 — at 440 V per NC contact rated value 	0.045 A
- at 24 V per NC contact rated value - at 24 V per NO contact rated value - at 110 V per NC contact rated value - at 110 V per NC contact rated value - at 110 V per NC contact rated value - at 220 V per NC contact rated value - at 220 V per NC contact rated value - at 220 V per NC contact rated value - at 440 V per NC contact rated value - at 440 V per NC contact rated value - at 230 V per NC contact rated value - at 230 V per NC contact rated value - at 230 V per NC contact rated value - at 400 V per NC contact rated va	 — at 440 V per NO contact rated value 	0.09 A
- at 24 V per NO contact rated value - at 110 V per NC contact rated value - at 110 V per NO contact rated value - at 220 V per NO contact rated value - at 220 V per NO contact rated value - at 220 V per NO contact rated value - at 440 V per NO contact rated value - at 440 V per NO contact rated value - at 440 V per NO contact rated value - at 230 V per NO contact rated value - at 230 V per NO contact rated value - at 230 V per NO contact rated value - at 230 V per NO contact rated value - at 400 V per NO contact rated v	 with 2 current paths in series at DC-3 at DC-5 	
- at 110 V per NC contact rated value - at 110 V per NC contact rated value - at 220 V per NC contact rated value - at 220 V per NC contact rated value - at 220 V per NC contact rated value - at 440 V per NC contact rated value - at 440 V per NC contact rated value - at 440 V per NC contact rated value - at 420 V per NC contact rated value - at 420 V per NC contact rated value - at 430 V per NC contact rated value - at 400 V per NC contact rated	 — at 24 V per NC contact rated value 	35 A
- at 110 V per NO contact rated value - at 220 V per NC contact rated value - at 220 V per NC contact rated value - at 220 V per NO contact rated value - at 440 V per NC contact rated value - at 440 V per NC contact rated value - at 440 V per NC contact rated value - at 230 V per NC contact rated value - at 230 V per NC contact rated value - at 230 V per NC contact rated value - at 400 V per NC contact rated value - at 230 V per NC contact rated value - at 400 A; Use minimum cross-section acc. to AC-1 rated value - at 40	 — at 24 V per NO contact rated value 	35 A
- at 220 V per NC contact rated value - at 220 V per NO contact rated value - at 440 V per NC contact rated value 0.135 A 0.27 A operating power at AC-2 at AC-3 • at 230 V per NC contact rated value • at 230 V per NC contact rated value • at 440 V per NC contact rated value • at 440 V per NC contact rated value • at 400 V per NC contact rated value • at 400 V per NC contact rated value • at 400 V per NC contact rated value • at 400 V per NC contact rated value • at 400 V per NC contact rated value • at 400 V per NC contact rated value • at 400 V per NC contact rated value • at 400 V per NC contact rated value • at 400 V per NC contact rated value • limited to 1 s switching at zero current maximum • limited to 5 s switching at zero current maximum • limited to 10 s switching at zero current maximum • limited to 30 s switching at zero current maximum • limited to 60 s switching at zero current maximum • limited to 60 s switching at zero current maximum power loss [W] at AC-3 at 400 V for rated value of the operational current per conductor no-load switching frequency • at AC-1 maximum 106 A; Use minimum cross-section acc. to AC-1 rated value 106 A; Use minimum cross-section acc. to AC-1 rated value 106 A; Use minimum cross-section acc. to AC-1 rated value 106 A; Use minimum cross-section acc. to AC-1 rated value 106 A; Use minimum cross-section acc. to AC-1 rated value 107 A 108 A; Use minimum cross-section acc. to AC-1 rated value 107 A; Use minimum cross-section acc. to AC-1 rated value 108 A; Use minimum cross-section acc. to AC-1 rated value 109 A; Use minimum cross-section acc. to AC-1 rated value 109 A; Use minimum cross-section acc. to AC-1 rated value 109 A; Use minimum cross-section acc. to AC-1 rated value 109 A; Use minimum cross-section acc. to AC-1 rated value 109 A; Use minimum cross-section acc. to AC-1 rated value 109 A; Use minimum cross-section acc. to AC-1 rated value 109 A; Use minimum cross-section acc. to AC-1 rated value 109 A; Use minimum cross-section acc. to AC-1 rate	 — at 110 V per NC contact rated value 	7.5 A
- at 220 V per NO contact rated value - at 440 V per NC contact rated value 0.135 A 0.27 A operating power at AC-2 at AC-3 • at 230 V per NC contact rated value • at 230 V per NC contact rated value • at 400 V per NC contact rated value • at 400 V per NC contact rated value • at 400 V per NC contact rated value • at 400 V per NC contact rated value • at 400 V per NC contact rated value • at 400 V per NC contact rated value • at 400 V per NC contact rated value Inimited to 1 s switching at zero current maximum • limited to 5 s switching at zero current maximum • limited to 10 s switching at zero current maximum • limited to 30 s switching at zero current maximum • limited to 60 s swit	 — at 110 V per NO contact rated value 	15 A
- at 440 V per NC contact rated value - at 440 V per NO contact rated value Operating power at AC-2 at AC-3 • at 230 V per NC contact rated value • at 230 V per NC contact rated value • at 400 V per NC contact rated value • at 400 V per NC contact rated value • at 400 V per NC contact rated value • at 400 V per NC contact rated value • at 400 V per NC contact rated value • at 400 V per NC contact rated value • at 400 V per NC contact rated value • limited to 1 s switching at zero current maximum • limited to 5 s switching at zero current maximum • limited to 10 s switching at zero current maximum • limited to 30 s switching at zero current maximum • limited to 60 s switchi	 — at 220 V per NC contact rated value 	1.5 A
operating power at AC-2 at AC-3 • at 230 V per NC contact rated value • at 400 V per NC contact rated value • at 400 V per NC contact rated value • at 400 V per NC contact rated value • at 400 V per NC contact rated value • at 400 V per NC contact rated value • at 400 V per NC contact rated value • at 400 V per NC contact rated value • at 400 V per NC contact rated value • at 400 V per NC contact rated value • at 400 V per NC contact rated value • at 400 V per NC contact rated value • at 400 V per NC contact rated value • at 400 V per NC contact rated value • at 400 V per NC contact rated value • at 400 V per NC contact rated value • at 400 V per NC contact rated value • limited to 1 s switching at zero current maximum • limited to 1 s switching at zero current maximum • limited to 10 s switching at zero current maximum • limited to 30 s switching at zero current maximum • limited to 60 s	 — at 220 V per NO contact rated value 	3 A
operating power at AC-2 at AC-3 o at 230 V per NC contact rated value o at 400 V per NC contact rated value o at 400 V per NC contact rated value o at 400 V per NC contact rated value o at 400 V per NC contact rated value o at 400 V per NC contact rated value o at 400 V per NC contact rated value o at 400 V per NC contact rated value o at 400 V per NC contact rated value o at 400 V per NC contact rated value o at 400 V per NC contact rated value o at 400 V per NC contact rated value o at 40 °C o limited to 1 s switching at zero current maximum o limited to 5 s switching at zero current maximum o limited to 10 s switching at zero current maximum o limited to 30 s switching at zero current maximum o limited to 60 s switching at z	·	0.135 A
 at 230 V per NC contact rated value at 230 V per NO contact rated value at 400 V per NC contact rated value at 400 V per NO contact rated value at 400 V per NO contact rated value 11 kW short-time withstand current in cold operating state up to 40 °C limited to 1 s switching at zero current maximum limited to 5 s switching at zero current maximum limited to 10 s switching at zero current maximum limited to 30 s switching at zero current maximum limited to 60 s switching at zero current maximum limited to 60 s switching at zero current maximum limited to 60 s switching at zero current maximum limited to 60 s switching at zero current maximum limited to 60 s switching at zero current maximum limited to 60 s switching at zero current maximum limited to 60 s switching at zero current maximum limited to 60 s switching at zero current maximum limited to 60 s switching at zero current maximum limited to 60 s switching at zero current maximum limited to 60 s switching at zero current maximum limited to 60 s switching at zero current maximum limited to 60 s switching at zero current maximum limited to 60 s switching at zero current maximum limited to 60 s switching at zero current maximum limited to 60 s switching at zero current maximum limited to 60 s switching at zero current maximum limited to 60 s switching at zero current maximum limited to 60 s switching at zero current maximum limited to 60 s switching at zero current maximum limited to 60 s switching at zero current maximum limited to 60 s switching at zero current maximum limited to 60 s switching at zero current maximum limited to 60 s switching at zero current maximum limited to 60 s switching at zero current maximum limited to 60	— at 440 V per NO contact rated value	0.27 A
at 230 V per NO contact rated value at 400 V per NC contact rated value at 400 V per NO contact rated value at 400 V per NO contact rated value short-time withstand current in cold operating state up to 40 °C ilimited to 1 s switching at zero current maximum limited to 5 s switching at zero current maximum limited to 10 s switching at zero current maximum limited to 30 s switching at zero current maximum limited to 30 s switching at zero current maximum limited to 60 s switching at zero	operating power at AC-2 at AC-3	
 at 400 V per NC contact rated value at 400 V per NO contact rated value short-time withstand current in cold operating state up to 40 °C limited to 1 s switching at zero current maximum limited to 5 s switching at zero current maximum limited to 10 s switching at zero current maximum limited to 30 s switching at zero current maximum limited to 60 s switching at zero current maximum limited to 60 s switching at zero current maximum limited to 60 s switching at zero current maximum limited to 60 s switching at zero current maximum limited to 60 s switching at zero current maximum limited to 60 s switching at zero current maximum power loss [W] at AC-3 at 400 V for rated value of the operational current per conductor no-load switching frequency at AC at DC operating frequency at AC-1 maximum at AC-1 maximum 1 000 1/h Control circuit/ Control type of voltage of the control supply voltage 	 at 230 V per NC contact rated value 	5.5 kW
• at 400 V per NO contact rated value short-time withstand current in cold operating state up to 40 °C • limited to 1 s switching at zero current maximum • limited to 5 s switching at zero current maximum • limited to 10 s switching at zero current maximum • limited to 30 s switching at zero current maximum • limited to 30 s switching at zero current maximum • limited to 60 s switching at zero current maximum • limited to 60 s switching at zero current maximum 128 A; Use minimum cross-section acc. to AC-1 rated value 106 A; Use minimum cross-section acc. to AC-1 rated value 128 A; Use minimum cross-section acc. to AC-1 rated value 169 A; Use minimum cross-section acc. to AC-1 rated value 170 A; Use minimum cross-section acc. to AC-1 rated value 180 A; Use minimum cross-section acc. to AC-	 at 230 V per NO contact rated value 	5.5 kW
short-time withstand current in cold operating state up to 40 °C • limited to 1 s switching at zero current maximum • limited to 5 s switching at zero current maximum • limited to 10 s switching at zero current maximum • limited to 30 s switching at zero current maximum • limited to 30 s switching at zero current maximum • limited to 60 s switching at zero current maximum • limited to 60 s switching at zero current maximum • limited to 60 s switching at zero current maximum 106 A; Use minimum cross-section acc. to AC-1 rated value 128 A; Use minimum cross-section acc. to AC-1 rated value 106 A; Use minimum cross-section acc. to AC-1 rated value 106 A; Use minimum cross-section acc. to AC-1 rated value 106 A; Use minimum cross-section acc. to AC-1 rated value 106 A; Use minimum cross-section acc. to AC-1 rated value 106 A; Use minimum cross-section acc. to AC-1 rated value 106 A; Use minimum cross-section acc. to AC-1 rated value 106 A; Use minimum cross-section acc. to AC-1 rated value 106 A; Use minimum cross-section acc. to AC-1 rated value 106 A; Use minimum cross-section acc. to AC-1 rated value 106 A; Use minimum cross-section acc. to AC-1 rated value 106 A; Use minimum cross-section acc. to AC-1 rated value 106 A; Use minimum cross-section acc. to AC-1 rated value 106 A; Use minimum cross-section acc. to AC-1 rated value 106 A; Use minimum cross-section acc. to AC-1 rated value 106 A; Use minimum cross-section acc. to AC-1 rated value 106 A; Use minimum cross-section acc. to AC-1 rated value 106 A; Use minimum cross-section acc. to AC-1 rated value 106 A; Use minimum cross-section acc. to AC-1 rated value 106 A; Use minimum cross-section acc. to AC-1 rated value 107 A; Use minimum cross-section acc. to AC-1 rated value 108 A; Use minimum cross-section acc. to AC-1 rated value 108 A; Use minimum cross-section acc. to AC-1 rated value 108 A; Use minimum cross-section acc. to AC-1 rated value 108 A; Use minimum cross-section acc. to AC-1 rated value 108 A; Use minimum cross-section acc. to AC-1 rated value	 at 400 V per NC contact rated value 	7.5 kW
up to 40 °C • limited to 1 s switching at zero current maximum • limited to 5 s switching at zero current maximum • limited to 10 s switching at zero current maximum • limited to 10 s switching at zero current maximum • limited to 30 s switching at zero current maximum • limited to 60 s switching at zero current maximum • limited to 60 s switching at zero current maximum • limited to 60 s switching at zero current maximum • limited to 60 s switching at zero current maximum • limited to 60 s switching at zero current maximum 106 A; Use minimum cross-section acc. to AC-1 rated value 106 A; Use minimum cross-section acc. to AC-1 rated value 106 A; Use minimum cross-section acc. to AC-1 rated value 106 A; Use minimum cross-section acc. to AC-1 rated value 106 A; Use minimum cross-section acc. to AC-1 rated value 106 A; Use minimum cross-section acc. to AC-1 rated value 106 A; Use minimum cross-section acc. to AC-1 rated value 106 A; Use minimum cross-section acc. to AC-1 rated value 106 A; Use minimum cross-section acc. to AC-1 rated value 106 A; Use minimum cross-section acc. to AC-1 rated value 106 A; Use minimum cross-section acc. to AC-1 rated value 106 A; Use minimum cross-section acc. to AC-1 rated value 106 A; Use minimum cross-section acc. to AC-1 rated value 106 A; Use minimum cross-section acc. to AC-1 rated value 106 A; Use minimum cross-section acc. to AC-1 rated value 106 A; Use minimum cross-section acc. to AC-1 rated value 107 A; Use minimum cross-section acc. to AC-1 rated value 108 A; Use minimum cross-section acc. to AC-1 rated value 108 A; Use minimum cross-section acc. to AC-1 rated value 108 A; Use minimum cross-section acc. to AC-1 rated value 108 A; Use minimum cross-section acc. to AC-1 rated value 108 A; Use minimum cross-section acc. to AC-1 rated value 108 A; Use minimum cross-section acc. to AC-1 rated value 108 A; Use minimum cross-section acc. to AC-1 rated value 108 A; Use minimum cross-section acc. to AC-1 rated value 108 A; Use minimum cross-secti		11 kW
 limited to 1 s switching at zero current maximum limited to 5 s switching at zero current maximum limited to 10 s switching at zero current maximum limited to 30 s switching at zero current maximum limited to 60 s switching at zero current maximum limited to 60 s switching at zero current maximum limited to 60 s switching at zero current maximum limited to 60 s switching at zero current maximum limited to 60 s switching at zero current maximum limited to 60 s switching at zero current maximum limited to 10 s switching at zero current maximum limited to 10 s switching at zero current maximum limited to 10 s switching at zero current maximum limited to 10 s switching at zero current maximum 128 A; Use minimum cross-section acc. to AC-1 rated value 106 A; Use minimum cross-section acc. to AC-1 rated value 106 A; Use minimum cross-section acc. to AC-1 rated value 106 A; Use minimum cross-section acc. to AC-1 rated value 106 A; Use minimum cross-section acc. to AC-1 rated value 106 A; Use minimum cross-section acc. to AC-1 rated value 106 A; Use minimum cross-section acc. to AC-1 rated value 106 A; Use minimum cross-section acc. to AC-1 rated value 106 A; Use minimum cross-section acc. to AC-1 rated value 106 A; Use minimum cross-section acc. to AC-1 rated value 106 A; Use minimum cross-section acc. to AC-1 rated value 106 A; Use minimum cross-section acc. to AC-1 rated value 106 A; Use minimum cross-section acc. to AC-1 rated value 106 A; Use minimum cross-section acc. to AC-1 rated value 106 A; Use minimum cross-section acc. to AC-1 rated value 106 A; Use minimum cross-section acc. 106 A; Use minimum cross-section acc.		
 limited to 5 s switching at zero current maximum limited to 10 s switching at zero current maximum limited to 30 s switching at zero current maximum limited to 60 s switching at zero current maximum limited to 60 s switching at zero current maximum limited to 60 s switching at zero current maximum power loss [W] at AC-3 at 400 V for rated value of the operational current per conductor no-load switching frequency at AC at DC operating frequency at AC-1 maximum at AC-1 maximum at AC-1 maximum 1 000 1/h Control circuit/ Control type of voltage of the control supply voltage 	•	200 A: Use minimum cross-section acc. to AC-1 rated value
 limited to 10 s switching at zero current maximum limited to 30 s switching at zero current maximum limited to 60 s switching at zero current maximum limited to 60 s switching at zero current maximum power loss [W] at AC-3 at 400 V for rated value of the operational current per conductor no-load switching frequency at AC at DC oerating frequency at AC-1 maximum at AC-1 maximum 1 000 1/h Control circuit/ Control type of voltage of the control supply voltage 	_	
 limited to 30 s switching at zero current maximum limited to 60 s switching at zero current maximum power loss [W] at AC-3 at 400 V for rated value of the operational current per conductor no-load switching frequency at AC at DC operating frequency at AC-1 maximum 1000 1/h Control circuit/ Control type of voltage of the control supply voltage 	_	
• limited to 60 s switching at zero current maximum power loss [W] at AC-3 at 400 V for rated value of the operational current per conductor no-load switching frequency • at AC • at DC operating frequency • at AC-1 maximum 106 A; Use minimum cross-section acc. to AC-1 rated value 1.6 W 5 000 1/h 1 500 1/h 1 500 1/h Control circuit/ Control type of voltage of the control supply voltage DC		
power loss [W] at AC-3 at 400 V for rated value of the operational current per conductor no-load switching frequency		
operational current per conductor no-load switching frequency • at AC • at DC operating frequency • at AC-1 maximum 1 000 1/h Control circuit/ Control type of voltage of the control supply voltage DC	-	
 at AC at DC operating frequency at AC-1 maximum 1 000 1/h Control circuit/ Control type of voltage of the control supply voltage DC 		
at DC operating frequency at AC-1 maximum 1 000 1/h Control circuit/ Control type of voltage of the control supply voltage DC	no-load switching frequency	
operating frequency • at AC-1 maximum 1 000 1/h Control circuit/ Control type of voltage of the control supply voltage DC	• at AC	5 000 1/h
• at AC-1 maximum 1 000 1/h Control circuit/ Control type of voltage of the control supply voltage DC	• at DC	1 500 1/h
Control circuit/ Control type of voltage of the control supply voltage DC	operating frequency	
type of voltage of the control supply voltage DC	at AC-1 maximum	1 000 1/h
type of voltage of the control supply voltage DC	Control circuit/ Control	
		DC
	control supply voltage at DC	

and a distribution	440.1/
rated value	110 V
operating range factor control supply voltage rated	
value of magnet coil at DC	0.0
• initial value	0.8
• full-scale value	1.1
closing power of magnet coil at DC	5.9 W
holding power of magnet coil at DC	5.9 W
closing delay	
• at DC	50 170 ms
opening delay	
• at DC	15 18 ms
arcing time	10 10 ms
Auxiliary circuit	
number of NC contacts for auxiliary contacts instantaneous contact	1
number of NO contacts for auxiliary contacts instantaneous contact	1
operational current at AC-12 maximum	10 A
operational current at AC-15	
 at 230 V rated value 	10 A
 at 400 V rated value 	3 A
 at 500 V rated value 	2 A
at 690 V rated value	1 A
operational current at DC-12	
• at 24 V rated value	10 A
• at 48 V rated value	6 A
 at 60 V rated value 	6 A
• at 110 V rated value	3 A
at 125 V rated value	2 A
at 220 V rated value	1 A
 at 600 V rated value 	0.15 A
operational current at DC-13	
at 24 V rated value	10 A
at 48 V rated value	2 A
at 60 V rated value	2 A
• at 110 V rated value	1 A
at 125 V rated value	0.9 A
at 220 V rated value	0.3 A
at 600 V rated value	0.1 A
contact reliability of auxiliary contacts	1 faulty switching per 100 million (17 V, 1 mA)
UL/CSA ratings	
yielded mechanical performance [hp]	
• for single-phase AC motor at 230 V rated value	3 hp
• for 3-phase AC motor at 460/480 V rated value	15 hp
contact rating of auxiliary contacts according to UL	A600 / Q600
Short-circuit protection	
design of the fuse link	
for short-circuit protection of the main circuit	
- with type of coordination 1 required	gG: 63 A (690 V, 100 kA)
with type of coordination is required - with type of assignment 2 required	gG: 35 A (690 V, 100 kA)
with type of assignment 2 required for short-circuit protection of the auxiliary switch	fuse gG: 10 A
required	1000 g J. 10 A
Installation/ mounting/ dimensions	
mounting position	+/-180° rotation possible on vertical mounting surface; can be tilted forward and backward by +/- 22.5° on vertical mounting surface
fastening method	screw and snap-on mounting onto 35 mm standard mounting rail according to DIN EN 50022
side-by-side mounting	Yes
height	85 mm
width	61 mm
depth	107 mm

General Product Approval		EMC
		FMC
ouch protection on the front according to IEC 60529	finger-safe, for vertical contact from the front	
0529	finger cofe for vertical contest from the front	
rotection class IP on the front according to IEC	IP20	
1 value for proof test interval or service life according to	20 y	
 positively driven operation according to IEC 60947- 5-1 	No	
mirror contact according to IEC 60947-4-1	Yes	
roduct function		
fety related data		
ection for main contacts	16 8	
at AWG cables for auxiliary contacts WG number as coded connectable conductor cross	2x (20 16), 2x (18 14)	
— finely stranded with core end processing	2x (0.5 1.5 mm²), 2x (0.75 2.5 mm²)	
— solid or stranded	2x (0.5 1.5 mm²), 2x (0.75 2.5 mm²)	
— solid	2x (0.5 1.5 mm²), 2x (0.75 2.5 mm²)	
• for auxiliary contacts	Ov. (0.5	
/pe of connectable conductor cross-sections		
at AWG cables for main contacts	2x (16 12), 2x (14 8)	
— finely stranded with core end processing	2x (1 2.5 mm²), 2x (2.5 6 mm²), 1x 10 mm²	
— solid or stranded	2x (1 2.5 mm²), 2x (2.5 10 mm²)	
— solid	2x (1 2.5 mm²), 2x (2.5 10 mm²)	
• for main contacts		
pe of connectable conductor cross-sections		
of magnet coil	Screw-type terminals	
at contactor for auxiliary contacts	Screw-type terminals	
for auxiliary and control circuit	screw-type terminals	
for main current circuit	screw-type terminals	
pe of electrical connection		
nnections/ Terminals		
— at the side	6 mm	
— downwards	0 mm	
— upwards	0 mm	
— backwards	0 mm	
— forwards	0 mm	
• for live parts	0 mm	
— downwards	0 mm	
— at the side	6 mm	
— upwards	0 mm	
— backwards	0 mm	
— forwards	0 mm	
for grounded parts		
— at the side	0 mm	
— downwards	0 mm	
— upwards	0 mm	
— backwards	0 mm	
— forwards	0 mm	



Confirmation









Functional Safety/Safety of Declaration of Conformity Test Certificates Marine / Ship Machinery





Type Test Certificates/Test Report

Special Test Certificate



Marine / Shipping

other











Confirmation

other

Dangerous Good



<u>Transport Information</u>

Further information

Information- and Downloadcenter (Catalogs, Brochures,...)

https://www.siemens.com/ic10

Industry Mall (Online ordering system)

https://mall.industry.siemens.com/mall/en/en/Catalog/product?mlfb=3RT2526-1BF40

Cax online generator

http://support.automation.siemens.com/WW/CAXorder/default.aspx?lang=en&mlfb=3RT2526-1BF40

Service&Support (Manuals, Certificates, Characteristics, FAQs,...)

https://support.industry.siemens.com/cs/ww/en/ps/3RT2526-1BF40

Image database (product images, 2D dimension drawings, 3D models, device circuit diagrams, EPLAN macros, ...)

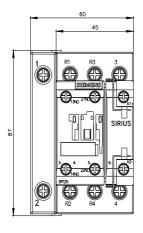
http://www.automation.siemens.com/bilddb/cax_de.aspx?mlfb=3RT2526-1BF40&lang=en

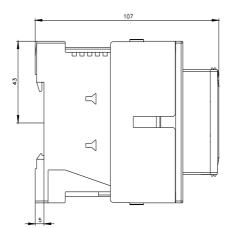
Characteristic: Tripping characteristics, I2t, Let-through current

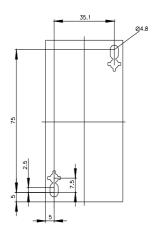
https://support.industry.siemens.com/cs/ww/en/ps/3RT2526-1BF40/char

Further characteristics (e.g. electrical endurance, switching frequency)

http://www.automation.siemens.com/bilddb/index.aspx?view=Search&mlfb=3RT2526-1BF40&objecttype=14&gridview=view1







last modified:

12/1/2021