SIEMENS

Data sheet

3RT2023-1AR60



power contactor, AC-3 9 A, 4 kW / 400 V 1 NO + 1 NC, 400 V AC, 50 Hz 240 V, 60 Hz, 3-pole Size S0, screw terminal

product brand name	SIRIUS
product designation	Power contactor
product type designation	3RT2
General technical data	
size of contactor	S0
product extension	
 function module for communication 	No
auxiliary switch	Yes
power loss [W] for rated value of the current	
 at AC in hot operating state 	0.6 W
 at AC in hot operating state per pole 	0.2 W
without load current share typical	7.9 W
insulation voltage	
 of main circuit with degree of pollution 3 rated value 	690 V
 of auxiliary circuit with degree of pollution 3 rated value 	690 V
surge voltage resistance	
 of main circuit rated value 	6 kV
 of auxiliary circuit rated value 	6 kV
maximum permissible voltage for safe isolation between coil and main contacts according to EN 60947-1	400 V
shock resistance at rectangular impulse	
• at AC	7,5g / 5 ms, 4,7g / 10 ms
shock resistance with sine pulse	
• at AC	11,8g / 5 ms, 7,4g / 10 ms
mechanical service life (switching cycles)	
 of contactor typical 	10 000 000
 of the contactor with added electronically optimized auxiliary switch block typical 	5 000 000
 of the contactor with added auxiliary switch block typical 	10 000 000
reference code according to IEC 81346-2	Q
Substance Prohibitance (Date)	10/01/2009
Ambient conditions	
installation altitude at height above sea level maximum	2 000 m
ambient temperature	
during operation	-25 +60 °C
during storage	-55 +80 °C
relative humidity minimum	10 %
relative humidity at 55 °C according to IEC 60068-2-30 maximum	95 %

Main circuit	
number of poles for main current circuit	3
number of NO contacts for main contacts	3
operating voltage	
at AC-3 rated value maximum	690 V
 at AC-3e rated value maximum 	690 V
operational current	
• at AC-1 at 400 V at ambient temperature 40 °C rated value	40 A
• at AC-1	
— up to 690 V at ambient temperature 40 °C rated value	40 A
— up to 690 V at ambient temperature 60 °C rated value	35 A
• at AC-3	
— at 400 V rated value	9 A
— at 500 V rated value	9 A
— at 690 V rated value	9 A
• at AC-3e	
— at 400 V rated value	9 A
— at 500 V rated value	9 A
— at 690 V rated value	9 A
 at AC-4 at 400 V rated value 	8.5 A
 at AC-5a up to 690 V rated value 	35.2 A
 at AC-5b up to 400 V rated value 	7.4 A
 at AC-6a — up to 230 V for current peak value n=20 rated 	11.4 A
- up to 200 V for current peak value n=20 rated - up to 400 V for current peak value n=20 rated	11.4 A
value — up to 500 V for current peak value n=20 rated	9.1 A
value — up to 690 V for current peak value n=20 rated	9 A
value	
 at AC-6a up to 230 V for current peak value n=30 rated value 	7.6 A
— up to 400 V for current peak value n=30 rated value	7.6 A
 — up to 500 V for current peak value n=30 rated value 	6.1 A
 up to 690 V for current peak value n=30 rated value 	6.1 A
minimum cross-section in main circuit at maximum AC-1 rated value	10 mm²
operational current for approx. 200000 operating cycles at AC-4	
 at 400 V rated value 	4.1 A
at 690 V rated value	3.3 A
operational current	
 at 1 current path at DC-1 	
— at 24 V rated value	35 A
— at 110 V rated value	4.5 A
— at 220 V rated value	1 A
— at 440 V rated value	0.4 A
— at 600 V rated value	0.25 A
 with 2 current paths in series at DC-1 	
— at 24 V rated value	35 A
— at 110 V rated value	35 A
— at 220 V rated value	5 A
— at 440 V rated value	1A
— at 600 V rated value	0.8 A
with 3 current paths in series at DC-1	
a man e canoni patrio in conco at Do-1	

— at 24 V rated value	35 A
— at 110 V rated value	35 A
— at 220 V rated value	35 A
— at 440 V rated value	2.9 A
— at 600 V rated value	1.4 A
 at 1 current path at DC-3 at DC-5 	
— at 24 V rated value	20 A
— at 110 V rated value	2.5 A
— at 220 V rated value	1 A
— at 440 V rated value	0.09 A
— at 600 V rated value	0.06 A
 with 2 current paths in series at DC-3 at DC-5 	
— at 24 V rated value	35 A
— at 110 V rated value	15 A
— at 220 V rated value	3 A
— at 440 V rated value	0.27 A
— at 600 V rated value	0.16 A
 with 3 current paths in series at DC-3 at DC-5 	
— at 24 V rated value	35 A
— at 110 V rated value	35 A
— at 220 V rated value	10 A
— at 440 V rated value	0.6 A
— at 600 V rated value	0.6 A
operating power	
at AC-2 at 400 V rated value	4 kW
● at AC-3	
— at 230 V rated value	2.2 kW
— at 400 V rated value	4 kW
— at 500 V rated value	4 kW
— at 690 V rated value	7.5 kW
• at AC-3e	
— at 230 V rated value	2.2 kW
— at 400 V rated value	4 kW
— at 500 V rated value	4 kW
— at 690 V rated value	7.5 kW
operating power for approx. 200000 operating cycles	
at AC-4	
• at 400 V rated value	2 kW
• at 690 V rated value	2.5 kW
operating apparent power at AC-6a	
• up to 230 V for current peak value n=20 rated value	4.5 kVA
• up to 400 V for current peak value n=20 rated value	7.8 kVA
• up to 500 V for current peak value n=20 rated value	7.8 kVA
• up to 690 V for current peak value n=20 rated value	10.7 kVA
operating apparent power at AC-6a	
• up to 230 V for current peak value n=30 rated value	3 kVA
• up to 400 V for current peak value n=30 rated value	5.2 kVA
• up to 500 V for current peak value n=30 rated value	5.2 kVA
• up to 690 V for current peak value n=30 rated value	7.2 kVA
short-time withstand current in cold operating state	
up to 40 °C	
 limited to 1 s switching at zero current maximum 	170 A; Use minimum cross-section acc. to AC-1 rated value
 limited to 5 s switching at zero current maximum 	170 A; Use minimum cross-section acc. to AC-1 rated value
 limited to 10 s switching at zero current maximum 	122 A; Use minimum cross-section acc. to AC-1 rated value
 limited to 30 s switching at zero current maximum 	78 A; Use minimum cross-section acc. to AC-1 rated value
 limited to 60 s switching at zero current maximum 	68 A; Use minimum cross-section acc. to AC-1 rated value
no-load switching frequency	
• at AC	5 000 1/h
operating frequency	
• at AC-1 maximum	1 000 1/h
• at AC-2 maximum	1 000 1/h

● at AC-3 maximum	1 000 1/h
 at AC-3 maximum at AC-3e maximum 	1 000 1/h 1 000 1/h
at AC-3e maximum at AC-4 maximum	300 1/h
• at AC-4 maximum Control circuit/ Control	
type of voltage of the control supply voltage	AC
control supply voltage at AC	
at 50 Hz rated value	400 V
at 50 Hz rated value	400 V 400 440 V
operating range factor control supply voltage rated	
value of magnet coil at AC	
● at 50 Hz	0.8 1.1
• at 60 Hz	0.85 1.1
apparent pick-up power of magnet coil at AC	
• at 50 Hz	68 VA
• at 60 Hz	67 VA
inductive power factor with closing power of the coil	
• at 50 Hz	0.72
• at 60 Hz	0.74
apparent holding power of magnet coil at AC	7.0.1/4
• at 50 Hz • at 60 Hz	7.9 VA 6.5 VA
• at 60 Hz inductive power factor with the holding power of the	
coil	
• at 50 Hz	0.25
• at 60 Hz	0.28
closing delay	
• at AC	8 40 ms
opening delay	
• at AC	4 16 ms
arcing time	10 10 ms
control version of the switch operating mechanism	Standard A1 - A2
Auxiliary circuit	
number of NC contacts for auxiliary contacts	1
	1
number of NC contacts for auxiliary contacts instantaneous contact number of NO contacts for auxiliary contacts	
number of NC contacts for auxiliary contacts instantaneous contact number of NO contacts for auxiliary contacts instantaneous contact operational current at AC-12 maximum	1
number of NC contacts for auxiliary contacts instantaneous contact number of NO contacts for auxiliary contacts instantaneous contact	1
number of NC contacts for auxiliary contacts instantaneous contact number of NO contacts for auxiliary contacts instantaneous contact operational current at AC-12 maximum operational current at AC-15	1 10 A
number of NC contacts for auxiliary contacts instantaneous contact number of NO contacts for auxiliary contacts instantaneous contact operational current at AC-12 maximum operational current at AC-15 • at 230 V rated value	1 10 A 10 A
number of NC contacts for auxiliary contacts instantaneous contact number of NO contacts for auxiliary contacts instantaneous contact operational current at AC-12 maximum operational current at AC-15 • at 230 V rated value • at 400 V rated value	1 10 A 10 A 3 A
number of NC contacts for auxiliary contacts instantaneous contact number of NO contacts for auxiliary contacts instantaneous contact operational current at AC-12 maximum operational current at AC-15 • at 230 V rated value • at 400 V rated value • at 500 V rated value	1 10 A 10 A 3 A 2 A
number of NC contacts for auxiliary contacts instantaneous contact number of NO contacts for auxiliary contacts instantaneous contact operational current at AC-12 maximum operational current at AC-15 • at 230 V rated value • at 400 V rated value • at 500 V rated value • at 690 V rated value	1 10 A 10 A 3 A 2 A
number of NC contacts for auxiliary contacts instantaneous contact number of NO contacts for auxiliary contacts instantaneous contact operational current at AC-12 maximum operational current at AC-15 • at 230 V rated value • at 400 V rated value • at 500 V rated value • at 690 V rated value • at 690 V rated value	1 10 A 10 A 3 A 2 A 1 A
number of NC contacts for auxiliary contacts instantaneous contact number of NO contacts for auxiliary contacts instantaneous contact operational current at AC-12 maximum operational current at AC-15 • at 230 V rated value • at 400 V rated value • at 500 V rated value • at 690 V rated value • at 690 V rated value • at 24 V rated value	1 10 A 10 A 3 A 2 A 1 A 10 A 6 A 6 A
number of NC contacts for auxiliary contacts instantaneous contact number of NO contacts for auxiliary contacts instantaneous contact operational current at AC-12 maximum operational current at AC-15 • at 230 V rated value • at 400 V rated value • at 500 V rated value • at 690 V rated value • at 690 V rated value • at 24 V rated value • at 48 V rated value	1 10 A 10 A 3 A 2 A 1 A 10 A 6 A 6 A 3 A
number of NC contacts for auxiliary contacts instantaneous contact number of NO contacts for auxiliary contacts instantaneous contact operational current at AC-12 maximum operational current at AC-15 • at 230 V rated value • at 400 V rated value • at 500 V rated value • at 690 V rated value • at 690 V rated value • at 24 V rated value • at 48 V rated value • at 60 V rated value	1 10 A 10 A 3 A 2 A 1 A 10 A 6 A 6 A 6 A 3 A 2 A
number of NC contacts for auxiliary contacts instantaneous contact number of NO contacts for auxiliary contacts instantaneous contact operational current at AC-12 maximum operational current at AC-15 • at 230 V rated value • at 400 V rated value • at 500 V rated value • at 690 V rated value • at 690 V rated value • at 24 V rated value • at 48 V rated value • at 60 V rated value • at 110 V rated value • at 125 V rated value • at 220 V rated value	1 10 A 10 A 3 A 2 A 1 A 10 A 6 A 6 A 3 A 2 A 1 A
number of NC contacts for auxiliary contacts instantaneous contact number of NO contacts for auxiliary contacts instantaneous contact operational current at AC-12 maximum operational current at AC-15 • at 230 V rated value • at 400 V rated value • at 500 V rated value • at 690 V rated value • at 690 V rated value • at 24 V rated value • at 48 V rated value • at 48 V rated value • at 410 V rated value • at 110 V rated value • at 125 V rated value • at 220 V rated value • at 600 V rated value	1 10 A 10 A 3 A 2 A 1 A 10 A 6 A 6 A 6 A 3 A 2 A
number of NC contacts for auxiliary contacts instantaneous contact number of NO contacts for auxiliary contacts instantaneous contact operational current at AC-12 maximum operational current at AC-15 • at 230 V rated value • at 400 V rated value • at 500 V rated value • at 690 V rated value • at 690 V rated value • at 24 V rated value • at 48 V rated value • at 48 V rated value • at 40 V rated value • at 60 V rated value • at 110 V rated value • at 125 V rated value • at 600 V rated value • at 600 V rated value	1 10 A 10 A 3 A 2 A 1 A 10 A 6 A 6 A 3 A 2 A 1 A 10 A
number of NC contacts for auxiliary contacts instantaneous contact number of NO contacts for auxiliary contacts instantaneous contact operational current at AC-12 maximum operational current at AC-15 • at 230 V rated value • at 400 V rated value • at 500 V rated value • at 690 V rated value • at 690 V rated value • at 24 V rated value • at 24 V rated value • at 48 V rated value • at 48 V rated value • at 110 V rated value • at 110 V rated value • at 125 V rated value • at 220 V rated value	1 10 A 10 A 3 A 2 A 1 A 10 A 6 A 6 A 6 A 3 A 2 A 1 A 10 A
number of NC contacts for auxiliary contacts instantaneous contact number of NO contacts for auxiliary contacts instantaneous contact operational current at AC-12 maximum operational current at AC-15 • at 230 V rated value • at 400 V rated value • at 500 V rated value • at 690 V rated value • at 690 V rated value • at 24 V rated value • at 48 V rated value • at 48 V rated value • at 60 V rated value • at 110 V rated value • at 125 V rated value • at 220 V rated value • at 220 V rated value • at 24 V rated value • at 220 V rated value • at 24 V rated value • at 48 V rated value	1 10 A 10 A 3 A 2 A 1 A 10 A 6 A 6 A 3 A 2 A 1 A 10 A 6 A 1 A 10 A 1
number of NC contacts for auxiliary contacts instantaneous contact number of NO contacts for auxiliary contacts instantaneous contact operational current at AC-12 maximum operational current at AC-15 • at 230 V rated value • at 400 V rated value • at 500 V rated value • at 690 V rated value • at 690 V rated value • at 24 V rated value • at 48 V rated value • at 110 V rated value • at 125 V rated value • at 220 V rated value • at 600 V rated value • at 48 V rated value	1 10 A 10 A 3 A 2 A 1 A 10 A 6 A 6 A 3 A 2 A 1 A 10 A 6 A 1 A 10 A 2 A 1 A 10 A 2 A 1 A 2 A 2 A 2 A 2 A 2 A 2 A 2 A 2 A 2
number of NC contacts for auxiliary contacts instantaneous contact number of NO contacts for auxiliary contacts instantaneous contact operational current at AC-12 maximum operational current at AC-15 • at 230 V rated value • at 400 V rated value • at 500 V rated value • at 690 V rated value • at 690 V rated value • at 24 V rated value • at 48 V rated value • at 48 V rated value • at 110 V rated value • at 125 V rated value • at 220 V rated value • at 220 V rated value • at 220 V rated value • at 600 V rated value • at 600 V rated value • at 600 V rated value • at 2110 V rated value • at 220 V rated value • at 24 V rated value • at 25 V rated value • at 200 V rated value	1 10 A 10 A 3 A 2 A 1 A 10 A 6 A 6 A 6 A 3 A 2 A 1 A 10 A 10 A 2 A 1 A 10
number of NC contacts for auxiliary contacts instantaneous contact number of NO contacts for auxiliary contacts instantaneous contact operational current at AC-12 maximum operational current at AC-15 • at 230 V rated value • at 400 V rated value • at 500 V rated value • at 690 V rated value • at 690 V rated value • at 48 V rated value • at 48 V rated value • at 48 V rated value • at 60 V rated value • at 110 V rated value • at 220 V rated value • at 220 V rated value • at 600 V rated value • at 10 V rated value • at 220 V rated value	1 10 A 10 A 3 A 2 A 1 A 10 A 6 A 6 A 6 A 3 A 2 A 1 A 10 A
number of NC contacts for auxiliary contacts instantaneous contact number of NO contacts for auxiliary contacts instantaneous contact operational current at AC-12 maximum operational current at AC-15 • at 230 V rated value • at 400 V rated value • at 500 V rated value • at 690 V rated value • at 690 V rated value • at 24 V rated value • at 24 V rated value • at 48 V rated value • at 48 V rated value • at 110 V rated value • at 110 V rated value • at 220 V rated value • at 220 V rated value • at 600 V rated value • at 600 V rated value • at 600 V rated value • at 10 V rated value • at 220 V rated value	1 10 A 10 A 3 A 2 A 1 A 10 A 6 A 6 A 6 A 3 A 2 A 1 A 10 A 10 A 10 A 6 A 1 A 10
number of NC contacts for auxiliary contacts instantaneous contact number of NO contacts for auxiliary contacts instantaneous contact operational current at AC-12 maximum operational current at AC-15 • at 230 V rated value • at 400 V rated value • at 500 V rated value • at 690 V rated value • at 690 V rated value • at 600 V rated value • at 48 V rated value • at 48 V rated value • at 48 V rated value • at 110 V rated value • at 125 V rated value • at 220 V rated value • at 24 V rated value • at 220 V rated value • at 600 V rated value • at 220 V rated value • at 600 V rated value • at 110 V rated value • at 125 V rated value • at 600 V rated value • at 600 V rated value • at 600 V rated value • at 125 V rated value	1 10 A 10 A 3 A 2 A 1 A 10 A 6 A 6 A 6 A 3 A 2 A 1 A 10 A 10 A 6 A 10 A 2 A 1 A 10
number of NC contacts for auxiliary contacts instantaneous contact number of NO contacts for auxiliary contacts instantaneous contact operational current at AC-12 maximum operational current at AC-15 • at 230 V rated value • at 400 V rated value • at 500 V rated value • at 690 V rated value • at 690 V rated value • at 690 V rated value • at 24 V rated value • at 48 V rated value • at 48 V rated value • at 110 V rated value • at 110 V rated value • at 220 V rated value • at 220 V rated value • at 600 V rated value • at 600 V rated value • at 220 V rated value • at 220 V rated value • at 220 V rated value • at 24 V rated value • at 25 V rated value • at 25 V rated value • at 20 V rated value • at 600 V rated value • at 125 V rated value • at 125 V rated value • at 125 V rated value • at 600 V rated value • at 125 V rated value • at 220 V rated value • at 220 V rated value	1 10 A 10 A 3 A 2 A 1 A 10 A 6 A 6 A 6 A 3 A 2 A 1 A 10 A 10 A 10 A 6 A 1 A 10
number of NC contacts for auxiliary contacts instantaneous contact number of NO contacts for auxiliary contacts instantaneous contact operational current at AC-12 maximum operational current at AC-15 • at 230 V rated value • at 400 V rated value • at 500 V rated value • at 690 V rated value • at 690 V rated value • at 600 V rated value • at 48 V rated value • at 48 V rated value • at 48 V rated value • at 110 V rated value • at 125 V rated value • at 220 V rated value • at 24 V rated value • at 220 V rated value • at 600 V rated value • at 220 V rated value • at 600 V rated value • at 110 V rated value • at 125 V rated value • at 600 V rated value • at 600 V rated value • at 600 V rated value • at 125 V rated value	1 10 A 10 A 3 A 2 A 1 A 10 A 6 A 6 A 6 A 6 A 10 A 10 A 6 A 10 A 6 A 6 A 10 A 2 A 1 A 0.15 A 10 A 2 A 1 A 0.15 A

 at 480 V rated value 	7.6 A
at 600 V rated value	9 A
yielded mechanical performance [hp]	
 for single-phase AC motor 	
— at 110/120 V rated value	1 hp
— at 230 V rated value	1 hp
 for 3-phase AC motor 	
— at 200/208 V rated value	2 hp
— at 220/230 V rated value	3 hp
— at 460/480 V rated value	5 hp
— at 575/600 V rated value	7.5 hp
contact rating of auxiliary contacts according to UL	A600 / P600
Short-circuit protection	
design of the fuse link	
 for short-circuit protection of the main circuit 	
— with type of coordination 1 required	gG: 63A (690V,100kA), aM: 32A (690V,100kA), BS88: 63A (415V,80kA)
— with type of assignment 2 required	gG: 25A (690V,100kA), aM: 20A (690V,100kA), BS88: 25A (415V,80kA)
 for short-circuit protection of the auxiliary switch 	gG: 10 A (500 V, 1 kA)
required	
Installation/ mounting/ dimensions	
mounting position	+/-180° rotation possible on vertical mounting surface; can be tilted
	forward and backward by +/- 22.5° on vertical mounting surface
fastening method	screw and snap-on mounting onto 35 mm standard mounting rail
a side by side as writes	according to DIN EN 60715
side-by-side mounting	Yes
height	85 mm
width	45 mm
depth	97 mm
required spacing	
 with side-by-side mounting 	
— forwards	10 mm
— upwards	10 mm
— downwards	10 mm
— at the side	0 mm
 for grounded parts 	
— forwards	10 mm
— upwards	10 mm
— at the side	6 mm
— downwards	10 mm
 for live parts 	
— forwards	10 mm
— upwards	10 mm
— downwards	10 mm
— at the side	6 mm
Connections/ Terminals	
type of electrical connection	
for main current circuit	screw.type terminals
	screw-type terminals
for auxiliary and control circuit	screw-type terminals
at contactor for auxiliary contacts	Screw-type terminals
of magnet coil	Screw-type terminals
type of connectable conductor cross-sections	
for main contacts	0 + (4 - 0.5 - 2) + (0.5 - 40 - 2)
— solid	2x (1 2.5 mm ²), 2x (2.5 10 mm ²)
— solid or stranded	2x (1 2.5 mm ²), 2x (2.5 10 mm ²)
 finely stranded with core end processing 	2x (1 2.5 mm ²), 2x (2.5 6 mm ²), 1x 10 mm ²
at AWG cables for main contacts	2x (16 12), 2x (14 8)
connectable conductor cross-section for main	
contacts	4 40
• solid	1 10 mm ²
• stranded	1 10 mm ²
 finely stranded with core end processing 	1 10 mm²

	or cross-section for	auxiliary				
 solid or stranded 			0.5 2.5 m	im²		
	th core end processir	na	0.5 2.5 m			
type of connectable co						
 for auxiliary conta 						
— solid or stran			2x (0.5 1.5 mm²), 2x (0.75 2.5 mm²)			
- finely stranded with core end processing				75 2.5 mm²)		
	at AWG cables for auxiliary contacts		2x (20 16), 2x (18 14)			
AWG number as code	d connectable cond	uctor cross				
 for main contacts 			16 8			
 for auxiliary conta 	 for auxiliary contacts 		20 14			
Safety related data						
product function						
	cording to IEC 60947-	-4-1	Yes			
B10 value with high den			450 000			
proportion of dangero						
	rate according to SN	31920	40 %			
	rate according to SN		73 %			
failure rate [FIT] with lov	-		100 FIT			
31920 T1 value for proof test in			20 y			
IEC 61508 protection class IP on			IP20			
60529	5					
touch protection on th	e front according to	IEC 60529	finger-safe,	for vertical cor	ntact from the front	
suitability for use						
 safety-related swi 	tching on		Yes			
			103			
 safety-related switched 	tching OFF		Yes			
	tching OFF				_	
Certificates/ approvals	-	_		_	_	
	-	_				
Certificates/ approvals	-	Confirmatic	Yes	0	KC	
Certificates/ approvals	-	Confirmatio	Yes	መ	KC	60
Certificates/ approvals	-	Confirmatio	Yes	(h)	KC	EAC
Certificates/ approvals	-	Confirmatic	Yes	(U) u	<u>KC</u>	EAC
Certificates/ approvals	-	Confirmatic	Yes	(U) u	KC	EAC
Certificates/ approvals	-	Confirmatic	Yes	U L	KC	EAC
Certificates/ approvals General Product Appr	roval		Yes	(U) u		EAC
Certificates/ approvals General Product Appr		<u>Confirmation</u>	Yes	UL	KC Test Certificates	EAC
Certificates/ approvals General Product Appr	roval	Declaration of	Yes	UL.		EAC
Certificates/ approvals General Product Appr	roval	Declaration of	Yes		Test Certificates	EAC Type Test Certific-
Certificates/ approvals General Product Appr	roval	Declaration of	Yes	₩ 	Test Certificates	ERF Type Test Certific- ates/Test Report
Certificates/ approvals General Product Appr	roval	Declaration of	Yes	CE	Test Certificates	
Certificates/ approvals General Product Appr	roval		Yes	UL UL	Test Certificates	
Certificates/ approvals General Product Appr	roval	Declaration of	Yes	CE	Test Certificates	
Certificates/ approvals General Product Appr	roval	Declaration of	Yes	CE	Test Certificates	
Certificates/ approvals General Product Appr	roval	Declaration of	Yes	CE	Test Certificates	
Certificates/ approvals General Product Appr EMC EMC	roval	Declaration of	Yes	CE	Test Certificates	
Certificates/ approvals General Product Appr EMC EMC	roval	Declaration of	Yes	CE	Test Certificates	
Certificates/ approvals General Product Appr EMC EMC	roval	Declaration of	Yes	CE	Test Certificates	
Certificates/ approvals General Product Appr CSA EMC EMC Marine / Shipping	roval	Declaration of UK	Yes	C C EG-Konf.	Test Certificates Special Test Certificates ate	
Certificates/ approvals General Product Appr EMC EMC	roval	Declaration of	Yes	CE	Test Certificates	
Certificates/ approvals General Product Appr CSA EMC EMC Marine / Shipping	roval	Declaration of UK	Yes	C C EG-Konf.	Test Certificates Special Test Certificates ate	
Certificates/ approvals General Product Appr CSA EMC EMC Marine / Shipping	roval	Declaration of UK	Yes	C C EG-Konf.	Test Certificates Special Test Certificates ate	
Certificates/ approvals General Product Appr CSA EMC EMC Marine / Shipping	roval	Declaration of UK	Yes	C C EG-Konf.	Test Certificates Special Test Certificates ate	



Further information

Information- and Downloadcenter (Catalogs, Brochures,...)

https://www.siemens.com/ic10

Industry Mall (Online ordering system)

https://mall.industry.siemens.com/mall/en/en/Catalog/product?mlfb=3RT2023-1AR60

Cax online generator

http://support.automation.siemens.com/WW/CAXorder/default.aspx?lang=en&mlfb=3RT2023-1AR60

Service&Support (Manuals, Certificates, Characteristics, FAQs,...)

https://support.industry.siemens.com/cs/ww/en/ps/3RT2023-1AR60

Image database (product images, 2D dimension drawings, 3D models, device circuit diagrams, EPLAN macros, ...)

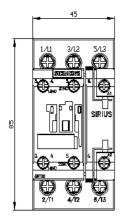
http://www.automation.siemens.com/bilddb/cax_de.aspx?mlfb=3RT2023-1AR60&lang=en

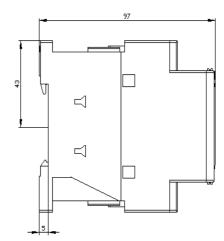
Characteristic: Tripping characteristics, I²t, Let-through current

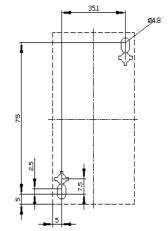
https://support.industry.siemens.com/cs/ww/en/ps/3RT2023-1AR60/char

Further characteristics (e.g. electrical endurance, switching frequency)

http://www.automation.siemens.com/bilddb/index.aspx?view=Search&mlfb=3RT2023-1AR60&objecttype=14&gridview=view1







last modified: