

12mm x 7.5mm Family Datasheet Rev 1.1 - 01/04/21

CoreLED P/N 11001 (Spot)

- 4H x 4V Square
- Compatible with following LED products
 - o Osram Oslon 1010
 - o Nichia E17
 - o Samsung 101B
 - Other LED packages may be compatible (Contact CoreLed Engineering for requests)



The SMR product family is a series of vacuum metallized high temperature polymer mini-reflectors that attach directly to PCB using standard reflow. These components achieve high light collection efficiency, a variety of engineered beam patterns, and are supplied for high volume pick and place electronics assembly.

Key Features:

- o Optical reflector reflow mounted at the same time as LED assembly
- Supplied in tape and reel
- o Increased control of light output
- \circ Precision alignment (within ± 0.1 mm)
- o Family of optical beam patterns that will work using IR reflow
- o Reflow solder lead frame integrated into reflector assembly
- o Standard pick and place equipment
- o Manufactured without the need for additional components to attach the optics



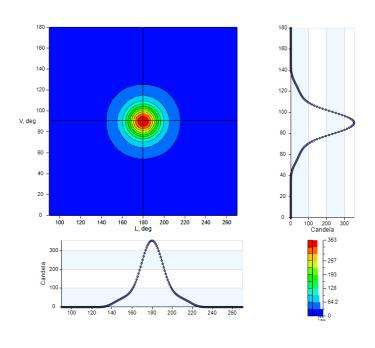


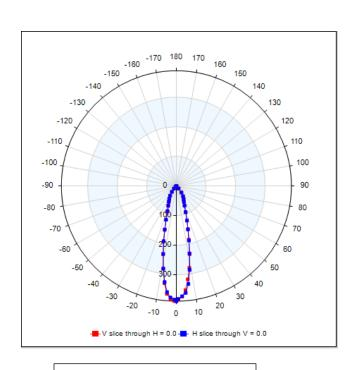
12mm x 7.5mm Family Datasheet Rev 1.1 - 01/04/21

Emitted Pattern Profile

Nichia E17 (Simulated)

| IES NEMA Type | 4H x 4V | | | |
|------------------------------|------------|--|--|--|
| Maximum Candela | 389 | | | |
| Maximum Candela Angle | -1.0H 0.0V | | | |
| Horizontal Beam Angle (50%) | 25.6 | | | |
| Vertical Beam Angle (50%) | 25.4 | | | |
| Horizontal Field Angle (10%) | 67.1 | | | |
| Vertical Field Angle (10%) | 66.7 | | | |
| Total Rated Lamp Lumens | 150 | | | |
| Total Efficiency | 84.95% | | | |
| | | | | |





FLOOD/CANDELA VERSUS ANGLE

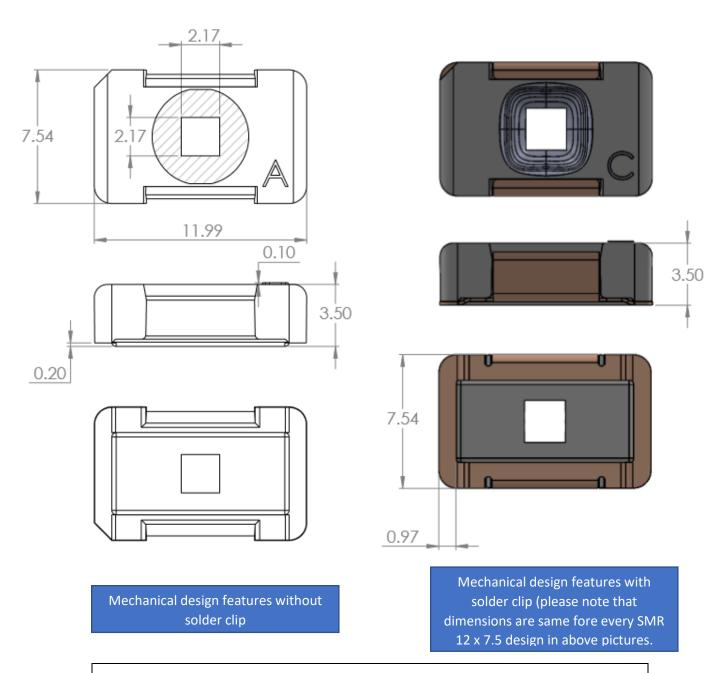
25 DEGREE FWHM

IES files and Raytrace models are available upon request from CoreLed Engineering.



12mm x 7.5mm Family Datasheet Rev 1.1 - 01/04/21

Mechanical Profile

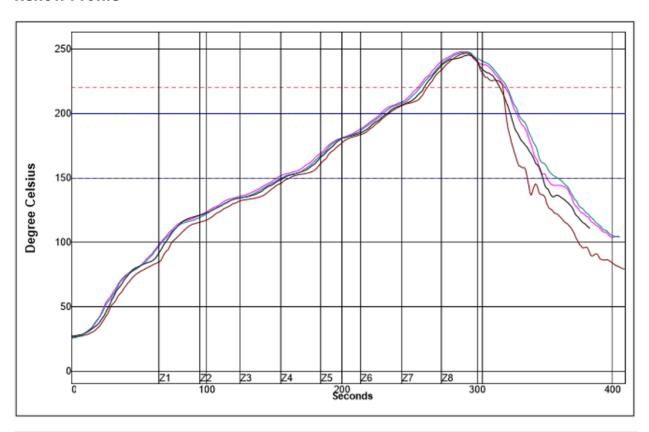


CAD files available upon request from CoreLed Engineering



 $12\text{mm} \times 7.5\text{mm}$ Family Datasheet Rev 1.1 - 01/04/21

Reflow Profile



| Setpoints (Degree Celsius) | | | | | | | | | |
|----------------------------|-----|-----------|-----|-----|-----|-----|-----|-----|--|
| Zone | 1 | 2 | 3 | 4 | 5 | 6 | 7 | 8 | |
| Тор | 125 | 148 | 152 | 173 | 210 | 235 | 268 | 257 | |
| Bottom | 125 | 148 | 152 | 173 | 210 | 235 | 268 | 257 | |
| Conveyor Speed | 50 | .0 cm/min | | | | | | | |

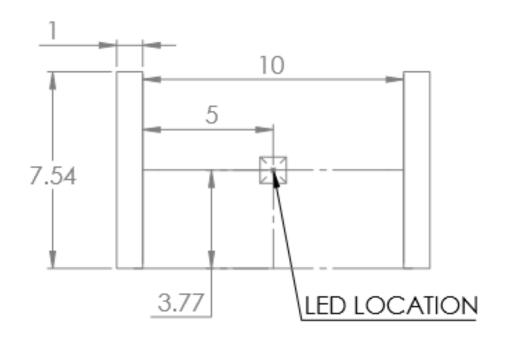
Example Reflow profile used for testing of SMR units by CoreLed

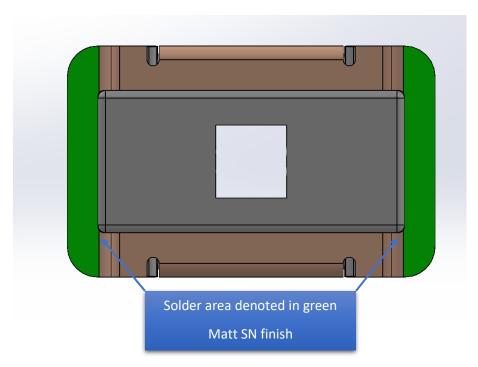


12mm x 7.5mm Family Datasheet Rev 1.1 - 01/04/21

Solder Pad drawing

Dimensions are in mm

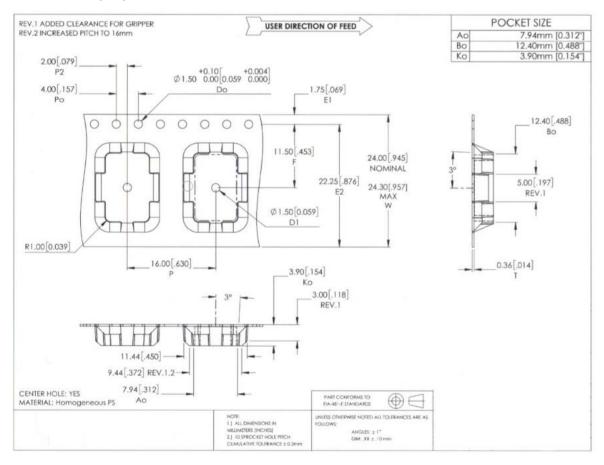






12mm x 7.5mm Family Datasheet Rev 1.1 - 01/04/21

Packaging



Packaging information for tape and reel delivery.



