

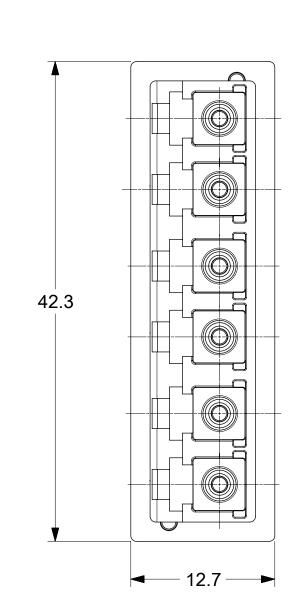
10

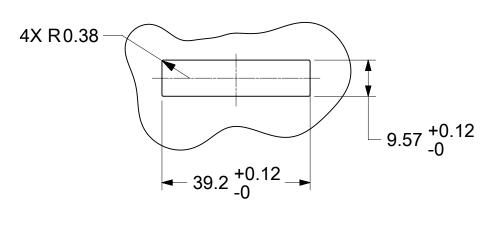
9

8

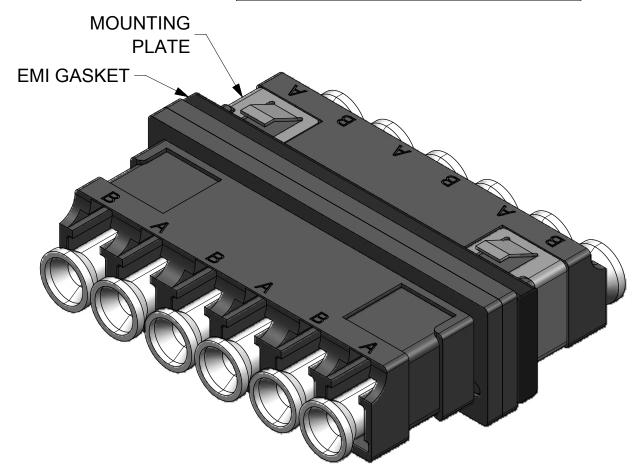
11

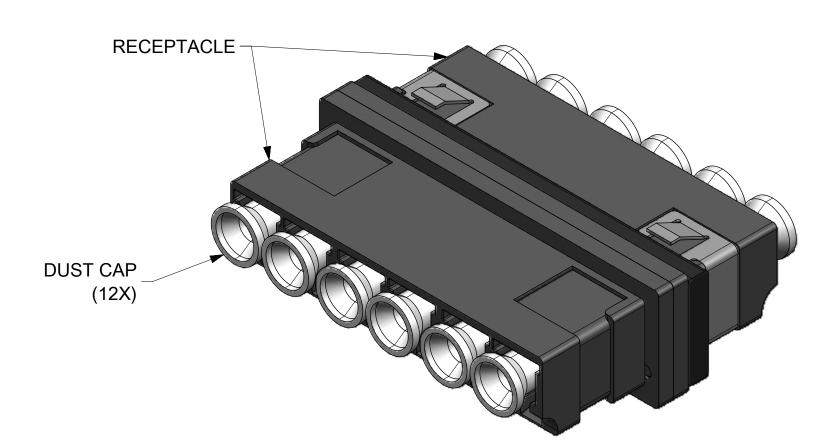
12

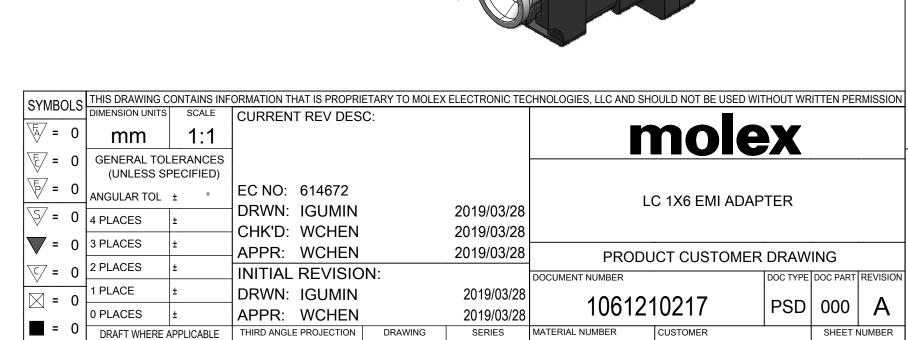


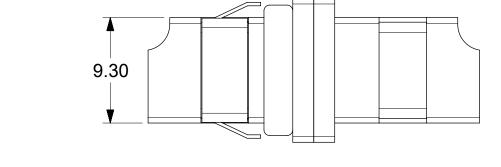


## RECOMMENDED MOUNTING PATTERN









## NOTES:

- 1. ALL DIMENSIONS ARE FOR REFERENCE ONLY.
- 2. DUST CAPS ARE SHOWN IN ISOMETRIC VIEWS ONLY.
- 3. MATERIALS: RECEPTACLES - ELECTRICALLY CONDUCTIVE RESIN, BLACK EMI GASKET - FABRIC-OVER FOAM SPLIT SLEEVES - CERAMIC **MOUNTING PLATE - SS DUST CAPS - NYLON**
- 4. RECOMMENDED PANEL THICKNESS 1.6 mm.

DOCUMENT STATUS | P1 | RELEASE DATE | 2019/03/28 23:35:23

10

5

WITHIN DIMENSIONS

MUST REMAIN

C-SIZE

1 OF 1

CUSTOMER

106121 1061210217