SIEMENS

Data sheet

3RT2026-4AR60



power contactor, AC-3 25 A, 11 kW / 400 V 1 NO + 1 NC, 400 V AC, 50 Hz, 400-440 V, 60 Hz, 3-pole, Size S0, ring cable lug connection

175	
product brand name	SIRIUS
product designation	Power contactor
product type designation	3RT2
General technical data	
size of contactor	SO
product extension	
 function module for communication 	No
auxiliary switch	Yes
power loss [W] for rated value of the current	
 at AC in hot operating state 	5.7 W
 at AC in hot operating state per pole 	1.9 W
 without load current share typical 	10.5 W
insulation voltage	
 of main circuit with degree of pollution 3 rated value 	690 V
 of auxiliary circuit with degree of pollution 3 rated value 	690 V
surge voltage resistance	
 of main circuit rated value 	6 kV
 of auxiliary circuit rated value 	6 kV
maximum permissible voltage for safe isolation between coil and main contacts according to EN 60947-1	400 V
shock resistance at rectangular impulse	
• at AC	8,3g / 5 ms, 5,3g / 10 ms
shock resistance with sine pulse	
• at AC	13,5g / 5 ms, 8,3g / 10 ms
mechanical service life (switching cycles)	
 of contactor typical 	10 000 000
 of the contactor with added electronically optimized auxiliary switch block typical 	5 000 000
 of the contactor with added auxiliary switch block typical 	10 000 000
reference code according to IEC 81346-2	Q
Substance Prohibitance (Date)	10/01/2009
Ambient conditions	
installation altitude at height above sea level maximum	2 000 m
ambient temperature	
 during operation 	-25 +60 °C
during storage	-55 +80 °C
relative humidity minimum	10 %
relative humidity at 55 °C according to IEC 60068-2-30 maximum	95 %

Main circuit	
number of poles for main current circuit	3
number of NO contacts for main contacts	3
operating voltage	
 at AC-3 rated value maximum 	690 V
 at AC-3e rated value maximum 	690 V
operational current	
 at AC-1 at 400 V at ambient temperature 40 °C rated value 	40 A
• at AC-1	
 — up to 690 V at ambient temperature 40 °C rated value 	40 A
— up to 690 V at ambient temperature 60 °C rated value	35 A
• at AC-3	
— at 400 V rated value	25 A
— at 500 V rated value	18 A
— at 690 V rated value	13 A
• at AC-3e	
— at 400 V rated value	25 A
— at 500 V rated value	18 A
— at 690 V rated value	13 A
• at AC-4 at 400 V rated value	15.5 A
 at AC-5a up to 690 V rated value 	35.2 A
• at AC-5b up to 400 V rated value	20.7 A
• at AC-6a	
 up to 230 V for current peak value n=20 rated value 	20.2 A
 up to 400 V for current peak value n=20 rated value 	20.2 A
 — up to 500 V for current peak value n=20 rated value 	20.2 A
 up to 690 V for current peak value n=20 rated value 	12.9 A
 at AC-6a up to 230 V for current peak value n=30 rated value 	13.5 A
— up to 400 V for current peak value n=30 rated value	13.5 A
 — up to 500 V for current peak value n=30 rated value 	13.5 A
up to 690 V for current peak value n=30 rated value	13 A
minimum cross-section in main circuit at maximum AC-1 rated value operational current for approx. 200000 operating	10 mm ²
cycles at AC-4	
at 400 V rated value	9 A
• at 690 V rated value	9 A
operational current	
• at 1 current path at DC-1	
— at 24 V rated value	35 A
— at 110 V rated value	4.5 A
— at 220 V rated value	1A
— at 440 V rated value	0.4 A
— at 600 V rated value	0.25 A
 with 2 current paths in series at DC-1 	
- at 24 V rated value	35 A
— at 110 V rated value	35 A 35 A
— at 220 V rated value	5 A
— at 440 V rated value	1A
— at 600 V rated value	0.8 A
 with 3 current paths in series at DC-1 	

- at 24 V rated value 35 Å - at 22 V rated value 35 Å - at 22 V rated value 35 Å - at 24 V rated value 29 Å - at 24 V rated value 29 Å - at 24 V rated value 29 Å - at 24 V rated value 20 Å - at 24 V rated value 20 Å - at 24 V rated value 20 Å - at 24 V rated value 0.00 Å - at 24 V rated value 0.00 Å - at 240 V rated value 0.16 Å - at 240 V rated value 0.16 Å - at 240 V rated value 0.16 Å - at 240 V rated value 0.6 Å - at 230 V rated value 0.6 Å - at 230 V rated value 0.6 Å - at 230 V rated value 1.1 kW - at 230 V rated value 5.5 kW - at 230 V rated value 1.1 kW						
 af 20 Y rady value af 85 Å af 800 Y rady value <li< td=""><td>— at 24 V rated value</td><td>35 A</td></li<>	— at 24 V rated value	35 A				
- all 440 Yradd value29.A- all 420 Yradd value14.A- all 24V radd value20.A- all 14V radd value20.A- all 24V radd value20.A- all 24V radd value0.09 A- all 250 Yradd value0.09 A- all 24V radd value0.09 A- all 250 Yradd value0.09 A- all 24V radd value0.09 A- all 24V radd value0.09 A- all 24V radd value0.5A- all 24V radd value0.6A- all 24V radd value0.6A- all 24V radd value0.6A- all 230 Vradd value0.6A- all 230 Vradd value11KW- all 230 Vradd value11KW <td< td=""><td></td><td colspan="5"></td></td<>						
• at 1 current path at DC-3 at DC-5- at 24 V rade Value25 A- at 25 V rade Value25 A- at 20 V rade Value0.99 A- at 20 V rade Value0.99 A- at 20 V rade Value0.99 A- at 24 V rade Value35 A- at 25 V rade Value35 A- at 26 V rade Value0.16 A- at 27 V rade Value0.16 A- at 26 V rade Value0.16 A- at 27 V rade Value35 A- at 26 V rade Value0.16 A- at 27 V rade Value0.6 A- at 27 V rade Value0.6 A- at 27 V rade Value10 A- at 27 V rade Value10 A- at 28 V rate Value10 A- at 29 V rate Value10 A- at 20 V rated Value10 A- at 20 V rated Value16 A- at 20 V rated Value11 KW- at 20 V rated Value12 KVA- at 20 V rated Value13 KVA- at 20 V rated Value13 KVA- at 20 V rated Value13 KVA- at 20 V rated Value14 KVA- at 20 V rated Value12 KVA- at 20 V rated Value13 KVA- at 20 V rated Value13 KVA- at 20 V rated Value <td>— at 440 V rated value</td> <td></td>	— at 440 V rated value					
- at 20 V rated value20 A- at 100 V rated value2.5 A- at 420 V rated value0.09 A- at 440 V rated value0.09 A- at 420 V rated value0.06 A- at 420 V rated value35 A- at 24 V rated value35 A- at 240 V rated value36 A- at 250 V rated value0.6 A- at 250 V rated value0.6 A- at 260 V rated value0.6 A- at 270 V rated value10 A- at 280 V rated value11 kW- at 200 V rated value55 kW- at 200 V rated value11 kW- at 200 V rated value11 kW- at 200 V rated value12 kW- at 200 V rated value13 kVA- at 200 V rated value n=20 rated value14 kW- at 690 V rated value n=20 rated value15 kVA- at 690 V rated value n=20 rated value15 kVA- at 690 V fracternet paek value n=20 rated		1.4 A				
-25 Å-at 200 V rated value0.00 Å-at 440 V rated value0.00 Å-at 600 V rated value0.00 Å-at 600 V rated value0.00 Å-at 600 V rated value35 Å-at 200 V rated value0.16 Å-at 700 V rated value0.16 Å-at 600 V rated value0.16 Å-at 600 V rated value0.16 Å-at 400 V rated value0.16 Å-at 400 V rated value0.6 Å-at 400 V rated value0.6 Å-at 20 V rated value0.6 Å-at 20 V rated value0.6 Å-at 20 V rated value10 Å-at 20 V rated value11 KW-at 60 V rated value55 KW-at 60 V rated value11 KW-at 60 V rated value11 KW-at 60 V rated value55 KW-at 60 V rated value55 KW-at 60 V rated val	 at 1 current path at DC-3 at DC-5 					
- at 200 Y rated value1 A- at 440 V rated value0.06 A- at 600 V rated value0.06 A- at 24 V rated value0.06 A- at 24 V rated value0.6 A- at 24 V rated value15 A- at 24 V rated value0.27 A- at 600 V rated value0.27 A- at 600 V rated value0.16 A- at 24 V rated value35 A- at 24 V rated value0.16 A- at 24 V rated value0.6 A- at 20 V rated value0.6 A- at 24 V rated value0.6 A- at 24 V rated value10 A- at 24 V rated value10 A- at 250 V rated value10 A- at 250 V rated value10 A- at 250 V rated value11 KW- at 650 V rated value15 KW- at 650 V rated value16 KWA- at 650 V rated value16 KWA<	— at 24 V rated value					
	— at 110 V rated value	2.5 A				
	— at 220 V rated value	1 A				
• with 2 current paths in series at DC-3 at DC-535 A- at 24 V rated value35 A- at 220 V rated value37 A- at 220 V rated value37 A- at 240 V rated value35 A- at 240 V rated value36 A- at 240 V rated value36 A- at 220 V rated value10 A- at 220 V rated value6 A- at 220 V rated value6 A- at 230 V rated value11 KW- at 400 V rated value11 KW- at 230 V rated value11 KW- at 400 V rated value11 KW- at 600 V rated value11 KW- at 600 V rated value13 KA- at 600 V fract value n=20 rated value13 KA- at	— at 440 V rated value					
	— at 600 V rated value	0.06 A				
	 with 2 current paths in series at DC-3 at DC-5 					
	— at 24 V rated value					
	— at 110 V rated value	15 A				
	— at 220 V rated value	3 A				
 with 3 current paths in series at DC-3 at DC-5 - at 24 V rated value - at 24 V rated value - at 220 V rated value - at 220 V rated value - at 240 V rated value - at 240 V rated value - at 240 V rated value - at 440 V rated value - at 440 V rated value - at 400 V rated value - at 400 V rated value - at 230 V rated value - at 360 V rated value - at 360 V rated value - at 860 V rated value - 1 7 kWA - up to 200 V for current peak value n=30 rated value - 1 5	— at 440 V rated value	0.27 A				
	— at 600 V rated value	0.16 A				
	 with 3 current paths in series at DC-3 at DC-5 					
	— at 24 V rated value					
	— at 110 V rated value	35 A				
	— at 220 V rated value	10 A				
operating power at AC-3 at AC -3e at 500 V rated value at WW at AC -3e at 500 V rated value at WW at AC -3e at 400 V rated value at WW at 500 V rated value at WW at 500 V rated value at WW at 600 V rated value at WW at 400 V rated value at WW at 400 V rated value at WW at 400 V rated value at WW at 600 V rated value at WW at 600 V rated value at WW at 600 V rated value at 400 V rated value at 400 V rated value at 400 V rated value at 600 V for current peak value n=20 rated value at 600 V for current peak value n=20 rated value by to 230 V for current peak value n=20 rated value by to 200 V for current peak value n=20 rated value by to 200 V for current peak value n=30 rated value by to 200 V for current peak value n=30 rated value by to 400 V for current peak value n=30 rated value by to 500 V for current peak value n=30 rated value by to 500 V for current peak value n=30 rated value by to	— at 440 V rated value	0.6 A				
• at AC-35.5 kW- at 230 V rated value11 kW- at 500 V rated value11 kW- at 690 V rated value11 kW- at 690 V rated value11 kW- at 230 V rated value11 kW- at 230 V rated value11 kW- at 230 V rated value11 kW- at 300 V rated value11 kW- at 690 V rated value24 kW- at 690 V rated value7.7 kWoperating apparent power at AC-6a8 kVA- up to 230 V for current peak value n=20 rated value13.9 kVA- up to 230 V for current peak value n=20 rated value15.4 kVAoperating apparent power at AC-6a9.3 kVA- up to 530 V for current peak value n=30 rated value15.4 kVAoperating apparent power at AC-6a9.3 kVA- up to 500 V for current peak value n=30 rated value15.5 kVAshort-time withstand current in cold operating state11 kVA- up to 600 V for current peak value n=30 rated value290 A; Use minimum cross-section acc. to AC-1 rated value- limited to 1 s switching at zero current maximum16 A; Use minimum cross-section acc. to AC-1 rated value- limited to 10 s switching at zero current maximum16 A; Use minimum cross-section acc. to AC-1 rated value- limited to 10 s switching at zero current maximum16 A; Use minimum cross	— at 600 V rated value	0.6 A				
	operating power					
at 400 V rated value11 kW at 500 V rated value11 kW at 600 V rated value11 kW at 230 V rated value5.5 kW at 400 V rated value11 kW at 600 V rated value4.4 kW at 600 V rated value7.7 kWoperating apparent power at AC-6a8 kVA up to 230 V for current peak value n=20 rated value8 kVA up to 230 V for current peak value n=20 rated value15.4 kVA operating apparent power at AC-6a5.3 kVA up to 690 V for current peak value n=30 rated value5.3 kVA up to 690 V for current peak value n=30 rated value5.3 kVA up to 690 V for current peak value n=30 rated value11.6 kVA up to 690 V for current peak value n=30 rated value12.8 kVA up to 690 V for current peak value n=30 rated value12.8 kVA up to 690 V for current peak value n=30 rated value12.8 kVA up to 690 V for current peak value n=30 rated value12.8 kVA et to 600 V for current peak value n=30 rated value12.8 kVA et to 600 V for current peak value n=30 rated value12.8 kVA et to 600 V for current peak value n=30 rated value12.8 kVA et to 600 V for current peak value n=30 rated value12.8 kVA et to 600 V for curren	• at AC-3					
at 500 V rated value11 kW at 690 V rated value11 kW• at AC-3e at 230 V rated value5.5 kW at 400 V rated value11 kW at 500 V rated value11 kW at 630 V rated value7.7 kWoperating apparent power at AC-6a8 kVA up to 530 V for current peak value n=20 rated value up to 500 V for current peak value n=20 rated value up to 500 V for current peak value n=20 rated value up to 500 V for current peak value n=20 rated value up to 530 V for current peak value n=30 rated value up to 530 V for current peak value n=30 rated value up to 530 V for current peak value n=30 rated value up to 530 V for current peak value n=30 rated value up to 530 V for current peak value n=30 rated value up to 530 V for current peak value n=30 rated value up to 530 V for current peak value n=30 rated value up to 530 V for current peak value n=30 rated value up to 530 V for current peak value n=30 rated value up to 500 V for current peak value n=30 rated value up to 40 °C imined to 1 s switching at zero current maximum imined to 1 s switching at zero current maximum imined to 50 s switching at zero current maximum limited to 50 s	— at 230 V rated value	5.5 kW				
at 690 V rated value11 kW• at AC-3e at 230 V rated value55 kW at 400 V rated value11 kW at 690 V rated value7.7 kWoperating apparent power at AC-6a8 kVA up to 230 V for current peak value n=20 rated value13.9 kVA up to 690 V for current peak value n=20 rated value15.4 kVA up to 690 V for current peak value n=30 rated value15.4 kVA up to 500 V for current peak value n=30 rated value9.3 kVA up to 500 V for current peak value n=30 rated value9.3 kVA up to 500 V for current peak value n=30 rated value9.3 kVA up to 500 V for current peak value n=30 rated value9.3 kVA up to 600 V for current peak value n=30 rated value9.3 kVA up to 500 V for current peak value n=30 rated value9.3 kVA up to 600 V for current peak value n=30 rated value9.3 kVA up to 600 V for current peak value n=30 rated value9.3 kVA up to 600 V for current peak value n=30 rated value9.3 kVA up to 600 V for current peak value n=30 rated value10.6 kVA up to 600 V for current peak value n=30 rated value10.6 kVA up to 60° C	— at 400 V rated value	11 kW				
• at AC-3e- at 230 V rated value5.5 kW- at 400 V rated value11 kW- at 600 V rated value4.4 kW- at 600 V rated value7.7 kWoperating apparent power at AC-6a8 kVA- up to 230 V for current peak value n=20 rated value13.9 kVA- up to 500 V for current peak value n=20 rated value15.4 kVA- up to 500 V for current peak value n=20 rated value15.4 kVA- up to 230 V for current peak value n=20 rated value5.3 kVA- up to 230 V for current peak value n=20 rated value15.4 kVA- up to 500 V for current peak value n=20 rated value5.3 kVA- up to 500 V for current peak value n=20 rated value5.3 kVA- up to 500 V for current peak value n=30 rated value5.3 kVA- up to 500 V for current peak value n=30 rated value5.3 kVA- up to 500 V for current peak value n=30 rated value11.6 kVA- up to 500 V for current peak value n=30 rated value15.5 kVA- up to 500 V for current peak value n=30 rated value15.5 kVA- up to 500 V for current peak value n=30 rated value15.5 kVA- up to 500 V for current peak value n=30 rated value15.5 kVA- up to 500 V for current peak value n=30 rated value15.6 kVA- up to 600 V for current peak value n=10 rated value10.6 kVA	— at 500 V rated value	11 kW				
- at 230 V rated value5.5 kW- at 400 V rated value11 kW- at 500 V rated value11 kW- at 690 V rated value11 kW- at 690 V rated value11 kWoperating power for approx. 200000 operating cycles at AC-44.4 kW• at 400 V rated value7.7 kWoperating apparent power at AC-5a8 kVA• up to 230 V for current peak value n=20 rated value8 kVA• up to 500 V for current peak value n=20 rated value13.9 kVA• up to 500 V for current peak value n=20 rated value15.4 kVAoperating apparent power at AC-6a8 kVA• up to 500 V for current peak value n=20 rated value15.4 kVAoperating apparent power at AC-6a8 kVA• up to 500 V for current peak value n=30 rated value5.3 kVA• up to 500 V for current peak value n=30 rated value9.3 kVA• up to 690 V for current peak value n=30 rated value11.6 kVA• up to 690 V for current peak value n=30 rated value15.5 kVA• up to 690 V for current peak value n=30 rated value12.5 kVA• up to 690 V for current peak value n=30 rated value10.6 kVA• up to 690 V for current meak value n=30 rated value12.5 kVA• up to 690 V for current peak value n=30 rated value12.5 kVA• up to 690 V for current peak value n=30 rated value10.6 kVA• up to 690 V for current maximum11.6 kVA• limited to 1 s switching at zero current maximum13.5 kVA• limited to 10 s switching at zero current maximum12.6 kVA• limited to 10 s switching at zero	— at 690 V rated value	11 kW				
at 400 V rated value11 kW at 500 V rated value11 kW at 690 V rated value11 kW at 690 V rated value11 kW at 690 V rated value11 kW• at 400 V rated value4.4 kW• at 690 V rated value4.4 kW• at 690 V rated value7.7 kW• operating apparent power at AC-6a8 kVA• up to 230 V for current peak value n=20 rated value8 kVA• up to 500 V for current peak value n=20 rated value8 kVA• up to 690 V for current peak value n=20 rated value17.4 kVA• up to 500 V for current peak value n=20 rated value5.3 kVA• up to 500 V for current peak value n=30 rated value9.3 kVA• up to 690 V for current peak value n=30 rated value11.6 kVA• up to 690 V for current peak value n=30 rated value11.6 kVA• up to 690 V for current peak value n=30 rated value15.5 kVA• up to 690 V for current peak value n=30 rated value15.5 kVA• up to 690 V for current peak value n=30 rated value12.6 kVA• up to 690 V for current peak value n=30 rated value12.5 kVA• up to 690 V for current peak value n=30 rated value200 A; Use minimum cross-section acc. to AC-1 rated value• limited to 1 s switching at zero current maximum12.8 k; Use minimum cross-section acc. to AC-1 rated value• limited to 10 s switching at zero current maximum12.8 k; Use minimum cross-section acc. to AC-1 rated value• limited to 10 s switching at zero current maximum12.8 k; Use minimum cross-section acc. to AC-1 rated value• limited to 10 s s	• at AC-3e					
at 500 V rated value11 kW at 690 V rated value11 kWoperating power for approx. 200000 operating cycles at AC-411 kW• at 400 V rated value4.4 kW• at 690 V rated value7.7 kWoperating apparent power at AC-6a8 kVA• up to 230 V for current peak value n=20 rated value8 kVA• up to 500 V for current peak value n=20 rated value13.9 kVA• up to 500 V for current peak value n=20 rated value15.4 kVA• up to 690 V for current peak value n=30 rated value5.3 kVA• up to 500 V for current peak value n=30 rated value5.3 kVA• up to 500 V for current peak value n=30 rated value9.3 kVA• up to 500 V for current peak value n=30 rated value11.6 kVA• up to 690 V for current peak value n=30 rated value15.5 kVA• up to 690 V for current peak value n=30 rated value12.8 kVA• up to 690 V for current peak value n=30 rated value12.8 kVA• up to 690 V for current peak value n=30 rated value12.8 kVA• up to 690 V for current peak value n=30 rated value12.8 kVA• up to 690 V for current peak value n=30 rated value200 A; Use minimum cross-section acc. to AC-1 rated value• up to 690 V for current peak value n=10 current maximum12.8 k.VA• limited to 1 s switching at zero current maximum21.8 k.VB eminimum cross-section acc. to AC-1 rated value• limited to 10 s switching at zero current maximum100 A; Use minimum cross-section acc. to AC-1 rated value• limited to 60 s switching at zero current maximum106 A; Use minimum cross-section acc. to	— at 230 V rated value	5.5 kW				
	— at 400 V rated value	11 kW				
operating power for approx. 20000 operating cycles at AC-44.4 kW• at 400 V rated value4.4 kW• at 690 V rated value7.7 kWoperating apparent power at AC-6a8 kVA• up to 230 V for current peak value n=20 rated value8 kVA• up to 500 V for current peak value n=20 rated value13.9 kVA• up to 500 V for current peak value n=20 rated value15.4 kVA• up to 690 V for current peak value n=30 rated value5.3 kVA• up to 230 V for current peak value n=30 rated value9.3 kVA• up to 500 V for current peak value n=30 rated value9.3 kVA• up to 500 V for current peak value n=30 rated value11.6 kVA• up to 600 V for current peak value n=30 rated value15.5 kVA• up to 600 V for current peak value n=30 rated value15.5 kVA• up to 600 V for current peak value n=30 rated value15.5 kVA• up to 600 V for current peak value n=30 rated value12.5 kVA• up to 600 V for current peak value n=30 rated value12.5 kVA• up to 40 °C375 A; Use minimum cross-section acc. to AC-1 rated value• limited to 1 s switching at zero current maximum375 A; Use minimum cross-section acc. to AC-1 rated value• limited to 10 s switching at zero current maximum106 A; Use minimum cross-section acc. to AC-1 rated value• limited to 60 s switching at zero current maximum106 A; Use minimum cross-section acc. to AC-1 rated value• at ACat AC-1 maximum1 000 1/h• at AC-1 maximum1 000 1/h• at AC-1 maximum1 000 1/h	— at 500 V rated value	11 kW				
at AC-4A A W• at 400 V rated value4.4 kW• at 690 V rated value7.7 kWoperating apparent power at AC-6a8 kVA• up to 230 V for current peak value n=20 rated value8 kVA• up to 500 V for current peak value n=20 rated value13.9 kVA• up to 690 V for current peak value n=20 rated value15.4 kVA• up to 500 V for current peak value n=20 rated value5.3 kVA• up to 690 V for current peak value n=30 rated value5.3 kVA• up to 500 V for current peak value n=30 rated value9.3 kVA• up to 500 V for current peak value n=30 rated value9.3 kVA• up to 500 V for current peak value n=30 rated value11.6 kVA• up to 690 V for current peak value n=30 rated value15.5 kVA• up to 690 V for current peak value n=30 rated value15.5 kVA• up to 690 V for current peak value n=30 rated value128 X/A• up to 600 V for current peak value n=30 rated value200 A; Use minimum cross-section acc. to AC-1 rated value• limited to 1 s switching at zero current maximum200 A; Use minimum cross-section acc. to AC-1 rated value• limited to 10 s switching at zero current maximum128 A; Use minimum cross-section acc. to AC-1 rated value• limited to 10 s switching at zero current maximum128 A; Use minimum cross-section acc. to AC-1 rated value• limited to 10 s switching at zero current maximum128 A; Use minimum cross-section acc. to AC-1 rated value• limited to 10 s switching at zero current maximum128 A; Use minimum cross-section acc. to AC-1 rated value• limited to 10 s switching at zero current m	— at 690 V rated value	11 kW				
• at 690 V rated value7.7 kWoperating apparent power at AC-6a8 kVA• up to 230 V for current peak value n=20 rated value8 kVA• up to 400 V for current peak value n=20 rated value13.9 kVA• up to 500 V for current peak value n=20 rated value17.4 kVA• up to 500 V for current peak value n=20 rated value15.4 kVAoperating apparent power at AC-6a5.3 kVA• up to 230 V for current peak value n=30 rated value5.3 kVA• up to 500 V for current peak value n=30 rated value9.3 kVA• up to 500 V for current peak value n=30 rated value11.6 kVA• up to 690 V for current peak value n=30 rated value15.5 kVA• up to 690 V for current peak value n=30 rated value15.5 kVA• up to 690 V for current peak value n=30 rated value11.6 kVA• up to 690 V for current peak value n=30 rated value12.5 kVA• up to 690 V for current peak value n=30 rated value200 A; Use minimum cross-section acc. to AC-1 rated value• up to 690 V for current peak value n=30 rated value200 A; Use minimum cross-section acc. to AC-1 rated value• limited to 1 s switching at zero current maximum299 A; Use minimum cross-section acc. to AC-1 rated value• limited to 10 s switching at zero current maximum128 A; Use minimum cross-section acc. to AC-1 rated value• limited to 10 s switching at zero current maximum128 A; Use minimum cross-section acc. to AC-1 rated value• limited to 10 s switching at zero current maximum128 A; Use minimum cross-section acc. to AC-1 rated value• limited to 60 s switching at zero current maximum106 A;						
operating apparent power at AC-6a8 kVA• up to 230 V for current peak value n=20 rated value8 kVA• up to 400 V for current peak value n=20 rated value13.9 kVA• up to 500 V for current peak value n=20 rated value17.4 kVA• up to 690 V for current peak value n=20 rated value15.4 kVA• up to 230 V for current peak value n=30 rated value5.3 kVA• up to 500 V for current peak value n=30 rated value9.3 kVA• up to 500 V for current peak value n=30 rated value9.3 kVA• up to 500 V for current peak value n=30 rated value11.6 kVA• up to 690 V for current peak value n=30 rated value15.5 kVA• up to 690 V for current peak value n=30 rated value15.5 kVA• up to 500 V for current peak value n=30 rated value15.5 kVA• up to 500 V for current peak value n=30 rated value15.5 kVA• up to 500 V for current peak value n=30 rated value12.6 kVA• up to 690 V for current maximum10.6 VA• limited to 1 s switching at zero current maximum375 A; Use minimum cross-section acc. to AC-1 rated value• limited to 10 s switching at zero current maximum299 A; Use minimum cross-section acc. to AC-1 rated value• limited to 10 s switching at zero current maximum106 A; Use minimum cross-section acc. to AC-1 rated value• limited to 60 s switching at zero current maximum106 A; Use minimum cross-section acc. to AC-1 rated value• limited to 60 s switching at zero current maximum106 A; Use minimum cross-section acc. to AC-1 rated value• limited to 60 s switching at zero current maximum106 A; Use minimum cross-s	• at 400 V rated value	4.4 kW				
• up to 230 V for current peak value n=20 rated value8 kVA• up to 400 V for current peak value n=20 rated value13.9 kVA• up to 500 V for current peak value n=20 rated value17.4 kVA• up to 690 V for current peak value n=20 rated value15.4 kVA• up to 230 V for current peak value n=30 rated value5.3 kVA• up to 200 V for current peak value n=30 rated value9.3 kVA• up to 500 V for current peak value n=30 rated value11.6 kVA• up to 500 V for current peak value n=30 rated value15.5 kVA• up to 500 V for current peak value n=30 rated value15.5 kVA• up to 500 V for current peak value n=30 rated value15.5 kVA• up to 690 V for current peak value n=30 rated value15.5 kVA• up to 500 V for current peak value n=30 rated value15.5 kVA• up to 400 °C375 A; Use minimum cross-section acc. to AC-1 rated value• limited to 1 s switching at zero current maximum290 A; Use minimum cross-section acc. to AC-1 rated value• limited to 10 s switching at zero current maximum128 A; Use minimum cross-section acc. to AC-1 rated value• limited to 60 S switching at zero current maximum106 A; Use minimum cross-section acc. to AC-1 rated value• limited to 61 s switching at zero current maximum106 A; Use minimum cross-section acc. to AC-1 rated value• limited to 62 s witching at zero current maximum106 A; Use minimum cross-section acc. to AC-1 rated value• limited to 63 s witching at zero current maximum106 A; Use minimum cross-section acc. to AC-1 rated value• limited to 63 s witching at zero current maximum106 A; Use mini	• at 690 V rated value	7.7 kW				
• up to 400 V for current peak value n=20 rated value13.9 kVA• up to 500 V for current peak value n=20 rated value17.4 kVA• up to 690 V for current peak value n=20 rated value15.4 kVA• up to 230 V for current peak value n=30 rated value5.3 kVA• up to 400 V for current peak value n=30 rated value9.3 kVA• up to 500 V for current peak value n=30 rated value9.3 kVA• up to 500 V for current peak value n=30 rated value11.6 kVA• up to 690 V for current peak value n=30 rated value15.5 kVA• up to 690 V for current peak value n=30 rated value15.5 kVA• up to 690 V for current peak value n=30 rated value15.5 kVA• up to 40 °C11.6 kVA• up to 40 °C200 A; Use minimum cross-section acc. to AC-1 rated value• limited to 1 s switching at zero current maximum375 A; Use minimum cross-section acc. to AC-1 rated value• limited to 10 s switching at zero current maximum299 A; Use minimum cross-section acc. to AC-1 rated value• limited to 60 s switching at zero current maximum128 A; Use minimum cross-section acc. to AC-1 rated value• limited to 60 s switching at zero current maximum106 A; Use minimum cross-section acc. to AC-1 rated value• limited to 60 s switching at zero current maximum106 A; Use minimum cross-section acc. to AC-1 rated value• limited to 60 s switching at zero current maximum106 A; Use minimum cross-section acc. to AC-1 rated value• limited to 60 s switching at zero current maximum106 A; Use minimum cross-section acc. to AC-1 rated value• at AC5 000 1/h• at AC5 000	operating apparent power at AC-6a					
up to 500 V for current peak value n=20 rated value17.4 kVAup to 690 V for current peak value n=20 rated value15.4 kVAoperating apparent power at AC-6a5.3 kVAup to 230 V for current peak value n=30 rated value9.3 kVAup to 500 V for current peak value n=30 rated value9.3 kVAup to 500 V for current peak value n=30 rated value11.6 kVAup to 690 V for current peak value n=30 rated value15.5 kVAshort-time withstand current in cold operating state up to 40 °C375 A; Use minimum cross-section acc. to AC-1 rated valuelimited to 1 s switching at zero current maximum375 A; Use minimum cross-section acc. to AC-1 rated valuelimited to 1 s switching at zero current maximum200 A; Use minimum cross-section acc. to AC-1 rated valuelimited to 3 s switching at zero current maximum128 A; Use minimum cross-section acc. to AC-1 rated valuelimited to 60 s switching at zero current maximum106 A; Use minimum cross-section acc. to AC-1 rated valuelimited to 60 s switching at zero current maximum106 A; Use minimum cross-section acc. to AC-1 rated valuee at AC5 000 1/hoperating frequency1000 1/he at AC-1 maximum1 000 1/he at AC-2 maximum750 1/h	• up to 230 V for current peak value n=20 rated value	8 kVA				
up to 500 V for current peak value n=20 rated value17.4 kVAup to 690 V for current peak value n=20 rated value15.4 kVAoperating apparent power at AC-6a5.3 kVAup to 230 V for current peak value n=30 rated value9.3 kVAup to 500 V for current peak value n=30 rated value9.3 kVAup to 500 V for current peak value n=30 rated value11.6 kVAup to 690 V for current peak value n=30 rated value15.5 kVAshort-time withstand current in cold operating state up to 40 °C375 A; Use minimum cross-section acc. to AC-1 rated valuelimited to 1 s switching at zero current maximum375 A; Use minimum cross-section acc. to AC-1 rated valuelimited to 1 s switching at zero current maximum200 A; Use minimum cross-section acc. to AC-1 rated valuelimited to 3 s switching at zero current maximum128 A; Use minimum cross-section acc. to AC-1 rated valuelimited to 60 s switching at zero current maximum106 A; Use minimum cross-section acc. to AC-1 rated valuelimited to 60 s switching at zero current maximum106 A; Use minimum cross-section acc. to AC-1 rated valuee at AC5 000 1/hoperating frequency1000 1/he at AC-1 maximum1 000 1/he at AC-2 maximum750 1/h		13.9 kVA				
• up to 690 V for current peak value n=20 rated value15.4 kVAoperating apparent power at AC-6a5.3 kVA• up to 230 V for current peak value n=30 rated value9.3 kVA• up to 400 V for current peak value n=30 rated value9.3 kVA• up to 500 V for current peak value n=30 rated value11.6 kVA• up to 690 V for current peak value n=30 rated value15.5 kVA• up to 690 V for current peak value n=30 rated value15.5 kVA• up to 690 V for current peak value n=30 rated value15.5 kVA• up to 690 V for current peak value n=30 rated value15.5 kVA• limited to 1 s switching at zero current maximum375 A; Use minimum cross-section acc. to AC-1 rated value• limited to 1 s switching at zero current maximum209 A; Use minimum cross-section acc. to AC-1 rated value• limited to 10 s switching at zero current maximum200 A; Use minimum cross-section acc. to AC-1 rated value• limited to 60 s switching at zero current maximum128 A; Use minimum cross-section acc. to AC-1 rated value• limited to 60 s switching at zero current maximum106 A; Use minimum cross-section acc. to AC-1 rated value• limited to 60 s switching at zero current maximum106 A; Use minimum cross-section acc. to AC-1 rated value• limited to 60 s switching at zero current maximum5 000 1/h• at AC-1 maximum1 000 1/h• at AC-1 maximum1 000 1/h• at AC-2 maximum1 000 1/h		17.4 kVA				
operating apparent power at AC-6a5.3 kVA• up to 230 V for current peak value n=30 rated value5.3 kVA• up to 400 V for current peak value n=30 rated value9.3 kVA• up to 500 V for current peak value n=30 rated value11.6 kVA• up to 690 V for current peak value n=30 rated value15.5 kVAshort-time withstand current in cold operating state up to 40 °C375 A; Use minimum cross-section acc. to AC-1 rated value• limited to 1 s switching at zero current maximum • limited to 10 s switching at zero current maximum • limited to 30 s switching at zero current maximum • limited to 60 s switching at zero current maximum • limi		15.4 kVA				
• up to 230 V for current peak value n=30 rated value5.3 kVA• up to 400 V for current peak value n=30 rated value9.3 kVA• up to 500 V for current peak value n=30 rated value11.6 kVA• up to 690 V for current peak value n=30 rated value15.5 kVAshort-time withstand current in cold operating state15.5 kVA• limited to 1 s switching at zero current maximum375 A; Use minimum cross-section acc. to AC-1 rated value• limited to 10 s switching at zero current maximum299 A; Use minimum cross-section acc. to AC-1 rated value• limited to 30 s switching at zero current maximum200 A; Use minimum cross-section acc. to AC-1 rated value• limited to 60 s switching at zero current maximum128 A; Use minimum cross-section acc. to AC-1 rated value• limited to 60 s switching at zero current maximum106 A; Use minimum cross-section acc. to AC-1 rated value• limited to 60 s switching at zero current maximum100 1/h• at AC5 000 1/h• at AC-1 maximum1 000 1/h• at AC-2 maximum750 1/h						
 up to 400 V for current peak value n=30 rated value up to 500 V for current peak value n=30 rated value up to 690 V for current peak value n=30 rated value the KVA short-time withstand current in cold operating state up to 40 °C limited to 1 s switching at zero current maximum limited to 5 s switching at zero current maximum limited to 10 s switching at zero current maximum limited to 30 s switching at zero current maximum limited to 30 s switching at zero current maximum limited to 60 s switching at zero current maximum limited to 60 s switching at zero current maximum limited to 60 s switching at zero current maximum limited to 60 s switching at zero current maximum limited to 60 s switching at zero current maximum limited to 60 s switching at zero current maximum limited to 60 s switching at zero current maximum limited to 60 s switching at zero current maximum limited to 60 s switching at zero current maximum limited to 60 s switching at zero current maximum limited to 60 s switching at zero current maximum limited to 60 s switching at zero current maximum limited to 60 s switching at zero current maximum limited to 60 s switching at zero current maximum limited to 60 s switching at zero current maximum limited to 60 s switching at zero current maximum limited to 60 s switching at zero current maximum limited to 60 s switching at zero current maximum limited to 60 s switching at zero current maximum limited to 60 s switching at zero current maximum limited to 60 s switching at zero current maximum limited to 60 s switching at zero current maximum limited to 60 s switching a		5.3 kVA				
 up to 500 V for current peak value n=30 rated value up to 690 V for current peak value n=30 rated value to 690 V for current peak value n=30 rated value to 690 V for current peak value n=30 rated value to 690 V for current peak value n=30 rated value to 690 V for current peak value n=30 rated value to 690 V for current peak value n=30 rated value to 690 V for current peak value n=30 rated value to 690 V for current peak value n=30 rated value to 690 V for current peak value n=30 rated value to 690 V for current peak value n=30 rated value to 690 V for current peak value n=30 rated value to 690 V for current peak value n=30 rated value to 60 °C to 40 °C<td></td><td>9.3 kVA</td>		9.3 kVA				
short-time withstand current in cold operating state up to 40 °C375 A; Use minimum cross-section acc. to AC-1 rated value• limited to 1 s switching at zero current maximum • limited to 10 s switching at zero current maximum • limited to 30 s switching at zero current maximum • limited to 30 s switching at zero current maximum • limited to 60 s switching at zero current maximum • at AC-1 maximum • at AC-1 maximum • at AC-2 maximum1 000 1/h • 1 000 1/h • 750 1/h		11.6 kVA				
short-time withstand current in cold operating state up to 40 °C375 A; Use minimum cross-section acc. to AC-1 rated value• limited to 1 s switching at zero current maximum • limited to 10 s switching at zero current maximum • limited to 30 s switching at zero current maximum • limited to 30 s switching at zero current maximum • limited to 60 s switching at zero current maximum • at AC-1 maximum • at AC-1 maximum • at AC-2 maximum1 000 1/h • 1 000 1/h • 750 1/h		15.5 kVA				
 limited to 5 s switching at zero current maximum limited to 10 s switching at zero current maximum limited to 30 s switching at zero current maximum limited to 60 s switching at zero current maximum limited to 60 s switching at zero current maximum limited to 60 s switching at zero current maximum limited to 60 s switching at zero current maximum limited to 60 s switching at zero current maximum limited to 60 s switching at zero current maximum limited to 60 s switching at zero current maximum limited to 60 s switching at zero current maximum limited to 60 s switching at zero current maximum limited to 60 s switching at zero current maximum limited to 60 s switching at zero current maximum limited to 60 s switching at zero current maximum limited to 60 s switching at zero current maximum limited to 60 s switching at zero current maximum limited to 60 s switching at zero current maximum limited to 60 s switching at zero current maximum limited to 60 s switching at zero current maximum limited to 60 s switching at zero current maximum limited to 60 s switching at zero current maximum limited to 60 s switching at zero current maximum limited to 60 s switching at zero current maximum limited to 60 s switching at zero current maximum limited to 60 s switching at zero current maximum limited to 60 s switching at zero current maximum limited to 60 s switching at zero current maximum limited to 60 s switching at zero current maximum limited to 60 s switching at zero current maximum limited to 60 s switching at zero current maximum limited to 60 s switching at zero current maximum<td>short-time withstand current in cold operating state</td><td></td>	short-time withstand current in cold operating state					
 limited to 10 s switching at zero current maximum limited to 30 s switching at zero current maximum limited to 60 s switching at zero current maximum limited to 60 s switching at zero current maximum 128 A; Use minimum cross-section acc. to AC-1 rated value 106 A; Use minimum cross-section acc. to AC-1 rated value 106 A; Use minimum cross-section acc. to AC-1 rated value 106 A; Use minimum cross-section acc. to AC-1 rated value 106 A; Use minimum cross-section acc. to AC-1 rated value 106 A; Use minimum cross-section acc. to AC-1 rated value 106 A; Use minimum cross-section acc. to AC-1 rated value 106 A; Use minimum cross-section acc. to AC-1 rated value 106 A; Use minimum cross-section acc. to AC-1 rated value 1000 1/h at AC-2 maximum 750 1/h 	 limited to 1 s switching at zero current maximum 	375 A; Use minimum cross-section acc. to AC-1 rated value				
• limited to 30 s switching at zero current maximum • limited to 60 s switching at zero current maximum128 A; Use minimum cross-section acc. to AC-1 rated value 106 A; Use minimum cross-section acc. to AC-1 rated valueno-load switching frequency • at AC5000 1/hoperating frequency • at AC-1 maximum1000 1/hot AC-2 maximum750 1/h	 limited to 5 s switching at zero current maximum 	299 A; Use minimum cross-section acc. to AC-1 rated value				
• limited to 60 s switching at zero current maximum106 A; Use minimum cross-section acc. to AC-1 rated valueno-load switching frequency5 000 1/h• at AC5 000 1/h• at AC-1 maximum1 000 1/h• at AC-2 maximum750 1/h	 limited to 10 s switching at zero current maximum 	200 A; Use minimum cross-section acc. to AC-1 rated value				
no-load switching frequency• at AC5 000 1/hoperating frequency• at AC-1 maximum1 000 1/h• at AC-2 maximum750 1/h	 limited to 30 s switching at zero current maximum 	128 A; Use minimum cross-section acc. to AC-1 rated value				
• at AC5 000 1/hoperating frequency1 000 1/h• at AC-1 maximum1 000 1/h• at AC-2 maximum750 1/h	 limited to 60 s switching at zero current maximum 	106 A; Use minimum cross-section acc. to AC-1 rated value				
operating frequency• at AC-1 maximum1 000 1/h• at AC-2 maximum750 1/h	no-load switching frequency					
• at AC-1 maximum 1 000 1/h • at AC-2 maximum 750 1/h	• at AC	5 000 1/h				
• at AC-2 maximum 750 1/h	operating frequency					
	• at AC-1 maximum	1 000 1/h				
• at AC-3 maximum 750 1/h	• at AC-2 maximum	750 1/h				
	 at AC-3 maximum 	750 1/h				

a at AC 3a maximum	750 1/b
• at AC-3e maximum	750 1/h
at AC-4 maximum	250 1/h
Control circuit/ Control	
type of voltage of the control supply voltage	AC
control supply voltage at AC	100.11
• at 50 Hz rated value	400 V
at 60 Hz rated value	440 V
operating range factor control supply voltage rated value of magnet coil at AC	
• at 50 Hz	0.8 1.1
• at 60 Hz	0.85 1.1
apparent pick-up power of magnet coil at AC	0.00 1.1
• at 50 Hz	81 VA
• at 60 Hz	79 VA
inductive power factor with closing power of the coil	
• at 50 Hz	0.72
• at 60 Hz	0.74
apparent holding power of magnet coil at AC	
apparent notating power of magnet con at AC o at 50 Hz	10.5 VA
• at 60 Hz	8.5 VA
inductive power factor with the holding power of the	
coil	
• at 50 Hz	0.25
• at 60 Hz	0.28
closing delay	
• at AC	8 40 ms
opening delay	
• at AC	4 16 ms
arcing time	10 10 ms
control version of the switch operating mechanism	Standard A1 - A2
Auxiliary circuit	
number of NC contacts for auxiliary contacts	1
instantaneous contact	
number of NO contacts for auxiliary contacts instantaneous contact	1
operational current at AC-12 maximum	10 A
operational current at AC-15	
at 230 V rated value	10 A
at 400 V rated value	3 A
at 500 V rated value	
	2A
• at 690 V rated value	2 A 1 A
at 690 V rated value operational current at DC-12	2A 1A
at 690 V rated value operational current at DC-12 at 24 V rated value	1 A
operational current at DC-12	
operational current at DC-12 • at 24 V rated value	1 A 10 A
 operational current at DC-12 at 24 V rated value at 48 V rated value 	1 A 10 A 6 A
 operational current at DC-12 at 24 V rated value at 48 V rated value at 60 V rated value 	1 A 10 A 6 A 6 A
 operational current at DC-12 at 24 V rated value at 48 V rated value at 60 V rated value at 110 V rated value 	1 A 10 A 6 A 6 A 3 A
 operational current at DC-12 at 24 V rated value at 48 V rated value at 60 V rated value at 110 V rated value at 125 V rated value 	1 A 10 A 6 A 6 A 3 A 2 A
 operational current at DC-12 at 24 V rated value at 48 V rated value at 60 V rated value at 110 V rated value at 125 V rated value at 220 V rated value 	1 A 10 A 6 A 6 A 3 A 2 A 1 A
 operational current at DC-12 at 24 V rated value at 48 V rated value at 60 V rated value at 110 V rated value at 125 V rated value at 220 V rated value at 600 V rated value 	1 A 10 A 6 A 6 A 3 A 2 A 1 A
 operational current at DC-12 at 24 V rated value at 48 V rated value at 60 V rated value at 110 V rated value at 125 V rated value at 220 V rated value at 600 V rated value at 600 V rated value 	1 A 10 A 6 A 6 A 3 A 2 A 1 A 0.15 A
operational current at DC-12 • at 24 V rated value • at 48 V rated value • at 60 V rated value • at 110 V rated value • at 125 V rated value • at 220 V rated value • at 600 V rated value • at 600 V rated value • at 24 V rated value	1 A 10 A 6 A 6 A 3 A 2 A 1 A 0.15 A 10 A
operational current at DC-12 • at 24 V rated value • at 48 V rated value • at 60 V rated value • at 110 V rated value • at 125 V rated value • at 220 V rated value • at 600 V rated value • at 600 V rated value • at 48 V rated value • at 48 V rated value	1 A 10 A 6 A 6 A 3 A 2 A 1 A 0.15 A 10 A 2 A
 operational current at DC-12 at 24 V rated value at 48 V rated value at 60 V rated value at 110 V rated value at 125 V rated value at 220 V rated value at 600 V rated value operational current at DC-13 at 24 V rated value at 48 V rated value at 48 V rated value at 600 V rated value 	1 A 10 A 6 A 6 A 3 A 2 A 1 A 0.15 A 10 A 2 A 2 A
 operational current at DC-12 at 24 V rated value at 48 V rated value at 60 V rated value at 110 V rated value at 125 V rated value at 220 V rated value at 600 V rated value operational current at DC-13 at 24 V rated value at 48 V rated value at 60 V rated value at 60 V rated value at 60 V rated value 	1 A 10 A 6 A 6 A 3 A 2 A 1 A 0.15 A 10 A 2 A 1 A
 operational current at DC-12 at 24 V rated value at 48 V rated value at 60 V rated value at 110 V rated value at 125 V rated value at 220 V rated value at 600 V rated value operational current at DC-13 at 24 V rated value at 48 V rated value at 60 V rated value at 60 V rated value at 110 V rated value 	1 A 10 A 6 A 6 A 3 A 2 A 1 A 0.15 A 10 A 2 A 1 A 0.9 A
 operational current at DC-12 at 24 V rated value at 48 V rated value at 60 V rated value at 110 V rated value at 125 V rated value at 220 V rated value at 600 V rated value operational current at DC-13 at 24 V rated value at 48 V rated value at 60 V rated value at 110 V rated value at 25 V rated value 	1 A 10 A 6 A 6 A 3 A 2 A 1 A 0.15 A 10 A 2 A 1 A 0.15 A 10 A 2 A 1 A 0.3 A
 operational current at DC-12 at 24 V rated value at 48 V rated value at 60 V rated value at 110 V rated value at 125 V rated value at 220 V rated value at 600 V rated value operational current at DC-13 at 24 V rated value at 48 V rated value at 48 V rated value at 110 V rated value at 20 V rated value at 22 V rated value 	1 A 10 A 6 A 6 A 3 A 2 A 1 A 0.15 A 10 A 2 A 1 A 0.15 A 10 A 2 A 1 A 0.15 A
operational current at DC-12 • at 24 V rated value • at 48 V rated value • at 60 V rated value • at 110 V rated value • at 125 V rated value • at 220 V rated value • at 600 V rated value • at 24 V rated value • at 220 V rated value • at 600 V rated value • at 24 V rated value • at 24 V rated value • at 48 V rated value • at 48 V rated value • at 40 V rated value • at 110 V rated value • at 125 V rated value • at 125 V rated value • at 220 V rated value • at 600 V rated value	1 A 10 A 6 A 6 A 3 A 2 A 1 A 0.15 A 10 A 2 A 1 A 0.15 A 10 A 2 A 1 A 0.15 A
operational current at DC-12 • at 24 V rated value • at 48 V rated value • at 60 V rated value • at 110 V rated value • at 125 V rated value • at 220 V rated value • at 600 V rated value • at 24 V rated value • at 25 V rated value • at 60 V rated value • at 110 V rated value • at 125 V rated value • at 125 V rated value • at 220 V rated value • at 220 V rated value • at 600 V rated value<	1 A 10 A 6 A 6 A 3 A 2 A 1 A 0.15 A 10 A 2 A 1 A 0.15 A 10 A 2 A 1 A 0.15 A

• at 600 V rated value	22 A			
yielded mechanical performance [hp]				
for single-phase AC motor				
— at 110/120 V rated value	2 hp			
— at 230 V rated value	3 hp			
 for 3-phase AC motor 				
— at 200/208 V rated value	5 hp			
— at 220/230 V rated value	7.5 hp			
— at 460/480 V rated value	15 hp			
— at 575/600 V rated value	20 hp			
contact rating of auxiliary contacts according to UL	A600 / P600			
Short-circuit protection				
design of the fuse link				
 for short-circuit protection of the main circuit 				
— with type of coordination 1 required	gG: 100 A (690 V, 100 kA), aM: 50 A (690 V, 100 kA), BS88: 100 A (415 V, 80 kA)			
— with type of assignment 2 required	gG: 35A (690V, 100kA), aM: 20A (690V, 100kA), BS88: 35A (415V, 80kA)			
 for short-circuit protection of the auxiliary switch required 	gG: 10 A (500 V, 1 kA)			
Installation/ mounting/ dimensions				
mounting position	+/-180° rotation possible on vertical mounting surface; can be tilted forward and backward by +/- 22.5° on vertical mounting surface			
fastening method	screw and snap-on mounting onto 35 mm standard mounting rail according to DIN EN 60715			
 side-by-side mounting 	Yes			
height	85 mm			
width	45 mm			
depth	97 mm			
required spacing				
 with side-by-side mounting 				
— forwards	10 mm			
— upwards	10 mm			
— downwards	10 mm			
— at the side	0 mm			
 for grounded parts 				
— forwards	10 mm			
— upwards	10 mm			
— at the side	6 mm			
— downwards	10 mm			
for live parts				
— forwards	10 mm			
— upwards	10 mm			
— downwards	10 mm			
- at the side	6 mm			
Connections/ Terminals				
type of electrical connection				
• for main current circuit	Ring cable lug connection			
 for auxiliary and control circuit 	ring terminal lug connection			
at contactor for auxiliary contacts	Ring cable lug connection			
of magnet coil	Ring cable lug connection			
Safety related data				
product function				
mirror contact according to IEC 60947-4-1	Yes			
B10 value with high demand rate according to SN 31920	450 000			
proportion of dangerous failures				
with low demand rate according to SN 31920	40 %			
with high demand rate according to SN 31920	73 %			
failure rate [FIT] with low demand rate according to SN 31920	100 FIT			
T1 value for proof test interval or service life according to	20 у			

IEC 61508						
protection class IP o 60529	on the front according	to IEC	IP00			
suitability for use						
 safety-related s 	-		Yes			
Certificates/ approval		_	_			
General Product Ap	oproval					
(Sfr	<u>Confirmation</u>	CCC			<u>KC</u>	EHC
EMC	Functional Safety/Safety of Machinery	Declaration o	of Conform	lity	Test Certificates	
RCM	<u>Type Examination</u> <u>Certificate</u>	CE EG-Konf.		UK CA	<u>Special Test Certific-</u> <u>ate</u>	<u>Type Test Certific-</u> ates/Test Report
Marine / Shipping						
ABS	BUREAU VERITAS			Lloyds Register uis	PRS	RINA
Marine / Shipping	other					
RMRS	<u>Confirmation</u>	DE				

Further information

Information- and Downloadcenter (Catalogs, Brochures,...)

https://www.siemens.com/ic10

Industry Mall (Online ordering system)

https://mall.industry.siemens.com/mall/en/en/Catalog/product?mlfb=3RT2026-4AR60

Cax online generator

http://support.automation.siemens.com/WW/CAXorder/default.aspx?lang=en&mlfb=3RT2026-4AR60

Service&Support (Manuals, Certificates, Characteristics, FAQs,...)

https://support.industry.siemens.com/cs/ww/en/ps/3RT2026-4AR60

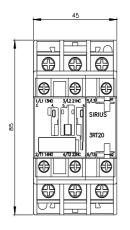
Image database (product images, 2D dimension drawings, 3D models, device circuit diagrams, EPLAN macros, ...)

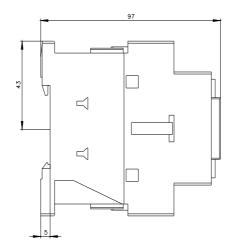
http://www.automation.siemens.com/bilddb/cax_de.aspx?mlfb=3RT2026-4AR60&lang=en

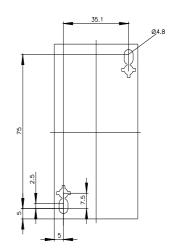
Characteristic: Tripping characteristics, I²t, Let-through current

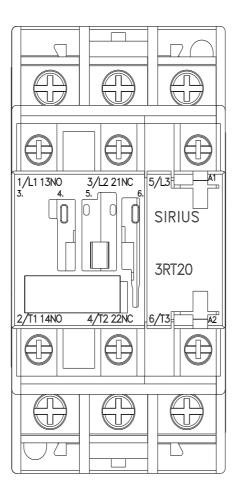
https://support.industry.siemens.com/cs/ww/en/ps/3RT2026-4AR60/char

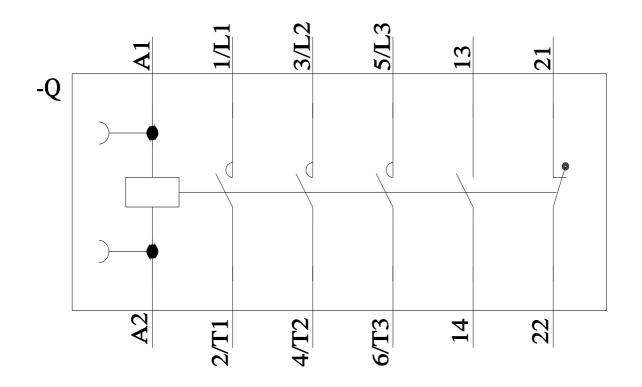
Further characteristics (e.g. electrical endurance, switching frequency) http://www.automation.siemens.com/bilddb/index.aspx?view=Search&mlfb=3RT2026-4AR60&objecttype=14&gridview=view1











last modified:

6/2/2022 🖸